

LJMU Research Online

Holoien, TW-S, Brown, JS, Stanek, KZ, Kochanek, CS, Shappee, BJ, Prieto, JL, Dong, S, Brimacombe, J, Bishop, DW, Basu, U, Beacom, JF, Bersier, D, Chen, P, Danilet, AB, Falco, E, Godoy-Rivera, D, Goss, N, Pojmanski, G, Simonian, GV, Skowron, DM, Thompson, TA, Woźniak, PR, Avíla, CG, Bock, G, Carballo, J-LG, Conseil, E, Contreras, C, Cruz, I, andújar, JMF, Guo, Z, Hsiao, EY, Kiyota, S, Koff, RA, Krannich, G, Madore, BF, Marples, P, Masi, G, Morrell, N, Monard, LAG, Munoz-Mateos, JC, Nicholls, B, Nicolas, J, Wagner, RM and Wiethoff, WS

The ASAS-SN Bright Supernova Catalog - II. 2015

http://researchonline.ljmu.ac.uk/id/eprint/4634/

Article

Citation (please note it is advisable to refer to the publisher's version if you intend to cite from this work)

Holoien, TW-S, Brown, JS, Stanek, KZ, Kochanek, CS, Shappee, BJ, Prieto, JL, Dong, S, Brimacombe, J, Bishop, DW, Basu, U, Beacom, JF, Bersier, D, Chen, P, Danilet, AB, Falco, E, Godoy-Rivera, D, Goss, N, Pojmanski, G, Simonian. GV. Skowron. DM. Thompson. TA. Woźniak. PR. Avíla. CG. Bock.

LJMU has developed LJMU Research Online for users to access the research output of the University more effectively. Copyright © and Moral Rights for the papers on this site are retained by the individual authors and/or other copyright owners. Users may download and/or print one copy of any article(s) in LJMU Research Online to facilitate their private study or for non-commercial research. You may not engage in further distribution of the material or use it for any profit-making activities or any commercial gain.

The version presented here may differ from the published version or from the version of the record. Please see the repository URL above for details on accessing the published version and note that access may require a subscription.

For more information please contact $\underline{researchonline@ljmu.ac.uk}$ http://researchonline.ljmu.ac.uk/

The ASAS-SN Bright Supernova Catalog – II. 2015

- T. W.-S. Holoien 1,2,3* , J. S. Brown¹, K. Z. Stanek 1,2 , C. S. Kochanek 1,2 ,
- B. J. Shappee^{4,5}, J. L. Prieto^{6,7}, Subo Dong⁸, J. Brimacombe⁹, D. W. Bishop¹⁰,
- U. Basu^{1,11}, J. F. Beacom^{1,2,12}, D. Bersier¹³, Ping Chen⁸, A. B. Danilet¹²,
- E. Falco¹⁴, D. Godoy-Rivera¹, N. Goss¹, G. Pojmanski¹⁵, G. V. Simonian¹,
- D. M. Skowron¹⁵, Todd A. Thompson^{1,2}, P. R. Woźniak¹⁶, C. G. Ávila¹⁷,
- G. Bock¹⁸, J.-L. G. Carballo¹⁹, E. Conseil²⁰, C. Contreras¹⁷, I. Cruz²¹, J. M. F. Andújar²², Zhen Guo^{8,23}, E. Y. Hsiao²⁴, S. Kiyota²⁵, R. A. Koff²⁶,
- G. Krannich²⁷, B. F. Madore⁴, P. Marples²⁸, G. Masi²⁹, N. Morrell¹⁷
- L. A. G. Monard³⁰, J. C. Munoz-Mateos³¹, B. Nicholls³², J. Nicolas³³.
- R. M. Wagner^{1,34}, and W. S. Wiethoff³⁵
 - Department of Astronomy, The Ohio State University, 140 West 18th Avenue, Columbus, OH 43210, USA
 - ² Center for Cosmology and AstroParticle Physics (CCAPP), The Ohio State University, 191 W. Woodruff Ave., Columbus, OH 43210, USA
 - $US\ Department\ of\ Energy\ Computational\ Science\ Graduate\ Fellow$
 - Carnegie Observatories, 813 Santa Barbara Street, Pasadena, CA 91101, USA
 - Hubble and Carnegie-Princeton Fellow
 - Núcleo de Astronomía de la Facultad de Ingeniería, Universidad Diego Portales, Av. Ejército 441, Santiago, Chile
 - Millennium Institute of Astrophysics, Santiago, Chile
 - Kavli Institute for Astronomy and Astrophysics, Peking University, Yi He Yuan Road 5, Hai Dian District, Beijing 100871, China
 - ⁹ Coral Towers Observatory, Cairns, Queensland 4870, Australia
 - ¹⁰ Rochester Academy of Science, 1194 West Avenue, Hilton, NY, 14468, USA
 - Grove City High School, 4665 Hoover Road, Grove City, OH 43123, USA
 - Department of Physics, The Ohio State University, 191 W. Woodruff Ave., Columbus, OH 43210, USA
 - Astrophysics Research Institute, Liverpool John Moores University, 146 Brownlow Hill, Liverpool L3 5RF, UK
 - Harvard-Smithsonian Center for Astrophysics, 60 Garden St., Cambridge, MA 02138, USA
 - Warsaw University Astronomical Observatory, Al. Ujazdowskie 4, 00-478 Warsaw, Poland
 - Los Alamos National Laboratory, Mail Stop B244, Los Alamos, NM 87545, USA
 - Las Campanas Observatory, Carnegie Observatories, Casilla 601, La Serena, Chile
 - Runaway Bay Observatory, 1 Lee Road, Runaway Bay, Queensland 4216, Australia
 - Observatorio Cerro del Viento, MPC 184, Pl. Fernandez Pirfano 3-5A, 06010 Badajoz, Spain
 - Association Française des Observateurs d'Etoiles Variables (AFOEV), Observatoire de Strasbourg, 11 Rue de l'Universite,
 - Cruz Observatory, 1971 Haverton Drive, Reynoldsburg, OH, 43068, USA
 - Observatory Inmaculada del Molino, Hernando de Esturmio 46, Osuna, 41640 Sevilla, Spain
 - Department of Astronomy, Peking University, Yi He Yuan Road 5, Hai Dian District, Beijing 100871, China
 - Department of Physics, Florida State University, 77 Chieftain Way, Tallahassee, FL, 32306, USA
- Variable Star Observers League in Japan, 7-1 Kitahatsutomi, Kamagaya, Chiba 273-0126, Japan
- Antelope Hills Observatory, 980 Antelope Drive West, Bennett, CO, 80102, USA
- Roof Observatory Kaufering, Lessingstr. 16, D-86916 Kaufering, Germany
- Leyburn & Loganholme Observatories, 45 Kiewa Drive, Loganholme, Queensland 4129, Australia
- Virtual Telescope Project, Via Madonna de Loco, 47-03023 Ceccano (FR), Italy
- ³⁰ Kleinkaroo Observatory, Calitzdorp, St. Helena 1B, P.O. Box 281, 6660 Calitzdorp, Western Cape, South Africa
- European Southern Observatory, Casilla 19001, Santiago, Chile
- 32 Mount Vernon Observatory, 6 Mount Vernon Place, Nelson, New Zealand
- Groupe SNAude France, 364 Chemin de Notre Dame, 06220 Vallauris, France
- ³⁴ LBT Observatory, University of Arizona, Tucson, AZ 85721-0065 USA
- 35 Department of Earth and Environmental Sciences, University of Minnesota, 230 Heller Hall, 1114 Kirby Drive, Duluth, MN. 55812, USA

ABSTRACT

This manuscript presents information for all supernovae discovered by the All-Sky Automated Survey for SuperNovae (ASAS-SN) during 2015, its second full year of operations. The same information is presented for bright ($m_V \leq 17$), spectroscopically confirmed supernovae discovered by other sources in 2015. As with the first ASAS-SN bright supernova catalog, we also present redshifts and near-UV through IR magnitudes for all supernova host galaxies in both samples. Combined with our previous catalog, this work comprises a complete catalog of 455 supernovae from multiple professional and amateur sources, allowing for population studies that were previously impossible. This is the second of a series of yearly papers on bright supernovae and their hosts from the ASAS-SN team.

Key words: supernovae, general — catalogues — surveys

1 INTRODUCTION

In recent decades, systematic searches for supernovae have progressed into the era of large projects that survey some or all of the sky for supernovae and other transient phenomena using varying degrees of automation. These projects include the Lick Observatory Supernova Search (LOSS; Li et al. 2000), the Panoramic Survey Telescope & Rapid Response System (Pan-STARRRS; Kaiser et al. 2002), the Texas Supernova Search (Quimby 2006), the Sloan Digital Sky Survey (SDSS) Supernova Survey (Frieman et al. 2008), the Catalina Real-Time Transient Survey (CRTS; Drake et al. 2009), the CHilean Automatic Supernova sEarch (CHASE; Pignata et al. 2009), the Palomar Transient Factory (PTF; Law et al. 2009), the Gaia transient survey (Hodgkin et al. 2013), the La Silla-QUEST (LSQ) Low Redshift Supernova Survey (Baltay et al. 2013), the Mobile Astronomical System of TElescope Robots (MASTER; Gorbovskoy et al. 2013) survey, the Optical Gravitational Lensing Experiment-IV (OGLE-IV; Wyrzykowski et al. 2014), and, recently, the Asteroid Terrestrial-impact Last Alert System (ATLAS; Tonry 2011), among numerous others.

Prior to 2013, however, there was no rapid-cadence optical survey that surveyed the entire visible night sky to find the bright, nearby supernovae that can be studied most comprehensively, and thus have the largest impact on our understanding of supernova physics. This changed with the creation of the All-Sky Automated Survey for SuperNovae (ASAS-SN¹; Shappee et al. 2014), a long-term project designed to find bright transients, such as nearby supernovae (e.g., Dong et al. 2016; Holoien et al. 2016c; Shappee et al. 2016), tidal disruption events (Holoien et al. 2014a; Brown et al. 2016b,a; Holoien et al. 2016a,d), flares in active galactic nuclei (Shappee et al. 2014), stellar outbursts (Holoien et al. 2014b; Schmidt et al. 2014; Herczeg et al. 2016; Schmidt et al. 2016), and cataclysmic variable stars (Kato et al. 2014a,b, 2015, 2016).

ASAS-SN accomplishes this using 8 telescopes with 14-cm aperture lenses and standard V-band filters which have a 4.5×4.5 degree field-of-view and a limiting magnitude of $m_V \sim 17$ (see Shappee et al. (2014) for further technical details). The ASAS-SN telescopes are divided into two units, each consisting of four telescopes on a common mount

hosted by the Las Cumbres Observatory Global Telescope Network (LCOGT; Brown et al. 2013). Our northern unit, Brutus, is hosted at the LCOGT site on Mount Haleakala in Hawaii, while our southern unit, Cassius, is hosted at the LCOGT site at Cerro Tololo, Chile. These two units give us roughly 20000 square degrees of coverage per clear night, and we cover the entire observable sky (~ 30000 square degrees on a given night) with a 2-3 day cadence. All data are processed and automatically searched in real-time, which allows for rapid discovery and response, and discoveries are announced publicly, sometimes within a few hours of data collection. For a more detailed history of the ASAS-SN project, see the introduction of Holoien et al. (2016b).

Though some professional surveys have more numerous discoveries, all transients discovered by ASAS-SN are bright and relatively nearby, which allows them to be observed over wide wavelength ranges and long time baselines using fairly modest resources. Spectra of ASAS-SN discoveries are often easily obtainable with a 1-m telescope, and all ASAS-SN supernovae have been spectroscopically confirmed and classified. ASAS-SN also uses an untargeted survey approach, which allows us to provide a less biased tool than other surveys for studying the populations of nearby supernovae and their host galaxies.

This manuscript is the second of a series of yearly catalogs provided by the ASAS-SN team and presents the collected information on supernovae discovered by ASAS-SN in 2015 and their host galaxies. As was done in our 2013 and 2014 catalog (Holoien et al. 2016b), we provide the same information for bright supernovae, defined as those with $m_{peak} \leq 17$, discovered by other professional surveys and amateur astronomers in 2015 in order to construct a full sample of bright supernovae discovered in 2015. The analyses and information presented here supersedes our discovery and classification Astronomer's Telegrams (ATels), all of which are cited in this manuscript, and the information publicly available on the ASAS-SN web pages. We also examine simple statistical properties of the combined supernovae sample from this manuscript and from Holoien et al. (2016b). Throughout our analyses, we assume a standard Λ CDM cosmology with $H_0 = 69.3 \text{ km s}^{-1} \text{ Mpc}^{-1}$, $\Omega_M=0.29,\,{\rm and}\,\,\Omega_\Lambda=0.71$ for converting host redshifts into

In §2 we detail the sources of the information presented in this manuscript. In §3, we give statistics on the supernovae and hosts in the full, cumulative sample, provide analyses of

^{*} tholoien@astronomy.ohio-state.edu

http://www.astronomy.ohio-state.edu/~assassin/

the data, and discuss the overall trends seen in the sample. Finally, in §4, we conclude with remarks about the overall findings and look at how future ASAS-SN catalogs will be an integral tool in nearby supernova rate calculations that will be done by the ASAS-SN team.

2 DATA SAMPLES

Here we describe the sources of the data collected for our supernova and host galaxy samples, which are presented in Tables 1, 2, 3, and 4.

2.1 The ASAS-SN Supernova Sample

The ASAS-SN supernova sample is listed in Table 1 and includes all supernovae discovered by ASAS-SN between 2015 January 1 and 2015 December 31. As in Holoien et al. (2016b), we collected the names, discovery dates, host names, and host offsets for ASAS-SN discoveries from our discovery Astronomer's Telegrams (ATels), which are cited in Table 1. IAU names are also listed for those supernovae that had one assigned. As we note in our ATels, we view the ASAS-SN names as having priority due to the failure of the IAU system to provide proper credit to the discovery team. We use the IAU system only to avoid temporal reporting conflicts, and encourage others to refer to our discoveries by their ASAS-SN designations.

Redshifts have been spectroscopically measured from classification spectra in all cases. For cases where a redshift had been previously measured for a supernova host galaxy and is consistent with the transient redshift, we list the redshift of the host obtained from the NASA/IPAC Extragalactic Database (NED)². For cases where the measurements are not consistent or where a host redshift was not available, we typically report the redshifts given in the classification telegrams.

Supernova classifications are taken from classification telegrams, which we have also cited in Table 1. For those supernovae that had best-fit ages reported in their classifications, we also give the approximate ages at discovery, measured in days relative to peak. Supernovae were typically classified using either the Supernova Identification code (SNID; Blondin & Tonry 2007) or the Generic Classification Tool (GELATO³; Harutyunyan et al. 2008), both of which compare the observed input spectra to template spectra in order to estimate the best supernova type and age match.

Two supernovae, ASASSN-15da and ASASSN-15hx, never had a redshift announced publicly, and we report redshift measurements here. Using the classification spectrum taken with the Ohio State Multi-Object Spectrograph (OSMOS; Martini et al. 2011) mounted on the MDM Observatory Hiltner 2.4-m telescope we measured a redshift of 0.048 ± 0.003 for ASASSN-15da using SNID. We measured a redshift of 0.0081 for ASASSN-15hx using the host-galaxy H α line detected in a nebular spectrum obtained on 2016 March 11 with the Inamori Magellan Areal Camera and Spectrograph (IMACS; Dressler et al. 2011) mounted on the

Magellan-Baade 6.5-m telescope at Las Campanas Observatory.

Based on checking archival classification and late-time spectra of the 2015 ASAS-SN supernova discoveries, we also update a number of redshifts and classifications from the values reported in the discovery and classification telegrams. ASASSN-15al, ASASSN-15az, ASASSN-15bm, ASASSN-15bo, ASASSN-15jm, ASASSN-15lo, ASASSN-15mg, ASASSN-15mx, ASASSN-15nx, ASASSN-15ou, ASASSN-15rg, ASASSN-15sh, ASASSN-15um, ASASSN-15uo, ASASSN-15up, and ASASSN-15ug have updated redshifts that have been remeasured from supernova or host spectra obtained with OSMOS on the MDM 2.4-mtelescope, IMACS on the Magellan-Baade 6.5-m telescope, the FAst Spectrograph for the Tillinghast Telescope (FAST; Fabricant et al. 1998), and the Wide Field Reimaging CCD Camera (WFCCD) mounted on the 2.5-m du Pont telescope at Las Campanas Observatory. Based on a re-examination of the classification spectra, we have updated the classifications of ASASSN-15fa, ASASSN-15fr, ASASSN-15fs, ASASSN-15ga, ASASSN-15hy, ASASSN-15jm, ASASSN-ASASSN-15kj, ASASSN-15mi, ASASSN-15og, ASASSN-15ou, ASASSN-15tg, ASASSN-15um, ASASSN-15uo, ASASSN-15us, and ASASSN-15ut. We also report an updated redshift for ASASSN-15ed from Pastorello et al. (2015a) and an updated redshift and classification of ASASSN-15no from Benetti et al. (in preparation). These redshifts and classifications are reported in Table 1.

For all ASAS-SN supernovae we solved the astrometry in follow-up images using astrometry.net (Barron et al. 2008) and measured a centroid position for the supernova using IRAF, which typically yielded errors of <1''.0 in position. This is significantly more accurate than measuring the coordinates directly from ASAS-SN images, which have a $7\rlap.{''}0$ pixel scale. Follow-up images used to measure astrometry were obtained using the LCOGT 1-m telescopes at McDonald Observatory, Cerro Tololo Inter-American Observatory, Siding Springs Observatory, and the South African Astronomical Observatory (Brown et al. 2013); OSMOS mounted on the MDM Hiltner 2.4-m telescope; the Las Campanas Observatory Swope 1-m telescope; IMACS mounted on the Magellan-Baade 6.5-m telescope; or from amateur collaborators working with the ASAS-SN team. In most cases, we reported coordinates measured from follow-up images in our discovery telegrams, but we report new, more accurate coordinates in Table 1 for supernovae that were announced with coordinates measured from ASAS-SN data.

We have re-measured V-band, host-subtracted discovery and peak magnitudes from ASAS-SN data for all ASAS-SN supernova discoveries, and report these magnitudes in Table 1. In some cases, re-reductions of the ASAS-SN data have resulted in differences between the magnitudes given in Table 1 and those in the original discovery ATels. Here, the "discovery magnitude" is defined as the magnitude on the announced discovery date. We also performed a parabolic fit to the measured magnitudes for cases with enough detections, and we use the brighter value between the peak of the fit and the brightest measured magnitude as the "peak magnitude" reported in Table 1. For cases with too few detections for a parabolic fit, we use the brightest measured magnitude as the peak magnitude.

One supernova, ASASSN-15kn, was announced by

https://ned.ipac.caltech.edu/

³ gelato.tng.iac.es

ASAS-SN in an ATel and was later announced by the Italian Supernovae Search Project⁴ in a the Central Bureau for Astronomical Telegram (CBAT) with the name PSNJ12415045-0710122. The ISSP discovery image was obtained prior to the ASAS-SN discovery image, but since we announced it first, we list it as an ASAS-SN discovery with its ASAS-SN name in Table 1.

All supernovae discovered by ASAS-SN in 2015 are included in this catalog, including those that were fainter than $m_V=17$, but in the comparison analyses presented in $\S 3$ we exclude those supernovae with $m_{V,peak}>17$ so that our sample matches the non-ASAS-SN sample.

2.2 The Non-ASAS-SN Supernova Sample

Table 2 gives information for the sample of bright supernovae that were not discovered by ASAS-SN. This sample includes all spectroscopically confirmed supernovae with peak magnitudes $m_{peak} \leq 17$ discovered between 2015 January 1 and 2015 December 31.

Data for these non-ASAS-SN discoveries were compiled from the "latest supernovae" website⁵ maintained by D. W. Bishop (Gal-Yam et al. 2013). This page provides a repository of discoveries reported from different channels and attempts to link objects reported by different sources at different times, and thus provides the best available source in 2015 for collecting information on supernovae discovered by different sources. The names, IAU names, discovery dates, coordinates, host names, host offsets, peak magnitudes, types, and discovery sources that are listed in Table 2 were taken from this page when possible. Redshifts for host galaxies were retrieved from NED when available, and were taken from the latest supernovae website when previous host measurements were not available. For cases where the website did not list a host name or host offset for the supernova, this information was taken from NED. We define the offset in these cases as the difference between the reported supernova coordinates and the galaxy coordinates in NED. For all supernovae in both samples, we give the primary name of the host galaxy from NED, which sometimes differs from the name listed on the ASAS-SN supernova page or the latest supernovae website.

We list the name of the discovery group for all supernovae discovered by other professional surveys. For supernovae discovered by non-professional astronomers, we list a discovery source of "Amateurs" in order to distinguish these supernovae from those discovered by ASAS-SN and other professional surveys. As was the case in 2014, amateurs accounted for the largest number of bright supernova discoveries after ASAS-SN in 2015.

Lastly, we note in Table 2 whether these supernovae were independently recovered while scanning ASAS-SN data so that we can quantify the impact ASAS-SN would have on the discovery of bright supernovae without the presence of other supernova searches. In §3.2, we examine the cases of the two very bright ($m_{peak} < 15$) supernovae from 2015 that were not recovered by ASAS-SN in order to determine why

ASAS-SN missed these supernovae despite its large coverage area and high cadence.

2.3 The Host Galaxy Samples

We have collected Galactic extinction values and magnitudes in various photometric filters spanning from the nearultraviolet (NUV) to the infrared (IR) for all host galaxies of the supernovae in both the ASAS-SN and the non-ASAS-SN samples. These data are presented in Tables 3 and 4 for ASAS-SN hosts and non-ASAS-SN hosts, respectively. The Galactic A_V is taken from Schlafly & Finkbeiner (2011) and was gathered from NED for the supernova position. We obtained NUV magnitudes from the Galaxy Evolution Explorer (GALEX) All Sky Imaging Survey (AIS), optical ugriz magnitudes from the Sloan Digital Sky Survey Data Release 12 (SDSS DR12; Alam et al. 2015), IR JHK_S magnitudes from the Two-Micron All Sky Survey (2MASS; Skrutskie et al. 2006), and W1 and W2 magnitudes from the Wide-field Infrared Survey Explorer (WISE; Wright et al. 2010) AllWISE source catalog. For cases where the host is not detected in 2MASS data, we adopt an upper limit which corresponds to the faintest detected host magnitude in our sample $(m_J > 16.5, m_H > 15.7)$ for the J- and H-bands.

For the K_S -band, we estimate a host magnitude for those hosts that are not detected in 2MASS but are detected in the WISE W1-band by adding the mean K_s-W1 offset from the sample to the WISE W1 data. We calculated this offset by averaging the offsets for all hosts that were detected in both the K_S - and W1-bands from both supernova samples, and it is equal to -0.64 magnitudes with a scatter of 0.05 magnitudes and a standard error of 0.002 magnitudes. This agrees well with the offset calculated with the 2014 sample in Holoien et al. (2016b). For hosts that are not detected in either 2MASS or WISE, we again adopt an upper limit corresponding to the faintest detected host in that filter, $m_{K_S} > 15.6$.

3 ANALYSIS

Here we provide some basic statistical analyses of the supernova samples and examine reasons why ASAS-SN does not recover some very bright supernovae.

3.1 Sample Analyses

Combining all the bright supernovae from both samples discovered between 2014 May 1, when ASAS-SN became operational in both hemispheres, and 2015 December 31 provides a total sample of 425 supernovae, after excluding those ASAS-SN discoveries with $m_{peak} > 17.0$. Of these, 57% (242) were discovered by ASAS-SN, 25% (105) were discovered by amateurs, and 18% (78) were discovered by other professional surveys. By type, 278 were Type Ia supernovae, 115 were Type II supernovae, and 31 were Type Ib/Ic supernovae. Following Li et al. (2011), we include Type IIb supernovae in the Type II sample to allow a more direct comparison with their results. ASASSN-15lh is classified as a Type I superluminous supernova (SLSN-I; Dong et al. 2016;

⁴ http://italiansupernovae.org/

⁵ http://www.rochesterastronomy.org/snimages/

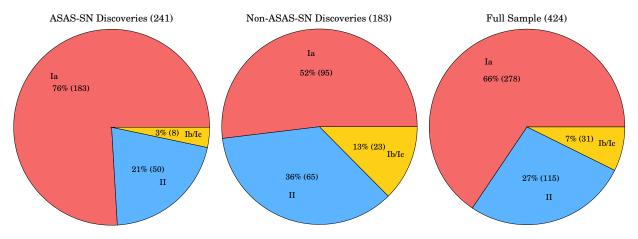


Figure 1. Left Panel: Pie chart breaking down the ASAS-SN sample of supernovae discovered between 2014 May 01 and 2015 December 31 by type. The fractional breakdown is quite similar to that of an ideal magnitude-limited sample from Li et al. (2011). Center Panel: The same breakdown of supernova types for the Non-ASAS-SN sample from the same time period. Right Panel: The same breakdown of supernova types for the combined sample. Type IIb supernovae are considered part of the "Type II" sample for this analysis.

Godoy-Rivera et al. 2016), and we do not include it in analyses that look at trends by type. ASAS-SN discovered 66% (183) of the Type Ia supernovae, 43% (50) of the Type II supernovae, and 26% (8) of the Type Ib/Ic supernovae. Amateurs discovered 20% (55), 31% (36), and 48% (15) of the Type Ia, Type II, and Type Ib/Ic supernovae, respectively, while other professional surveys accounted for the remaining 15% (41), 25% (29), and 26% (8) of each.

In Figure 1 we show a breakdown by type of the supernovae in the ASAS-SN sample, the non-ASAS-SN sample, and the combined sample. As would be expected from a magnitude-limited sample, Type Ia supernovae represent the largest fraction of supernovae in all three samples (e.g., Li et al. 2011). The ASAS-SN sample has the highest fraction of Type Ia supernovae of the three samples, and matches the "ideal magnitude-limited sample" breakdown (79% Type Ia, 17% Type II, and 4% Type Ib/Ic) predicted from the LOSS volume-limited sample in Li et al. (2011) almost exactly. As was the case with just the 2014 sample, the non-ASAS-SN sample and the overall sample have higher fractions of Type II and Type Ib/Ic supernovae (Holoien et al. 2016b).

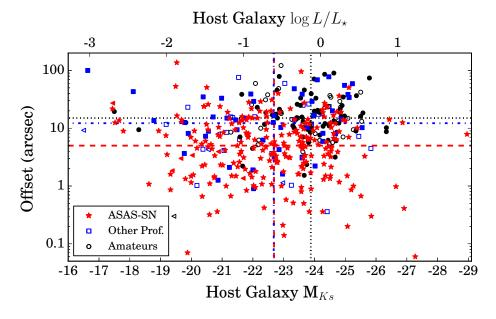
Although ASAS-SN discovers fewer supernovae overall than other professional surveys, ASAS-SN has been the dominant source of bright supernova discoveries since becoming operational in both hemispheres in May of 2014. Trends seen in the 2014 sample (Holoien et al. 2016b) continue in the 2015 sample as well. ASAS-SN often discovers supernovae shortly after explosion due to its rapid cadence: 217 of the ASAS-SN supernovae have approximate measured ages at discovery, and 70% (151) were discovered prior to reaching their peak brightness.

ASAS-SN also continues to be less affected by host galaxy selection effects than other bright supernova searches: 24% (57) of the ASAS-SN bright supernovae were discovered in catalogued host galaxies without known redshifts, while only 14% (26) of the supernovae discovered by other sources were found in such hosts. An additional 3% (7) of the ASAS-SN supernovae were found in uncatalogued hosts or have no apparent host galaxy compared to 1% (2) of the

non-ASAS-SN discoveries, indicating that ASAS-SN is less biased against finding supernovae in uncatalogued hosts.

ASAS-SN discoveries continue to stand out from bright supernovae discovered by other sources with regards to their offsets from their host galaxy nuclei. In Figure 2 we show the host K_S -band absolute magnitude and the offset from host nucleus for all supernovae in our sample, with the median values for each source (ASAS-SN, amateurs, or other professionals) marked with horizontal and vertical lines. To help put the overall magnitude scale in perspective, a typical L_{\star} galaxy has $M_{\star,K_S}=-24.2$ (Kochanek et al. 2001), and a corresponding luminosity scale is given on the upper axis of the Figure.

Amateur surveys are significantly biased towards luminous galaxies and larger offsets from the host nucleus, which is unsurprising given that they tend to observe bright, nearby galaxies and use less sophisticated detection techniques than professional surveys. This approach allows amateur observers to obtain many observations of such galaxies per night, increasing their chances of finding supernovae, but it biases them against finding supernovae in fainter hosts. Other professional surveys in our comparison sample do discover supernovae with smaller angular separations than amateurs (median value of 12".2 vs. 15".0), but in terms of physical separation both samples exhibit a similar median offset (4.8 kpc for professionals, 5.1 kpc for amateurs). Conversely, ASAS-SN discoveries have median offsets of 4".9 and 2.6 kpc, indicating that ASAS-SN is less biased against discoveries close to the host nucleus than either comparison group. The three other professional groups with the most discoveries in our comparison sample are CRTS (Drake et al. 2009), MASTER (Gorbovskov et al. 2013), and LOSS (Li et al. 2000), which either do not use difference imaging or ignore central regions of galaxies in their searches, and this likely contributes to their larger offsets. As we pointed out in Holoien et al. (2016b), however, ASAS-SN continues to find a higher rate of tidal disruption events than other surveys (see Holoien et al. 2016a,d), including those that do use difference imaging, which implies that the avoidance of the



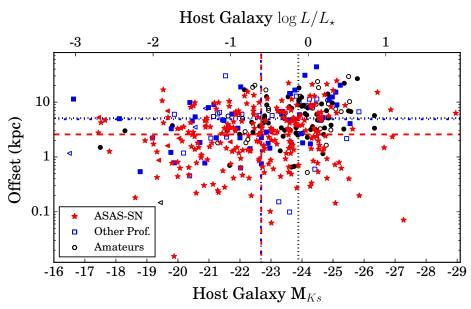


Figure 2. Upper Panel: Absolute K_S -band host galaxy magnitude versus the offset from host nucleus in arcseconds for our total bright supernova sample. The upper axis gives the $\log (L/L_{\star})$ values corresponding to the magnitude scale for $M_{\star,K_S} = -24.2$ (Kochanek et al. 2001). Supernovae discovered by ASAS-SN are shown as red stars, those discovered by amateur observers are shown as black circles, and those discovered by other professional surveys are shown as blue squares. Filled points indicate supernovae that were independently recovered by ASAS-SN. Triangles are used to indicate upper limits on host galaxy magnitudes for hosts that were not detected by either 2MASS or WISE. Median offsets and magnitudes for ASAS-SN, Amateurs, and other professionals are indicated by dashed, dotted, and dash-dotted lines, respectively, in colors matching the data points. Upper limits are included in computing the median magnitudes. Lower Panel: As above, but with the offset measured in kiloparsecs rather than arcseconds.

central regions of galaxies is still fairly common in surveys other than CRTS, MASTER, and LOSS.

The median host magnitudes for supernovae discovered by ASAS-SN, other professionals, and amateurs are $M_{K_S} \simeq -22.7$, $M_{K_S} \simeq -22.6$, and $M_{K_S} \simeq -23.9$, respectively. While the median host magnitude for other professionals' discoveries is slightly fainter than that for ASAS-SN discoveries, the measurements are consistent given the

uncertainties. There is however a clear distinction between professional surveys (including ASAS-SN) and amateurs.

ASAS-SN has had a significant impact on the discovery of bright supernovae. One way this can be seen is by looking at the number of bright supernovae discovered per month in 2013, 2014, and 2015. Figure 3 shows a histogram of supernovae with $m_{peak} \leq 17$ discovered by ASAS-SN and those discovered by other sources in each month of 2013, 2014, and 2015. As was the case in Holoien et al. (2016b),

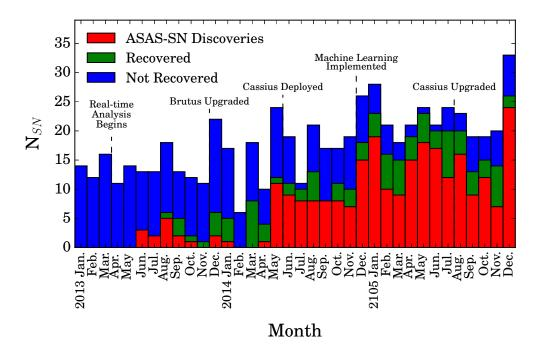


Figure 3. Histogram of bright supernovae discoveries in each month of 2013, 2014, and 2015. ASAS-SN discoveries are indicated in red, supernovae discovered by other sources and independently recovered by ASAS-SN are indicated in green, and supernovae that were not recovered by ASAS-SN are indicated in blue. Significant milestones in the ASAS-SN timeline are also indicated. The impact of ASAS-SN becoming operational in both hemispheres in 2014 May is clearly seen by a large increase in discoveries in all following months. ASAS-SN accounts for at least half of the bright supernova discoveries in every month after 2014 April, and also recovers a significant fraction of the supernovae it does not discover, particularly in 2015.

we include information for all bright supernovae discovered in the early months of 2014 for completeness, and we add the same information for all of 2013 as well to expand our comparison. To help show the impact of various improvements to the ASAS-SN hardware and software, we indicate certain milestones, such as the deployment of our southern unit Cassius and its upgrade to 4 telescopes, on the figure as well

Before our southern unit Cassius became operational, other supernova searches were discovering the majority of bright, nearby supernovae. However, as can be seen in Figure 3, the addition of Cassius and improvements to our pipeline had a major impact on our detection efficiency. For every month of 2014 and 2015 after the deployment of Cassius, ASAS-SN discovers or independently recovers at least half of all bright supernovae, and often this fraction is significantly larger. The average number of bright supernovae discovered per month has also increased substantially since ASAS-SN became operational in both hemispheres, from 14 with a scatter of 4 supernovae per month to 21 with a scatter of 5 supernovae per month. This implies that the rate of bright supernovae discovered per month has increased from $\sim 13 \pm 2$ supernovae per month prior to Cassius becoming operational to $\sim 21 \pm 2$ supernovae per month afterwards, providing roughly 4σ evidence that the discovery rate has increased since Cassius was deployed. This suggests that ASAS-SN is discovering supernovae that would not otherwise be discovered by other supernova searches, and thus that we can now construct a more complete sample of bright, nearby supernovae.

ASAS-SN is also less biased in terms of the locations of

its discoveries. Figure 4 shows a cumulative normalized histogram of supernovae with respect to the sine of their declination. The green dashed line represents what would be expected if supernovae were discovered at all declinations equally. As can be seen in the figure, supernovae discovered by non-ASAS-SN sources have a clear bias towards the northern hemisphere: the non-ASAS-SN histogram falls significantly below the "no bias" expectation except at very low (sin (Dec) $\lesssim -0.8$) and very high (sin (Dec) $\gtrsim 0.6$) declinations. This is not unexpected, as many professional searches are based in the northern hemisphere. The ASAS-SN discoveries make the combined sample (the black line) follow the expected distribution very closely. The primary bias remaining in sky coverage is the Galactic plane.

The redshift distribution of our full sample, divided by supernova type, is shown in Figure 5. There is a clear distinction between the redshifts of Type Ia and Type II supernovae in our sample, with the Type II distribution peaking at $z \lesssim 0.01$ and the Type Ia distribution peaking closer to $z \sim 0.03$. This distribution is not unexpected for a magnitude-limited sample, as Type Ia supernovae are typically more luminous than core-collapse supernovae. As was the case in our 2014 sample (see Holoien et al. 2016b), the Type Ib/Ic distribution peaks between z=0.015 and z=0.02. This trend is not as clear, due in part to the comparatively small number of Type Ib/Ic supernovae in the sample.

Finally, Figure 6 shows a cumulative histogram of supernova peak magnitudes with $13.5 < m_{peak} < 17.0$. ASAS-SN discoveries, ASAS-SN discoveries and recovered supernovae, and all supernovae from our sample are shown in

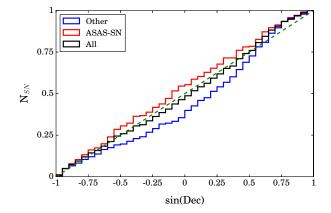


Figure 4. Cumulative normalized histogram of supernova discoveries with respect to the sine of their declination. ASAS-SN discoveries are shown in red, non-ASAS-SN discoveries are shown in blue, and the combined sample is shown in black. The green dashed line represents what would be expected if supernovae were equally likely to be discovered at all declinations. Non-ASAS-SN discoveries have a clear northern bias and fall well below the expectation except near the poles, while ASAS-SN discoveries correct this trend.

red, blue, and black, respectively. As was the case in the last 8 months of 2014, amateur observers account for a large number of very bright discoveries (those with $m_{peak}\lesssim 14.5;$ Holoien et al. 2016b). However, in 2015, ASAS-SN discovered a fairly significant fraction of these very bright supernovae as well, showing that it can be competitive with amateurs who observe the relatively small number of very low-redshift galaxies with high cadence. ASAS-SN discovers or recovers every supernova with $m_{peak}<14,$ and accounts for a large fraction of the supernovae overall. We discuss the non-recovered cases with $m_{peak}<15$ in §3.2. At $m\sim16.5$ the distribution flattens, as such supernovae spend less time at magnitudes bright enough to be found by ASAS-SN.

A full discussion of supernova rates is being deferred to an upcoming manuscript (Holoien et al., in prep.), but Figure 6 illustrates the magnitude completeness of our sample. We fit a broken power-law in magnitude (shown with a green dashed line) to the unbinned magnitudes of the theoretically observable SN brighter than m = 17.0 assuming a Euclidean slope below the break magnitude and a variable slope for fainter sources, deriving the parameters and their uncertainties using Monte Carlo Markov Chain (MCMC) methods. For the SN discovered by ASAS-SN, the number counts are consistent with a Euclidean slope down to 16.30 ± 0.08 mag, which is about 0.3 mag fainter than we found for the 2013/2014 sample and another indication of improvements in our survey and pipelines. For the samples adding SN later found by ASAS-SN or the sample of all bright SN, we find similar break magnitudes of 16.26 ± 0.07 and 16.27 ± 0.07 mag, respectively.

The integral completenesses of the three samples relative to the Euclidean predictions are $0.95\pm0.03~(0.64\pm0.04),$ $0.93\pm0.03~(0.60\pm0.03),$ and $0.94\pm0.03~(0.64\pm0.03)$ at 16.5 (17.0) mag, respectively. The differential completenesses of the three samples relative to the Euclidean predictions are $0.62\pm0.09~(0.19\pm0.05),~0.54\pm0.06~(0.15\pm0.03)$ and $0.60\pm0.07~(0.20\pm0.04)$ at 16.5 (17.0) mag, respectively.

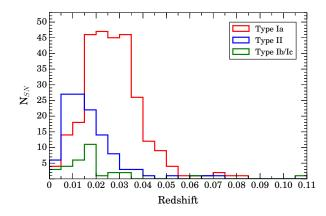


Figure 5. Histograms of the supernova redshifts with a bin width of z=0.005. The red, blue, and green lines show the Type Ia, Type II, and Type Ib/Ic redshift distributions, respectively. Subtypes (e.g., SN 1991T-like Type Ia supernovae) are included as part of their parent groups. Type Ia supernovae in our sample are predominantly found at higher redshifts, while the Type II supernovae are found at comparatively lower redshifts, as expected from a magnitude-limited sample.

These results vary little between the three sample definitions and a rough characterization is that 2/3 of the SN brighter than 17 mag are being found, but only one in 5-6 of the 17 mag SN are being found (relative to the Euclidean extrapolation from the brighter < 16 mag SN). The Euclidean approximation modestly underestimates the true completeness for the faint SN because of deviations from a Euclidean geometry, the effects of time dilation on rates, and K-corrections. We will include these higher order corrections when we carry out a full analysis of the rates.

3.2 Examination of Missed Cases

In Holoien et al. (2016b) we performed a retrospective examination of all bright supernovae that were not discovered or recovered by ASAS-SN in a single month (2014 August) in order to better understand some of the reasons ASAS-SN would not recover supernovae that should be bright enough to be detected. Our conclusion was that many of the missed cases in 2014 would be recovered by ASAS-SN today, due to factors such as better cadence, Galactic plane coverage, and an improved detection pipeline.

This is born out in the observations. From 2014 May 1 through 2014 December 31, ASAS-SN recovered 24% (19/80) of the supernovae discovered by other sources. In 2015, this fraction increased dramatically, to 55% (57/104), indicating that our recovery rate has indeed improved since 2014. Of the 47 supernovae that were not recovered, roughly half (23) had peak magnitudes of $m_{peak} \geqslant 16.5$, which makes them more likely to be missed in our data due to factors such as peaking between ASAS-SN observations or occurring during the full moon, when our survey depth is reduced. While it is clear that there is still room for improvement, ASAS-SN is now recovering more than half of the supernovae recovered by other supernova searches, and we expect this fraction to continue to increase in the future.

A similar analysis of missed cases to the one performed in Holoien et al. (2016b) is unlikely to reveal additional use-

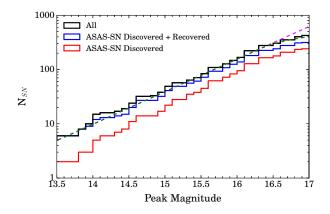


Figure 6. Cumulative histogram of supernovae with respect to peak magnitude, using a 0.1 magnitude bin width. The black line shows the distribution for all supernovae in our sample, while the red line shows only those supernovae discovered by ASAS-SN, and the blue line includes both ASAS-SN discoveries and those supernovae that were independently recovered in ASAS-SN data. The green dashed line shows a broken power-law fit normalized to the complete sample assuming a Euclidean slope below the break magnitude and a variable slope for fainter sources, while the lavender dashed line indicates an extrapolation of the Euclidean slope to fainter magnitudes. The fits indicate that the sample is roughly 2/3 complete for $m_{peak} < 17$.

ful information regarding the reasons that ASAS-SN does not recover bright supernovae in our data. We expect that the majority of missed cases in 2015 would have been missed for similar reasons to those discussed in the 2014 catalog. Instead, here we focus on the very bright $(m_{neak} \leq 15.0)$ supernovae from 2015. These are supernovae that should be detectable in ASAS-SN data regardless of observing conditions, and are also the most interesting supernovae for follow-up study due to their brightness. Understanding the reasons why we missed such supernovae is important to ensure than we miss as few of them as possible going forward. Of the supernovae discovered by other professional searches and amateurs in 2015, 13 had $m_{peak} \leq 15.0$. Of these 13, only 2 (SN 2015I and MASTER OT J141023.42-431843.7) were not independently recovered in ASAS-SN data. We examine these two cases in detail here.

SN 2015I was discovered in NGC 2357 on 2015 May 02 by amateur astronomers (CBET 4106), and peaked at a magnitude of 14.0. Unfortunately, the field containing this supernova was not observable due to Sun constraints from either of our telescope sites for a significant portion of 2015: we were unable to observe the field between 2015 April 22 and 2015 August 29. While the host galaxy had not quite set for the season at the time of discovery, our northern unit Brutus is constrained in how far west it is able to observe due to the presence of the LCOGT 2-m telescope in the same enclosure. Since the supernova was discovered at the beginning of this timeframe, it had faded beyond our detection limit by the time we were able to observe it. While it is unfortunate that we were not able to observe this supernova, there is little that could be done to allow us to discover or recover cases like these.

MASTER OT J141023.42-431843.7 was discovered in NGC 5483 on 2015 December 15 by MASTER (Gorbovskoy et al. 2013), and peaked at a magnitude of 14.4. This su-

pernova occurred in an observing field that was transferred to one of the new Cassius cameras in the summer of 2015, when we upgraded our Cassius unit to 4 telescopes. Before performing image subtraction in a field, we first construct a reference image by co-adding numerous high-quality exposures. Because of weather and technical issues at the start of operations with four cameras, almost no images were obtained in good conditions prior to the field setting in 2015 September. When the field was again observable in 2016 January, the supernova was present, but we did not have enough high-quality images to build a proper reference image. As a result, new images (containing the supernova) would have been rapidly incorporated into the reference image, preventing detection. The supernova faded below our detection limits on 2016 January 16. Essentially, this was a case of bad timing, as the supernova occurred in a field that was not ready for searching at the time it was observable. The field now has a very good reference image built from images spread over the last year, and the supernova is trivially found in multiple epochs if we analyze the data from 2016 January using the current reference image.

While we never want to miss any of the brightest supernovae, neither of these cases was observable by ASAS-SN, and the number of very bright supernovae we have missed has decreased over time: in the latter 8 months of 2014 we missed 4 supernovae with $m_{peak} \leq 15.0$. This indicates that we have improved our efficiency with very bright supernovae to the point where we are now highly unlikely to miss them in the future if they are observable by ASAS-SN.

4 CONCLUSION

This manuscript provides the second comprehensive catalog of spectroscopically confirmed bright supernovae and their hosts created by the ASAS-SN team. We now have collected information on two and a half years of ASAS-SN discoveries and 20 months of discoveries from other professional surveys and amateurs. The full combined sample comprises 454 supernovae, 271 of which were discovered by ASAS-SN. We also include an analysis of trends with supernova type, location, peak magnitude, sky position, and redshift, as well as with host galaxy luminosity and supernova offsets from host nuclei. The analyses suggest that the sample closely resembles that of an ideal magnitude-limited survey as described by Li et al. (2011), but with a smaller-than-expected proportion of Type Ia supernovae relative to core-collapse supernovae.

ASAS-SN remains the only professional survey attempting to provide a complete, all-sky, rapid-cadence survey of the nearby universe, and as such it has had a significant impact on the discovery and follow-up of bright supernovae in its first 2.5 years of operation. Even today ASAS-SN operates in a region of parameter space that is largely monitored by amateur astronomers, who focus on bright, nearby galaxies for their supernova searches, and it operates with fewer biases. The analysis presented in this paper indicates that ASAS-SN is finding supernovae that otherwise would not be discovered (e.g., Figure 3), that it eliminates much of the northern hemisphere bias in supernova discoveries (Figure 4), and that it systematically discovers supernovae closer to galactic nuclei than both amateurs and other pro-

fessionals and in significantly less luminous galaxies than a mateurs (Figure 2). Compared to our performance in 2014 (Holoien et al. 2016b), we independently recovered a significantly higher fraction of non-ASAS-SN discoveries in 2015, and we recovered all very bright ($m_{peak} \leq 15.0$) supernovae that were observable by our telescopes in 2015.

The completeness of our full sample has also improved since the end of 2014. In Figure 6 we show that the magnitude distribution of the bright supernovae discovered between 2014 May 1 and 2015 December 31 is roughly complete to a peak magnitude of $m_{peak} = 16.3$, and is roughly 66% complete for $m_{peak} \leq 17.0$. While we still must address the absolute normalization of the expected number of supernovae (by accounting for factors such as sky coverage and time windows) in order to determine nearby supernovae rates, this analysis serves as a precursor to rate calculations which will be presented in future work by the ASAS-SN team (Holoien et al., in prep.). As noted in Holoien et al. (2016b), such nearby rate calculations have the potential to impact a number of fields, including the nearby core-collapse rate (e.g., Horiuchi et al. 2011, 2013) and multi-messenger studies ranging from gravitational waves (e.g., Ando et al. 2013; Nakamura et al. 2016), to MeV gamma rays from Type Ia supernovae (e.g., Horiuchi & Beacom 2010; Diehl et al. 2014; Churazov et al. 2015) to GeV-TeV gamma rays and neutrinos from rare types of core-collapse supernovae (e.g., Ando & Beacom 2005; Murase et al. 2011; Abbasi et al. 2012). These joint measurements would greatly increase the scientific reach of ASAS-SN discoveries.

This is the second of a yearly series of bright supernova catalogs provided by the ASAS-SN team. It is our hope that by collecting and publishing these data on supernovae and their hosts that we will create convenient and useful repositories that can be used for new and interesting population studies. These catalogs also provide a tool for other professional supernova surveys to perform similar analyses of their data pipelines as we have done for ASAS-SN. While ASAS-SN may discover fewer supernovae than other professional surveys because it is limited to only bright supernovae, it does find the best and the brightest, and these catalogs are one way in which we can fully leverage the unbiased ASAS-SN sample to impact the field of supernova science now and in the future.

ACKNOWLEDGMENTS

The authors thank LCOGT and its staff for their continued support of ASAS-SN.

ASAS-SN is supported by NSF grant AST-1515927. Development of ASAS-SN has been supported by NSF grant AST-0908816, the Center for Cosmology and AstroParticle Physics at the Ohio State University, the Mt. Cuba Astronomical Foundation, and by George Skestos.

TW-SH is supported by the DOE Computational Science Graduate Fellowship, grant number DE-FG02-97ER25308. JSB, KZS, and CSK are supported by NSF grant AST-1515927. KZS and CSK are also supported by NSF grant AST-1515876. BJS is supported by NASA through Hubble Fellowship grant HST-HF-51348.001 awarded by the Space Telescope Science Institute, which is operated by the Association of Universities for Research

in Astronomy, Inc., for NASA, under contract NAS 5-26555. Support for JLP is in part provided by FONDECYT through the grant 1151445 and by the Ministry of Economy, Development, and Tourism's Millennium Science Initiative through grant IC120009, awarded to The Millennium Institute of Astrophysics, MAS. SD is supported by "the Strategic Priority Research Program-The Emergence of Cosmological Structures" of the Chinese Academy of Sciences (Grant No. XDB09000000) and Project 11573003 supported by NSFC. JFB is supported by NSF grant PHY-1404311. PRW acknowledges support from the US Department of Energy as part of the Laboratory Directed Research and Development program at LANL.

This research has made use of the XRT Data Analysis Software (XRTDAS) developed under the responsibility of the ASI Science Data Center (ASDC), Italy. At Penn State the NASA *Swift* program is support through contract NAS5-00136

This research was made possible through the use of the AAVSO Photometric All-Sky Survey (APASS), funded by the Robert Martin Ayers Sciences Fund.

This research has made use of data provided by Astrometry.net (Barron et al. 2008).

This paper uses data products produced by the OIR Telescope Data Center, supported by the Smithsonian Astrophysical Observatory.

Observations made with the NASA Galaxy Evolution Explorer (GALEX) were used in the analyses presented in this manuscript. Some of the data presented in this paper were obtained from the Mikulski Archive for Space Telescopes (MAST). STScI is operated by the Association of Universities for Research in Astronomy, Inc., under NASA contract NAS5-26555. Support for MAST for non-HST data is provided by the NASA Office of Space Science via grant NNX13AC07G and by other grants and contracts.

Funding for SDSS-III has been provided by the Alfred P. Sloan Foundation, the Participating Institutions, the National Science Foundation, and the U.S. Department of Energy Office of Science. The SDSS-III web site is http://www.sdss3.org/.

This publication makes use of data products from the Two Micron All Sky Survey, which is a joint project of the University of Massachusetts and the Infrared Processing and Analysis Center/California Institute of Technology, funded by NASA and the National Science Foundation.

This publication makes use of data products from the Wide-field Infrared Survey Explorer, which is a joint project of the University of California, Los Angeles, and the Jet Propulsion Laboratory/California Institute of Technology, funded by NASA.

This research has made use of the NASA/IPAC Extragalactic Database (NED), which is operated by the Jet Propulsion Laboratory, California Institute of Technology, under contract with NASA.

REFERENCES

Abbasi R., et al., 2012, A&A, 539, A60 Alam S., et al., 2015, ApJS, 219, 12 Ando S., Beacom J. F., 2005, Physical Review Letters, 95, 061103 Ando S., et al., 2013, Reviews of Modern Physics, 85, 1401

```
Arcavi I., Hosseinzadeh G., Howell D. A., McCully C., Valenti S.,
   2015, The Astronomer's Telegram, 7871
Ashall C., et al., 2015, The Astronomer's Telegram, 7926
Balam D. D., Graham L. M., 2015a, The Astronomer's Telegram,
   7510
Balam D. D., Graham M. L., 2015b, The Astronomer's Telegram,
   7558
Balam D. D., Graham M. L., 2015c, The Astronomer's Telegram,
   7571
Balam D. D., Graham M. L., 2015d, The Astronomer's Telegram,
   7882
Balam D. D., Graham M. L., 2015e, The Astronomer's Telegram,
   7885
Balam D. D., Graham M. L., 2015f, The Astronomer's Telegram,
   7924
Balam D. D., Graham M. L., 2015g, The Astronomer's Telegram,
   7931
Balanutsa P., et al., 2015, The Astronomer's Telegram, 8277
Baltay C., et al., 2013, PASP, 125, 683
Barron J. T., Stumm C., Hogg D. W., Lang D., Roweis S., 2008,
   AJ, 135, 414
Benetti S., et al., 2015a, The Astronomer's Telegram, 7038
Benetti S., et al., 2015b, The Astronomer's Telegram, 7040
Benetti S., et al., 2015c, The Astronomer's Telegram, 7305
Benetti S., et al., 2015d, The Astronomer's Telegram, 8350
Bersier D., 2016, The Astronomer's Telegram, 8493
Bersier D., Prieto J. L., Dong S., Stanek K. Z., 2015, The As-
   tronomer's Telegram, 7899
Blondin S., Tonry J. L., 2007, ApJ, 666, 1024
Bock G., et al., 2015, The Astronomer's Telegram, 8028
Brimacombe J., et al., 2015a, The Astronomer's Telegram, 6921
Brimacombe J., et al., 2015b, The Astronomer's Telegram, 6943
Brimacombe J., et al., 2015c, The Astronomer's Telegram, 6950
Brimacombe J., et al., 2015d, The Astronomer's Telegram, 6959
Brima<br/>combe J., et al., 2015e, The Astronomer's Telegram, 6984\,
Brimacombe J., et al., 2015f, The Astronomer's Telegram, 7035
Brimacombe J., et al., 2015g, The Astronomer's Telegram, 7094
Brimacombe J., et al., 2015h, The Astronomer's Telegram, 7157
Brimacombe J., et al., 2015i, The Astronomer's Telegram, 7256
Brimacombe J., et al., 2015j, The Astronomer's Telegram, 7259
Brimacombe J., et al., 2015k, The Astronomer's Telegram, 7296
Brimacombe J., et al., 2015l, The Astronomer's Telegram, 7317
Brimacombe J., et al., 2015m, The Astronomer's Telegram, 7320
Brimacombe J., et al., 2015n, The Astronomer's Telegram, 7385
Brimacombe J., et al., 2015o, The Astronomer's Telegram, 7400
Brimacombe J., et al., 2015p, The Astronomer's Telegram, 7413
Brimacombe J., et al., 2015q, The Astronomer's Telegram, 7455
Brimacombe J., et al., 2015r, The Astronomer's Telegram, 7491
Brimacombe J., et al., 2015s, The Astronomer's Telegram, 7502
Brimacombe J., et al., 2015t, The Astronomer's Telegram, 7518
Brimacombe J., et al., 2015u, The Astronomer's Telegram, 7522
Brimacombe J., et al., 2015v, The Astronomer's Telegram, 7527
Brimacombe J., et al., 2015w, The Astronomer's Telegram, 7536
Brimacombe J., et al., 2015x, The Astronomer's Telegram, 7551
Brimacombe J., et al., 2015y, The Astronomer's Telegram, 7574
Brimacombe J., et al., 2015z, The Astronomer's Telegram, 7585
Brimacombe J., et al., 2015aa, The Astronomer's Telegram, 7602
Brimacombe J., et al., 2015ab, The Astronomer's Telegram, 7700
Brimacombe J., et al., 2015ac, The Astronomer's Telegram, 7719
Brimacombe J., et al., 2015ad, The Astronomer's Telegram, 7765
Brimacombe J., et al., 2015ae, The Astronomer's Telegram, 7791
Brima<br/>combe J., et al., 2015af, The Astronomer's Telegram, 7792\,
Brimacombe J., et al., 2015ag, The Astronomer's Telegram, 7808
Brimacombe J., et al., 2015ah, The Astronomer's Telegram, 7810
Brimacombe J., et al., 2015ai, The Astronomer's Telegram, 7840
Brimacombe J., et al., 2015aj, The Astronomer's Telegram, 7878
Brimacombe J., et al., 2015ak, The Astronomer's Telegram, 7911
Brimacombe J., et al., 2015al, The Astronomer's Telegram, 7912
```

```
Brimacombe J., et al., 2015am, The Astronomer's Telegram, 7944
Brimacombe J., et al., 2015an, The Astronomer's Telegram, 7948
Brimacombe J., et al., 2015ao, The Astronomer's Telegram, 7961
Brimacombe J., et al., 2015ap, The Astronomer's Telegram, 8017
Brimacombe J., et al., 2015aq, The Astronomer's Telegram, 8040
Brimacombe J., et al., 2015ar, The Astronomer's Telegram, 8041
Brimacombe J., et al., 2015as, The Astronomer's Telegram, 8099
Brimacombe J., et al., 2015at, The Astronomer's Telegram, 8153
Brimacombe J., et al., 2015au, The Astronomer's Telegram, 8157
Brimacombe J., et al., 2015av, The Astronomer's Telegram, 8162
Brimacombe J., et al., 2015aw, The Astronomer's Telegram, 8192
Brimacombe J., et al., 2015ax, The Astronomer's Telegram, 8202
Brimacombe J., et al., 2015ay, The Astronomer's Telegram, 8302
Brimacombe J., et al., 2015az, The Astronomer's Telegram, 8329
Brimacombe J., et al., 2015ba, The Astronomer's Telegram, 8345
Brimacombe J., et al., 2015bb, The Astronomer's Telegram, 8358
Brimacombe J., et al., 2015bc, The Astronomer's Telegram, 8391
Brimacombe J., et al., 2015bd, The Astronomer's Telegram, 8473
Brown T. M., et al., 2013, PASP, 125, 1031
Brown J. S., et al., 2015a, The Astronomer's Telegram, 7989
Brown J. S., et al., 2015b, The Astronomer's Telegram, 8111
Brown J. S., et al., 2015c, The Astronomer's Telegram, 8211
Brown J. S., et al., 2015d, The Astronomer's Telegram, 8212
Brown J. S., et al., 2015e, The Astronomer's Telegram, 8237
Brown J. S., et al., 2015f, The Astronomer's Telegram, 8273
Brown J. S., et al., 2015g, The Astronomer's Telegram, 8351
Brown J. S., et al., 2015h, The Astronomer's Telegram, 8461
Brown J. S., et al., 2015i, The Astronomer's Telegram, 8469
Brown J. S., et al., 2015j, The Astronomer's Telegram, 8474
Brown J. S., et al., 2015k, The Astronomer's Telegram, 8490
Brown J. S., W.-S Holoien T., Auchettl K., Stanek K. Z.,
   Kochanek C. S., Shappee B. J., Prieto J. L., Grupe D., 2016a,
   preprint, (arXiv:1609.04403)
Brown J. S., Shappee B. J., Holoien T. W.-S., Stanek K. Z.,
   Kochanek C. S., Prieto J. L., 2016b, MNRAS, 462, 3993
Campbell H., et al., 2015, The Astronomer's Telegram, 8155
Cartier R., et al., 2015, The Astronomer's Telegram, 7363
Challis P., Kirshner R., Falco E., 2015a, The Astronomer's Tele-
   gram, 6947
Challis P., Kirshner R., Falco E., Calkins M., 2015b, The As-
   tronomer's Telegram, 6956
Challis P., Kirshner R., Falco E., Irwin J., Prieto J. L., Stanek
   K. Z., 2015c, The Astronomer's Telegram, 7103
Challis P., Kirshner R., Falco E., Berlind P., Prieto J. L., Stanek
   K. Z., 2015d, The Astronomer's Telegram, 7497
Challis P., Kirshner R., Falco E., Berlind P., Prieto J. L., Stanek
   K. Z., 2015e, The Astronomer's Telegram, 7630
Challis P., Kirshner R., Falco E., Calkins M., Prieto J. L., Stanek
   K. Z., 2015f, The Astronomer's Telegram, 7644
Challis P., Kirshner R., Falco E., Calkins M., Prieto J. L., Stanek
   K. Z., 2015g, The Astronomer's Telegram, 7653
Challis P., Johnson S., Kirshner R., Falco E., Berlind P., Prieto
   J. L., Stanek K. Z., 2015h, The Astronomer's Telegram, 8410
Childress M., Scalzo R., Yuan F., Zhang B., Ruiter A., Seitenzahl
   I., Schmidt B., Tucker B., 2015a, The Astronomer's Telegram,
Childress M., Scalzo R., Yuan F., Zhang B., Ruiter A., Seitenzahl
   I., Schmidt B., Tucker B., 2015b, The Astronomer's Telegram,
Childress M., Tucker B., Scalzo R., Yuan F., Zhang B., Ruiter A.,
    Seitenzahl I., Schmidt B., 2015c, The Astronomer's Telegram,
    7458
Childress M., Tucker B., Scalzo R., Yuan F., Zhang B., Ruiter A.,
   Seitenzahl I., Schmidt B., 2015d, The Astronomer's Telegram,
Churazov E., et al., 2015, ApJ, 812, 62
Conseil E., et al., 2015a, The Astronomer's Telegram, 6934
Conseil E., et al., 2015b, The Astronomer's Telegram, 7000
```

Holoien T. W.-S., et al., 2015d, The Astronomer's Telegram, 7348

```
Conseil E., et al., 2016, The Astronomer's Telegram, 8491
                                                                      Holoien T. W.-S., et al., 2015e, The Astronomer's Telegram, 7370
Dennefeld M., et al., 2015, The Astronomer's Telegram, 8268
                                                                      Holoien T. W.-S., et al., 2015f, The Astronomer's Telegram, 7406
Diehl R., et al., 2014, Science, 345, 1162
                                                                      Holoien T. W.-S., et al., 2015g, The Astronomer's Telegram, 7450
                                                                      Holoien T. W.-S., et al., 2015h, The Astronomer's Telegram, 7493
Dimitriadis G., et al., 2016, The Astronomer's Telegram, 8503
Dong S., et al., 2015a, The Astronomer's Telegram, 6864
                                                                      Holoien T. W.-S., et al., 2015i, The Astronomer's Telegram, 7540
                                                                      Holoien T. W.-S., et al., 2015j, The Astronomer's Telegram, 7546
Dong S., et al., 2015b, The Astronomer's Telegram, 6886
                                                                      Holoien T. W.-S., et al., 2015k, The Astronomer's Telegram, 7593
Dong S., et al., 2015c, The Astronomer's Telegram, 6892
Dong S., et al., 2015d, The Astronomer's Telegram, 7447
                                                                      Holoien T. W.-S., et al., 2015l, The Astronomer's Telegram, 7608
Dong S., et al., 2015e, The Astronomer's Telegram, 7673
                                                                      Holoien T. W.-S., et al., 2015m, The Astronomer's Telegram, 7621
Dong S., et al., 2015f, The Astronomer's Telegram, 7774
                                                                      Holoien T. W.-S., et al., 2015n, The Astronomer's Telegram, 7645
Dong S., et al., 2015g, The Astronomer's Telegram, 7841
                                                                      Holoien T. W.-S., et al., 2015o, The Astronomer's Telegram, 7670
Dong S., et al., 2015h, The Astronomer's Telegram, 7915
                                                                      Holoien T. W.-S., et al., 2015p, The Astronomer's Telegram, 7816
Dong S., et al., 2015i, The Astronomer's Telegram, 8226
                                                                      Holoien T. W.-S., et al., 2015q, The Astronomer's Telegram, 7869
Dong S., et al., 2015j, The Astronomer's Telegram, 8383
                                                                      Holoien T. W.-S., et al., 2015r, The Astronomer's Telegram, 8118
Dong S., et al., 2016, Science, 351, 257
                                                                      Holoien T. W.-S., et al., 2015s, The Astronomer's Telegram, 8199
Drake A. J., et al., 2009, ApJ, 696, 870
                                                                      Holoien T. W.-S., et al., 2015t, The Astronomer's Telegram, 8313
                                                                      Holoien T. W.-S., et al., 2016a, preprint, (arXiv:1602.01088)
Dressler A., et al., 2011, PASP, 123, 288
Elias-Rosa N., et al., 2015a, The Astronomer's Telegram, 7323
                                                                      Holoien T. W.-S., et al., 2016b, preprint, (arXiv:1604.00396)
                                                                      Holoien T. W.-S., et al., 2016c, Acta Astron., 66, 219
Elias-Rosa N., et al., 2015b, The Astronomer's Telegram, 8016
Fabricant D., Cheimets P., Caldwell N., Geary J., 1998, PASP,
                                                                      Holoien T. W.-S., et al., 2016d, MNRAS, 455, 2918
   110, 79
                                                                      Horiuchi S., Beacom J. F., 2010, ApJ, 723, 329
Falco E., Calkins M., Challis P., Kirshner R., Prieto J. L., Stanek
                                                                      Horiuchi S., Beacom J. F., Kochanek C. S., Prieto J. L., Stanek
   K. Z., 2015a, The Astronomer's Telegram, 7284
                                                                          K. Z., Thompson T. A., 2011, ApJ, 738, 154
Falco E., Calkins M., Challis P., Kirshner R., Prieto J. L., Stanek
                                                                      Horiuchi S., Beacom J. F., Bothwell M. S., Thompson T. A., 2013,
   K. Z., 2015b, The Astronomer's Telegram, 7287
                                                                          ApJ, 769, 113
Falco E., Calkins M., Challis P., Kirshner R., Prieto J. L., Stanek
                                                                      Hosseinzadeh G., Arcavi I., Valenti S., McCully C., Howell D. A.,
   K. Z., 2015c, The Astronomer's Telegram, 7306
                                                                          2015a, The Astronomer's Telegram, 7535
                                                                      Hosseinzadeh G., Graham M. L., McCully C., Valenti S., Arcavi
Falco E., Calkins M., Challis P., Kirshner R., Vaz A., Prieto J. L.,
   Stanek K. Z., 2015d, The Astronomer's Telegram, 7405
                                                                          I., Howell D. A., 2015b, The Astronomer's Telegram, 7553
Falco E., Willner S., Challis P., Kirshner R., Prieto J. L., Stanek
                                                                      Hosseinzadeh G., McCully C., Howell D. A., Valenti S., Arcavi I.,
   K. Z., 2015e, The Astronomer's Telegram, 7420
                                                                          2015c, The Astronomer's Telegram, 7590
Falco E., Willner S., Challis P., Kirshner R., Prieto J. L., Stanek
                                                                      Hosseinzadeh G., Arcavi I., Valenti S., McCully C., Howell D. A.,
                                                                          2015d, The Astronomer's Telegram, 7724
   K. Z., 2015f, The Astronomer's Telegram, 7432
Falco E., Irwin J., Challis P., Kirshner R., Prieto J. L., Stanek
                                                                      Hosseinzadeh G., Valenti S., Arcavi I., McCully C., Howell D. A.,
   K. Z., 2015g, The Astronomer's Telegram, 7557
                                                                          2015e, The Astronomer's Telegram, 7997
Falco E., Berlind P., Challis P., Kirshner R., Prieto J. L., 2016,
                                                                      Hosseinzadeh G., Smartt S. J., Arcavi I., Howell D. A., McCully
   The Astronomer's Telegram, 8543
                                                                          C., Valenti S., 2015f, The Astronomer's Telegram, 8076
Fernandez J. M., et al., 2015a, The Astronomer's Telegram, 6983
                                                                      Hosseinzadeh G., Howell D. A., Arcavi I., McCully C., Valenti S.,
Fernandez J. M., et al., 2015b, The Astronomer's Telegram, 6989
                                                                          2015g, The Astronomer's Telegram, 8225
Fernandez J. M., et al., 2015c, The Astronomer's Telegram, 7163
                                                                      Kaiser N., et al., 2002, in Tyson J. A., Wolff S., eds, Proceedings of
Fernandez J. M., et al., 2015d, The Astronomer's Telegram, 7507
                                                                          the SPIE Vol. 4836, Survey and Other Telescope Technologies
Fernandez J. M., et al., 2015e, The Astronomer's Telegram, 7698
                                                                          and Discoveries. pp 154-164, doi:10.1117/12.457365
Firth R., et al., 2016, The Astronomer's Telegram, 8495
                                                                      Kangas T., Mattila S., Harmanen J., 2015, The Astronomer's
Foley R. J., et al., 2015, The Astronomer's Telegram, 8434
                                                                          Telegram, 8419
                                                                      Kato T., et al., 2014a, PASJ, 66, 30
Fraser M., et al., 2015a, The Astronomer's Telegram, 8132
Fraser M., et al., 2015b, The Astronomer's Telegram, 8159
                                                                      Kato T., et al., 2014b, PASJ, 66, 90
Fremling C., et al., 2015a, The Astronomer's Telegram, 6909
                                                                      Kato T., et al., 2015, PASJ, 67, 105
Fremling C., et al., 2015b, The Astronomer's Telegram, 6974
                                                                      Kato T., et al., 2016, PASJ, 68, 65
Frieman J. A., et al., 2008, AJ, 135, 338
                                                                      Kim S., Schulze S., Prieto J. L., 2015, The Astronomer's Tele-
Frohmaier C., et al., 2015, The Astronomer's Telegram, 7452
                                                                          gram, 7531
Frohmaier C., et al., 2016, The Astronomer's Telegram, 8498
                                                                      Kiyota S., et al., 2015a, The Astronomer's Telegram, 6870
Gal-Yam A., Mazzali P. A., Manulis I., Bishop D., 2013, PASP,
                                                                      Kiyota S., et al., 2015b, The Astronomer's Telegram, 6915
    125, 749
                                                                      Kiyota S., et al., 2015c, The Astronomer's Telegram, 6936
Godoy-Rivera D., et al., 2016, preprint, (arXiv:1605.00645)
                                                                      Kiyota S., et al., 2015d, The Astronomer's Telegram, 6945
Gonzalez C., et al., 2015, The Astronomer's Telegram, 6919
                                                                      Kiyota S., et al., 2015e, The Astronomer's Telegram, 6979
Gorbovskoy E. S., et al., 2013, Astronomy Reports, 57, 233
                                                                      Kiyota S., et al., 2015f, The Astronomer's Telegram, 7061
Guo Z., et al., 2015, The Astronomer's Telegram, 8409
                                                                      Kiyota S., et al., 2015g, The Astronomer's Telegram, 7090
Harutyunyan A. H., et al., 2008, A&A, 488, 383
                                                                      Kiyota S., et al., 2015h, The Astronomer's Telegram, 7281
                                                                      Kiyota S., et al., 2015i, The Astronomer's Telegram, 7360
Herczeg G. J., et al., 2016, preprint, (arXiv:1607.06368)
Hodgkin S. T., Wyrzykowski L., Blagorodnova N., Koposov S.,
                                                                      Kiyota S., et al., 2015j, The Astronomer's Telegram, 7398
   2013, Philosophical Transactions of the Royal Society of Lon-
                                                                      Kiyota S., et al., 2015k, The Astronomer's Telegram, 7426
   don Series A, 371, 20120239
                                                                      Kiyota S., et al., 2015l, The Astronomer's Telegram, 7483
Holoien T. W.-S., et al., 2014a, MNRAS, 445, 3263
                                                                      Kiyota S., et al., 2015m, The Astronomer's Telegram, 7625
                                                                      Kiyota S., et al., 2015n, The Astronomer's Telegram, 7626
Holoien T. W.-S., et al., 2014b, ApJ, 785, L35
Holoien T. W.-S., et al., 2015a, The Astronomer's Telegram, 6894
                                                                      Kiyota S., et al., 2015o, The Astronomer's Telegram, 7691
Holoien T. W.-S., et al., 2015b, The Astronomer's Telegram, 6990
                                                                      Kiyota S., et al., 2015p, The Astronomer's Telegram, 7895
Holoien T. W.-S., et al., 2015c, The Astronomer's Telegram, 7078
                                                                      Kiyota S., et al., 2015q, The Astronomer's Telegram, 7907
```

Kiyota S., et al., 2015r, The Astronomer's Telegram, 7941

Nicolas J., et al., 2015b, The Astronomer's Telegram, 7568

```
Kiyota S., et al., 2015s, The Astronomer's Telegram, 8217
Kiyota S., et al., 2015t, The Astronomer's Telegram, 8347
Kiyota S., et al., 2015u, The Astronomer's Telegram, 8463
Kiyota S., et al., 2015v, The Astronomer's Telegram, 8479
Kiyota S., et al., 2015w, The Astronomer's Telegram, 8488
Kochanek C. S., et al., 2001, ApJ, 560, 566
Koff R. A., et al., 2015a, The Astronomer's Telegram, 7058
Koff R. A., et al., 2015b, The Astronomer's Telegram, 7097
Koff R. A., et al., 2015c, The Astronomer's Telegram, 7245
Krannich G., et al., 2015a, The Astronomer's Telegram, 7145
Krannich G., et al., 2015b, The Astronomer's Telegram, 7257
Kuncarayakti H., Galbany L., Kruheler T., 2015a, The As-
   tronomer's Telegram, 7512
Kuncarayakti H., et al., 2015b, The Astronomer's Telegram, 8325
Law N. M., et al., 2009, PASP, 121, 1395
Le Guillou L., et al., 2015, The Astronomer's Telegram, 8399
Leonard D. C., et al., 2015a, The Astronomer's Telegram, 7675
Leonard D. C., et al., 2015b, The Astronomer's Telegram, 7707
Li W. D., et al., 2000, in Holt S. S., Zhang W. W., eds,
   American Institute of Physics Conference Series Vol. 522,
   American Institute of Physics Conference Series. pp 103-106
   (arXiv:astro-ph/9912336), doi:10.1063/1.1291702
Li W., et al., 2011, MNRAS, 412, 1441
Lyman J., et al., 2015a, The Astronomer's Telegram, 8122
Lyman J., et al., 2015b, The Astronomer's Telegram, 8206
Marples P., et al., 2015, The Astronomer's Telegram, 8047
Martini P., et al., 2011, PASP, 123, 187
Masi G., et al., 2015a, The Astronomer's Telegram, 7634
Masi G., et al., 2015b, The Astronomer's Telegram, 7635
Masi G., et al., 2015c, The Astronomer's Telegram, 7780
Masi G., et al., 2015d, The Astronomer's Telegram, 7790
Masi G., et al., 2015e, The Astronomer's Telegram, 7880
Masi G., et al., 2015f, The Astronomer's Telegram, 7881
Masi G., et al., 2015g, The Astronomer's Telegram, 7891
Masi G., et al., 2015h, The Astronomer's Telegram, 7917
Masi G., et al., 2015i, The Astronomer's Telegram, 8012
Masi G., et al., 2015j, The Astronomer's Telegram, 8051\,
Masi G., et al., 2015k, The Astronomer's Telegram, 8365
Masi G., et al., 2015l, The Astronomer's Telegram, 8376
Masi G., et al., 2015m, The Astronomer's Telegram, 8380
Masi G., et al., 2015n, The Astronomer's Telegram, 8404
Masi G., et al., 2015o, The Astronomer's Telegram, 8408
Masi G., et al., 2015p, The Astronomer's Telegram, 8436
Masi G., et al., 2015q, The Astronomer's Telegram, 8470
Masi G., et al., 2015r, The Astronomer's Telegram, 8480
Migotto K., et al., 2015, The Astronomer's Telegram, 7003
Milisavljevic D., Villar V. A., Lunnan R., Drout M., Patnaude
   D., Berger E., 2015, The Astronomer's Telegram, 6948
Monard L. A. G., et al., 2015, The Astronomer's Telegram, 7349
Monroe T., Shen Y., Dong S., Prieto J. L., 2015, The As-
   tronomer's Telegram, 7932
Morrell B. J. S. N., 2015, The Astronomer's Telegram, 7692
Morrell N., Lira P., 2015, The Astronomer's Telegram, 8052
Morrell N., Phillips M. M., Contreras C., Busta L., Hsia E. Y.,
   2015a, The Astronomer's Telegram, 6920
Morrell N., et al., 2015b, The Astronomer's Telegram, 6988
Morrell N., Phillips M. M., Hsiao E. Y., Stritzing M., 2015c, The
   Astronomer's Telegram, 7354
Murase K., Thompson T. A., Lacki B. C., Beacom J. F., 2011,
   Physical Review D, 84, 043003
Nakamura K., Horiuchi S., Tanaka M., Hayama K., Takiwaki T.,
   Kotake K., 2016, MNRAS, 461, 3296
Nicholls B., et al., 2015a, The Astronomer's Telegram, 7419
Nicholls B., et al., 2015b, The Astronomer's Telegram, 7604
Nicholls B., et al., 2015c, The Astronomer's Telegram, 7642
Nicholls B., et al., 2015d, The Astronomer's Telegram, 8066
Nicholls B., et al., 2015e, The Astronomer's Telegram, 8386
```

```
Nicolas J., et al., 2015c, The Astronomer's Telegram, 7775
Nicolas J., et al., 2015d, The Astronomer's Telegram, 7811
Nicolas J., et al., 2015e, The Astronomer's Telegram, 8098
Noebauer U., et al., 2015, The Astronomer's Telegram, 7219
Nyholm A., et al., 2015, The Astronomer's Telegram, 6994
Ochner P., et al., 2015a, The Astronomer's Telegram, 6925
Ochner P., et al., 2015b, The Astronomer's Telegram, 8205
Pan Y.-C., et al., 2015a, The Astronomer's Telegram, 7519
Pan Y.-C., et al., 2015b, The Astronomer's Telegram, 7640
Pan Y.-C., Downing S., Foley R. J., Jha S. W., Rest A., Scolnic
   D., 2016, The Astronomer's Telegram, 8506
Pastorello A., et al., 2015a, MNRAS, 453, 3649
Pastorello A., et al., 2015b, The Astronomer's Telegram, 8361
Piascik A. S., Steele I. A., 2015a, The Astronomer's Telegram,
Piascik A. S., Steele I. A., 2015b, The Astronomer's Telegram,
   7781
Piascik A. S., Steele I. A., 2015c, The Astronomer's Telegram,
   7817
Piascik A. S., Ashall C., Steele I., 2015, The Astronomer's Tele-
   gram, 7802
Pignata G., et al., 2009, in Giobbi G., Tornambe A., Raimondo
   G., Limongi M., Antonelli L. A., Menci N., Brocato E., eds,
   American Institute of Physics Conference Series Vol. 1111,
   American Institute of Physics Conference Series. pp 551-554
   (arXiv:0812.4923), doi:10.1063/1.3141608
Porter A., et al., 2015a, The Astronomer's Telegram, 7064
Porter A., Wilber A., Neric M., Wagner R. M., Starrfield S.,
    Woodward C. E., 2015b, The Astronomer's Telegram, 7609
Porter A., et al., 2015c, The Astronomer's Telegram, 7627
Prajs S., et al., 2015, The Astronomer's Telegram, 7412
Prieto J. L., 2015, The Astronomer's Telegram, 8390
Prieto J. L., Shappee B. J., 2015, The Astronomer's Telegram,
   7443
Prieto J. L., Acevedo P., Torres M., Shappee B. J., 2015a, The
   Astronomer's Telegram, 7605
Prieto J. L., Bersier D., Chornock R., Dong S., 2015b, The As-
   tronomer's Telegram, 8297
Prieto J. L., Fausnaugh M., Stanek K., 2015c, The Astronomer's
   Telegram, 8356
Quimby R. M., 2006, PhD thesis, The University of Texas at
Reynolds T., Mattila S., Harmanen J., 2015, The Astronomer's
   Telegram, 7913
Romero-Canizales C., et al., 2015, The Astronomer's Telegram,
Rui L., Zhang T., Wang X., 2015, The Astronomer's Telegram,
   8249
Rui L., Wang X., Huang F., Zhang T., Zhai M., 2016, The As-
   tronomer's Telegram, 8525
Schlafly E. F., Finkbeiner D. P., 2011, ApJ, 737, 103
Schmidt S. J., et al., 2014, ApJ, 781, L24
Schmidt S. J., et al., 2016, ApJ, 828, L22
Seibert M., Shappee B. J., Prieto J. L., Dong S., 2016, The As-
   tronomer's Telegram, 8526
Shappee B. J., et al., 2014, ApJ, 788, 48
Shappee B. J., et al., 2015a, The Astronomer's Telegram, 6867
Shappee B. J., et al., 2015b, The Astronomer's Telegram, 6882
Shappee B. J., et al., 2015c, The Astronomer's Telegram, 7444
Shappee B. J., Prieto J. L., Seibert M., Johnston E., 2015d, The
    Astronomer's Telegram, 8011
Shappee B. J., Prieto J. L., Seibert M., Johnston E., 2015e, The
   Astronomer's Telegram, 8031
Shappee B. J., Prieto J. L., Seibert M., Johnston E., 2015f, The
   Astronomer's Telegram, 8082
Shappee B. J., et al., 2016, ApJ, 826, 144
```

Nicolas J., et al., 2015a, The Astronomer's Telegram, 7548

- Shivvers I., Filippenko A. V., 2015, The Astronomer's Telegram,
- Shivvers I., Yuk H., Zheng W., Graham M. L., Filippenko A. V., 2015, The Astronomer's Telegram, 8393
- Simon J., Morrell N., Phillips M. M., 2015, The Astronomer's Telegram, 6905
- Skrutskie M. F., et al., 2006, AJ, 131, 1163
- Stanek K. Z., et al., 2015a, The Astronomer's Telegram, 7863
- Stanek K. Z., et al., 2015b, The Astronomer's Telegram, 8256
- Stanek K. Z., et al., 2015c, The Astronomer's Telegram, 8471
- Taddia F., Stritzinger M. D., 2015, The Astronomer's Telegram, 8105
- Takats K., Bufano F., Pignata G., Olivares F., Prieto J. L., 2015, The Astronomer's Telegram, 7826
- Tartaglia L., et al., 2015, The Astronomer's Telegram, 7824
- Tomasella L., et al., 2015a, The Astronomer's Telegram, 6899
- Tomasella L., et al., 2015b, The Astronomer's Telegram, 7253
- Tomasella L., et al., 2015c, The Astronomer's Telegram, 7623
- Tomasella L., et al., 2015d, The Astronomer's Telegram, 7787
- Tomasella L., et al., 2015e, The Astronomer's Telegram, 7796
- Tomasella L., et al., 2015f, The Astronomer's Telegram, 7888
- Tomasella L., et al., 2015g, The Astronomer's Telegram, 8259
- Tomasella L., et al., 2015h, The Astronomer's Telegram, 8381
- Tonry J. L., 2011, PASP, 123, 58
- Torres M., Prieto J. L., Shappee B. J., 2015, The Astronomer's Telegram, 7610
- Turatto M., et al., 2015, The Astronomer's Telegram, 8439
- Wang C., Liu X.-W., Dong S., Prieto J. L., 2015, The Astronomer's Telegram, 8467
- Wright E. L., et al., 2010, AJ, 140, 1868
- Wyrzykowski Ł., et al., 2014, Acta Astron., 64, 197
- Xin Y.-X., Zhang J.-J., 2015, The Astronomer's Telegram, 8397
- Yi W., Zhang J., 2015, The Astronomer's Telegram, 8304
- Zhang J., Wang X., 2015a, The Astronomer's Telegram, 6949
- Zhang J., Wang X., 2015b, The Astronomer's Telegram, 7006
- Zhang J., Wang X., 2015c, The Astronomer's Telegram, 7086
- Zhang J., Wang X., 2015d, The Astronomer's Telegram, 7401
- Zhang J., Prieto J. L., Dong S., 2015, The Astronomer's Telegram, 8230
- Zheng W., Filippenko A. V., Wang X., 2015a, The Astronomer's Telegram, 7803
- Zheng W., Graham M., Filippenko A. V., 2015b, The Astronomer's Telegram, 8083
- Zheng W., Halevi G., Shivvers I., Yuk H., Filippenko A. V., 2015c, The Astronomer's Telegram, 8209
- Zinn J., Porter A., Wagner R. M., 2015a, The Astronomer's Telegram, 8060
- Zinn J., Wagner R. M., Porter A., Prieto J. L., 2015b, The Astronomer's Telegram, 8072

Table 1. ASAS-SN Supernovae

	IAU	Discovery						Offset		Age			
SN Name	$Name^a$	Date	RA^b	$Dec.^b$	Redshift $V_{disc}^{c} V_{peak}^{c}$ (arcsec) ^d	V_{disc}^{c}	V_{peak}^c	$(arcsec)^d$	$_{\mathrm{Type}}$	at $\mathrm{Disc.}^e$	Host Name	Discovery ATel	Classification ATel
ASASSN-15ab		2015-01-02.33	2015-01-02.33 210:46:35.04 -38:28:24.6	-38:28:24.6	0.01780	16.3	15.5	25.86	IIn		ESO 325-G045	Dong et al. (2015a)	Shappee et al. (2015b)
ASASSN-15ad		2014-12-29.18	2014-12-29.18 95:56:13.06 -16:05:51.0	-16:05:51.6	0.02400	16.3	16.3	14.67	Ia	-4	PGC 902451	Shappee et al. (2015a)	Shappee et al. (2015b)
ASASSN-15ae		2015-01-01.63	2015-01-01.63 237:46:27.12 +34:25:55.8	+34:25:55.8	3 0.03124	17.4	16.4	4.98	Ia	ņ	2MASX J15510599+3425520	Kiyota et al. (2015a)	Tomasella et al. (2015a)
ASASSN-15aj		2015-01-08.30	2015-01-08.30 163:13:18.91 -32:55:34.9	-32:55:34.9	0.01092	15.0	14.7	6.36	Ia	-3	NGC 3449	Dong et al. (2015b)	Simon et al. (2015)
ASASSN-15ak		2015-01-09.22	3:00:23.18 +26:23:37.3	+26:23:37.3	0.01503	15.1	14.7	3.36 I	[a-91T		UGC 00110	Dong et al. (2015c)	Tomasella et al. (2015a)
ASASSN-15al		2015-01-10.33	74:27:24.44	-21:35:34.1	0.03200	17.0	16.8	7.20	Ia	0	GALEXASC J045749.46	Holoien et al. (2015a)	Fremling et al. (2015a)
ASASSN-15ar		2015-01-13.28	37:05:05.39	+10:23:03.8	3 0.02882	17.6	16.6	21.06	Ia	9-	CGCG 439-010	Kiyota et al. (2015b)	Ochner et al. (2015a)
ASASSN-15as		2015-01-13.44	015-01-13.44 144:49:08.26	+6:25:48.5	0.02800	16.4	16.1	3.40	Ia	-1	SDSS J093916.69+062551.1	Gonzalez et al. (2015)	Morrell et al. (2015a)
ASASSN-15az		2015-01-14.46	015-01-14.46 $167:09:23.98$ $-10:14:57.8$	-10:14:57.8	3 0.02832	16.3	16.3	19.00	Ia	-1	2MASX J11083863-1014456	Brimacombe et al. (2015a)	Ochner et al. (2015a)
ASASSN-15ba		2015-01-15.64	2015-01-15.64 211:13:46.34 +8:55:14.5	+8:55:14.5	0.02313	16.6	15.8	98.0	Ia	5	SDSS J140455.12+085514.0	Conseil et al. (2015a)	Challis et al. (2015a)
ASASSN-15bb		2015-01-16.27	2015-01-16.27 195:16:35.69 -36:36:00.2	-36:36:00.2	0.01587	16.3	16.3	10.24	Π	-2	ESO 381-IG048	Kiyota et al. (2015c)	Milisavljevic et al. (2015)
ASASSN-15bc		2015-01-16.31 61:33:39.60	61:33:39.60	-8:53:08.3	0.03672	17.1	16.9	3.64	Ia	-7	2MASX J04061478-0853112	Brimacombe et al. (2015b)	Zhang & Wang (2015a)
ASASSN-15bd		2015-01-17.63	2015-01-17.63 238:39:34.96 +16:36:38.1	+16:36:38.1	0.00795	16.8	16.0	1.08	IIb		SDSS J155438.39+163637.6	Kiyota et al. (2015d)	Challis et al. (2015b)
ASASSN-15be		2015-01-19.07 43:11:35.84		-34:18:52.5	0.02190	16.4	15.6	7.00	Ia	-10	GALEXASC J025245.83	Brimacombe et al. (2015c)	Morrell et al. (2015b)
ASASSN-15bf		2015-01-19.12 69:40:16.50		-41:37:26.2	0.04853	17.7	16.1	4.77	Ia	œ	2MASX J04384102-4137212	Brimacombe et al. (2015d)	Fremling et al. (2015b)
ASASSN-15bk		2015-01-19.62	1015-01-19.62 236:03:06.44	+11:16:16.4	0.03428	17.2	17.1	66.9	Ia	-1	CGCG 078-056	Kiyota et al. (2015e)	Morrell et al. (2015b)
ASASSN-15bm		2015-01-22.36	226:27:53.71	-5:37:37.1	0.02060	16.6	15.5	0.14	Ia	-10	GALEXASC J150551.56	Fernandez et al. (2015a)	Morrell et al. (2015b)
ASASSN-15bn		2015-01-23.63	238:53:50.24 +66:43:19.3	+66:43:19.3	0.02800	16.7	16.1	7.69	Ia	-2	GALEXASC J155536.57	Brimacombe et al. (2015e)	Zhang & Wang (2015b)
ASASSN-15bo		2015-01-22.58	2015-01-22.58 221:13:48.29 +24:34:43.7	+24:34:43.7	0.03630	17.1	16.1	0.32	Ia	6-	SDSS J144455.21+243443.9	Fernandez et al. (2015b)	Benetti et al. (2015b)
ASASSN-15cb	1	2015-01-21.54	2015-01-21.54 189:57:33.44 +3:47:49.7	+3:47:49.7	0.04004	16.8	16.8	0.51	Ia	-1	VCC 1810	Holoien et al. (2015b)	Nyholm et al. (2015)

This table is available in its entirety in a machine-readable form in the online journal. A portion is shown here for guidance regarding its form and content. "GALEXASC" galaxy names have been abbreviated for space reasons.

"GALEXASC" galaxy names have been abbreviated for space reasons. a IAU name is not provided if one was not given to the supernova. b Right ascension and declination are given in the J2000 epoch.

All magnitudes are V-band magnitudes from ASAS-SN.

Offset indicates the offset of the SN in arcseconds from the coordinates of the host nucleus, taken from NED.

Discovery ages are given in days relative to peak. All ages are approximate and are only listed if a clear age was given in the classification telegram.

Table 2. Non-ASAS-SN Supernovae

	IAU	Discovery					Offset				
SN Name	$Name^a$	Date	RA^b	$\mathrm{Dec.}^{b}$	Redshift	m_{peak}^{c}	Redshift m_{peak}^{c} (arcsec) d	$_{\mathrm{Type}}$	Host Name	Discovered By e Recovered? f	$Recovered?^f$
2015B	2015B	2015-01-05.12 12:54:35.53 -12:34:18.6 0.01544	12:54:35.53	-12:34:18.6	0.01544	15.0	10.20	Ia	NGC 4782	Amateurs	Yes
LSQ15z		2015-01-07.00 13:08:22.48		-8:43:57.8	0.07000	17.0	3.06	Ia	2MASX J13082255-0844002	TSO	No
2015C	2015C	2015-01-07.60	13:18:30.47	-14:36:44.6	0.00964	16.4	12.60	II	IC 4221	ross	No
2015A	2015A	2015-01-09.64	9:41:15.55	35:53:17.4	0.02339	16.6	24.70	Ia	NGC 2955	Amateurs	Yes
PSN J13522411+3941286	I	2015-01-09.90	13:52:24.11	39:41:28.6	0.00722	15.6	18.65	$_{ m IIn}$	NGC 5337	Amateurs	Yes
2015W	2015W	2015-01-12.28	6:57:43.03	13:34:45.7	0.01329	16.2	34.89	п	UGC 03617	TOSS	Yes
2015E	2015E	2015-01-13.42	3:13:35.31	0:15:03.1	0.04145	16.1	1.61	Ia	KUG 0311+000	KISS	No
CSS150120:053013-165338	1	2015-01-20.00	5:30:13.08	-16:53:37.1	0.02000	17.0	N/A	II	None	CRTS	No
PSN J11105565+5322493		2015-01-23.14	11:10:55.65	53:22:49.3	0.00955	17.0	29.15	П	NGC 3549	CRTS	No
PSN J10491665-1938253		2015-02-02.00	10:49:16.65	-19:38:25.3	0.01403	16.8	12.04	IIP	ESO 569-G012	Amateurs	No
2015bh	2015bh	2015-02-07.39	9:09:34.96	33:07:20.4	0.00649	15.4	16.40	IIn/LBV	NGC 2770	CRTS	Yes
2015H	2015H	2015-02-10.54	10:54:42.16	-21:04:13.8	0.01246	16.0	33.11	Ia-02cx	NGC 3464	Amateurs	Yes
PSN J13471211-2422171		2015-02-12.52	13:47:12.11	-24:22:17.1	0.01991	15.1	80.9	Ia	ESO 509-G108	Amateurs	Yes
PSN J10234760+3348477	1	2015-02-13.31	10:23:47.60	33:48:47.7	0.03389	17.0	23.02	IIb	UGC 05623	Amateurs	No
2015U	2015U	2015-02-13.34	7:28:53.87	33:49:10.6	0.01379	14.9	5.92	Ibn	NGC 2388	TOSS	Yes
iP TF15ku	2015bq	2015-02-14.43	12:35:06.37	31:14:35.4	0.02818	16.9	15.00	Ia-91T	KUG 1232+315	PTF	Yes
CSS150214:140955+173155	2015bo 2	2015-02-14.44 14:09:55.13	14:09:55.13	17:31:55.6	0.01620	16.8	59.08	Ia-91bg	NGC 5490	CRTS	Yes
PSN J19235601-5955321		2015-02-16.64 19:23:56.01		-59:55:32.1	0.01308	15.1	18.60	Ia	NGC 6782	Amateurs	No
PSN J20580766-5147074		2015-02-22.13	20:58:07.66	-51:47:07.4	0.01567	16.3	10.20	IIb	FAIRALL 0927	Amateurs	No
015X	2015X	2015-02-23.22	7:16:42.58	29:51:22.7	0.01072	16.0	6.24	п	UGC 03777	TOSS	No

This table is available in its entirety in a machine-readable form in the online journal. A portion is shown here for guidance regarding its form and content.

^a IAU name is not provided if one was not given to the supernova. In some cases the IAU name may also be the primary supernova name.

^b Right ascension and declination are given in the J2000 epoch.

^c All magnitudes are taken from D. W. Bishop's Bright Supernova website, as described in the text, and may be from different filters.

^d Offset indicates the offset of the SN in arcseconds from the coordinates of the host nucleus, taken from NED.

^e "Amateurs" indicates discovery by any number of non-professional astronomers, as described in the text.

^f Indicates whether the supernova was independently recovered in ASAS-SN data or not.

Table 3. ASAS-SN Supernova Host Galaxies

		$_{ m NS}$	$_{ m NS}$	SN Offset												
Galaxy Name	Redshift	Name	$_{\mathrm{Type}}$	(arcsec)	$AV^a m_{NUV}{}^b$	JV^b	m_u^c	m_g^c	m_r^c	m_i^c	m_z^c	m_J^d	$_{p}^{H}m$	$m_{KS}^{d,e}$	m_{W1}	m_{W2}
ESO 325-G045	0.01780	ASASSN-15ab	$_{ m IIn}$	27.03	0.301 16.36 0.02	0.02	I		I	I		14.81 0.08	14.10 0.09	13.95 0.16	13.08 0.03 12.97 0.03	12.97 0.03
PGC 902451	0.02400	ASASSN-15ad	Ia	14.67	0.577							>16.5	>15.7	13.96 0.07* 14.60 0.03 14.64 0.05	14.60 0.03	14.64 0.05
2MASX J15510599+3425520 0.03124	0.03124	ASASSN-15ae	Ia	4.98	0.085 17.62	0.03 17	7.56 0.02 10	3.27 0.00 1	5.83 0.00	5.59 0.00	$17.62\ 0.03\ 17.56\ 0.02\ 16.27\ 0.00\ 15.83\ 0.00\ 15.59\ 0.00\ 15.45\ 0.01\ 15.02\ 0.09$	15.020.09	14.660.16	$14.22 \ 0.15$	14.260.03	14.11 0.04
NGC 3449	0.01092	ASASSN-15aj	Ia	6.36	0.209 16.17 0.03	0.03						9.70 0.02	9.00 0.02	8.70 0.03	9.600.02	9.57 0.02
UGC 00110	0.01503	ASASSN-15ak	Ia-91T	3.6	0.118 17.00	0.01 16	$17.00\ 0.01\ 16.66\ 0.02\ 15.36\ 0.00\ 14.88\ 0.00\ 14.67\ 0.00\ 14.61\ 0.01$	5.36 0.00 1	4.88 0.00	4.67 0.00	14.61 0.01	>16.5	>15.7	13.35 0.07*	13.99 0.03	13.85 0.04
GALEXASC J045749.46	0.03200	ASASSN-15al	Ia	7.2	0.094 18.91 0.07	0.07						>16.5	>15.7	14.71 0.07*	15.350.04	15.08 0.06
CGCG 439-010	0.02882	ASASSN-15ar	Ia	21.06	-0.299							12.330.03	11.660.04	11.30 0.07	12.15 0.02	12.11 0.02
SDSS J093916.69+062551.1	0.02800	ASASSN-15as	Ia	3.4	0.124 21.73	0.14 21	21.73 0.14 21.02 0.23 19.85 0.04 19.61 0.05 19.44 0.06 19.56 0.22	9.85 0.04 1	9.61 0.05	9.44 0.06	19.56 0.22	>16.5	>15.7	>15.6		
2MASX J11083863-1014456	0.02832	ASASSN-15az	Ia	19	0.171 21.80 0.46	0.46						13.760.06	13.03 0.05	12.63 0.10	12.98 0.04 13.02 0.04	13.02 0.04
SDSS J140455.12+085514.0	0.02313	ASASSN-15ba	Ia	98.0	0.070 19.76	0.04 19	$19.76\ 0.04\ 19.19\ 0.10\ 18.04\ 0.02\ 17.59\ 0.02\ 17.36\ 0.02\ 17.21\ 0.06$	8.04 0.02 1	7.59 0.02	7.36 0.02	17.21 0.06	>16.5	>15.7	15.73 0.08*	16.37 0.06 16.14 0.17	16.14 0.17
ESO 381-IG048	0.01587	ASASSN-15bb	Π	10.24	0.130 16.20 0.02	0.02						>16.5	>15.7	12.54 0.06*	13.180.02	12.95 0.03
2MASX J04061478-0853112	0.03672	ASASSN-15bc	Ia	3.64	-0.119							14.020.06	13.36 0.07	13.05 0.11	13.11 0.03	12.95 0.03
SDSS J155438.39+163637.6	0.00795	ASASSN-15bd	$_{ m IIP}$	1.08	0.094	- 17	$17.70\ 0.02\ 16.99\ 0.00\ 16.65\ 0.00\ 16.57\ 0.01\ 16.48\ 0.01$	5.99 0.00 1	6.65 0.00	6.57 0.01	16.48 0.01	>16.5	>15.7	14.09 0.07*	14.73 0.03	14.60 0.05
GALEXASC J025245.83	0.02190	ASASSN-15be	Ia	-	0.054 18.61 0.05	0.05						>16.5	>15.7	14.95 0.07*	15.590.04	15.41 0.07
2MASX J04384102-4137212	0.04853	ASASSN-15bf	Ia	4.77	0.069							13.77 0.06	13.21 0.08	12.99 0.13	12.62 0.09	12.53 0.02
CGCG 078-056	0.03428	ASASSN-15bk	Ia	6.99	0.125 18.23	18.23 0.02 17	$17.30\ 0.02\ 15.80\ 0.00\ 15.02\ 0.00\ 14.61\ 0.00\ 14.27\ 0.01$	5.80 0.00 1	5.02 0.00	4.61 0.00	14.27 0.01	13.450.05	12.73 0.05	12.37 0.09	12.540.02	12.38 0.02
GALEXASC J150551.56	0.02060	ASASSN-15bm	Ia	0.14	0.221 17.87 0.05	0.05						12.920.05	12.35 0.07	11.84 0.09	12.21 0.02	12.20 0.02
GALEXASC J155536.57	0.02800	ASASSN-15bn	Ia	7.69	$0.086\ 18.83\ 0.06$	90.0						>16.5	>15.7	$14.61\ 0.07*$	15.250.03	15.19 0.05
SDSS J144455.21+243443.9	0.03630	ASASSN-15bo	Ia	0.32	$0.116\ 20.67$	0.28 19	$20.67\ 0.28\ 19.73\ 0.05\ 18.70\ 0.01\ 18.28\ 0.01\ 18.05\ 0.01\ 17.86\ 0.03$	8.70 0.01 1	8.28 0.01	8.05 0.01	17.86 0.03	>16.5	>15.7	15.19 0.07*	15.830.04	16.00 0.12
VCC 1810	0.04004	ASASSN-15cb	Ia	0.51	$0.090 \ 17.56 \ 0.01 \ 16.79 \ 0.01 \ 15.64 \ 0.00 \ 15.14 \ 0.00 \ 14.86 \ 0.00 \ 14.67 \ 0.01 \ 13.73 \ 0.06 \ 12.96 \ 0.06$	0.01 16	3.79 0.01 18	5.64 0.00 1	5.14 0.00	4.86 0.00	14.67 0.01	13.73 0.06	12.960.06	12.96 0.12 12.75 0.02 12.56 0.03	12.75 0.02	12.56 0.03

This table is available in its entirety in a machine-readable form in the online journal. A portion is shown here for guidance regarding its form and content. Uncertainty is given for all magnitudes, and in some cases is equal to zero. "GALEXASC" galaxy names have been abbreviated for space reasons.

a Galactic extinction taken from Schlaffy & Finkbeiner (2011).

b No magnitude is listed for those galaxies not detected in GALEX survey data.

c No magnitude is listed for those galaxies not detected in SDSS data or those located outside of the SDSS footprint.

d For those galaxies not detected in SMASS data, we assume an upper limit of the faintest galaxy detected in each band from our sample.

e K_S -band magnitudes marked with a "*" indicate those estimated from the WISE W1-band data, as described in the text.

Table 4. Non-ASAS-SN Supernova Host Galaxies

		$_{ m NS}$	$_{ m N}$	SN Offset											
Galaxy Name	Redshift	Name	$_{\mathrm{Type}}$	$(arcsec)$ $A_V{}^a$	$A_V{}^a m_{NUV}{}^b$	m_u^c	m_g^c	m_r^c	$m_i^{\ c}$	m_z^c	m_J^{d}	$_{p}^{H}m$	$m_{KS}^{d,e}$	m_{W1}	m_{W2}
NGC 4782	0.01544	2015B	Ia	10.20	0.146 16.65 0.01						8.82 0.01	8.10 0.01	7.83 0.02	9.48 0.02	9.54 0.02
2MASX J13082255-0844002	0.07000	LSQ15z	Ia	3.06	0.098 19.57 0.07						15.05 0.09	14.320.10	13.930.15	13.54 0.03	13.16 0.03
IC 4221	0.00964	2015C	П	12.60	0.223 —						11.41 0.03	10.72 0.03	10.48 0.06	11.65 0.02	11.61 0.02
NGC 2955	0.02339	2015A	Ia	24.70	$0.030\ 15.71\ 0.02$	14.69 0.00	$13.22\ 0.00\ 12.60\ 0.00\ 12.19\ 0.00$	12.60 0.00 1		11.89 0.00	11.160.02	10.47 0.04	10.170.03	10.670.02	10.52 0.02
NGC 5337	0.00722	PSN J13522411	$_{ m IIn}$	18.65	0.039 16.47 0.01	14.82 0.01	13.21 0.00	$12.49\ 0.00\ 12.12\ 0.00$		11.81 0.00	10.97 0.02	10.32 0.02	10.07 0.03	11.13 0.02	11.19 0.02
UGC 03617	0.01329	2015W	II	34.89	0.380						14.18 0.05	13.56 0.07	13.480.10	13.69 0.03	13.58 0.03
KUG 0311+000	0.04145	2015E	Ia	1.61	0.229 19.28 0.02	18.21 0.02	$16.82\ 0.00\ 16.15\ 0.00\ 15.77\ 0.00\ 15.47\ 0.01$	16.15 0.00 1	5.77 0.00 1		14.29 0.04	13.59 0.05	13.40 0.07	13.07 0.03	12.93 0.03
None	0.02000	CSS150120:053013	II	N/A	0.193 —						>16.5	>15.7	$15.94 \ 0.15*$	16.58 0.14	16.70 0.35
NGC 3549	0.00955	PSN J11105565	II	29.15	0.035 15.19 0.00	14.61 0.01		12.04 0.00 1	$12.82\ 0.00\ 12.04\ 0.00\ 11.67\ 0.00\ 11.41\ 0.00$		10.150.02	9.450.02	9.180.03	11.450.03	11.51 0.02
ESO 569-G012	0.01403	PSN J10491665	IIP	12.04	0.111 16.79 0.02						10.67 0.02	9.930.02	9.610.03	9.85 0.02	9.69 0.02
NGC 2770	0.00649	2015bh	IIn/LBV	16.40	0.062 14.79 0.01						10.52 0.02	9.810.03	9.57 0.04	11.640.02	11.59 0.02
NGC 3464	0.01246	2015H	Ia-02cx	33.11	0.150 14.99 0.01	15.22 0.01	$13.45\ 0.00\ 12.61\ 0.00\ 12.18\ 0.00$	12.61 0.00	2.18 0.00 1	11.870.00	10.61 0.03	9.89 0.03	9.650.05	11.270.02	11.27 0.02
ESO 509-G108	0.01991	PSN J13471211	Ia	80.9	0.203 19.17 0.10						10.99 0.02	10.29 0.03	$10.03 \ 0.03$	10.44 0.02	10.53 0.02
UGC 05623	0.03389	PSN J10234760	IIb	23.02	0.067	16.88 0.02	15.78 0.00	$15.37\ 0.00\ 15.18\ 0.00$	5.18 0.00 1	15.02 0.01	>16.5	>15.7	13.76 0.07*	14.40 0.03	14.09 0.04
NGC 2388	0.01379	2015U	Ibn	5.92	0.159 18.00 0.03	3 16.21 0.01	14.28 0.00	$13.12\ 0.00\ 12.56\ 0.00$	2.56 0.00 1	12.05 0.00	10.83 0.01	10.03 0.02	9.650.02	9.630.02	9.16 0.02
KUG 1232+315	0.02818	iPTF15ku	Ia-91T	15.00	0.037 18.45 0.00	18.11 0.03	17.01 0.01	16.55 0.01 1	16.31 0.01 1	16.12 0.02	>16.5	>15.7	14.33 0.07*	14.97 0.03	14.72 0.06
NGC 5490	0.01620	CSS150214:140955	Ia-91bg	59.08	0.073 17.92 0.04	14.77 0.01	12.75 0.00	11.91 0.00 1	11.49 0.00 1	11.21 0.00	10.01 0.01	9.30 0.02	9.030.02	9.710.02	9.75 0.02
NGC 6782	0.01308	PSN J19235601	Ia	18.60	0.163 15.48 0.00						$9.90 \ 0.01$	9.210.02	8.96 0.02	9.62 0.02	9.54 0.02
FAIRALL 0927	0.01567	PSN J20580766	IIb	10.20	- 660.0						11.860.03	11.120.04	10.86 0.05	11.080.02	10.85 0.02
UGC 03777	0.01072	2015X	Ξ	6.24	0.162	21 74 0 17	27 74 0 17 20 75 0 07 19 36 0 02 19 05 0 02 18 76 0 05 12 03 0 04	1936002	9 05 0 02 1	8 76 0 05	12.03 0.04	11 33 0 05	11 04 0 07	11 93 0 02	11.86 0.02

This table is available in its entirety in a machine-readable form in the online journal. A portion is shown here for guidance regarding its form and content. Uncertainty is given for all magnitudes, and in some cases is equal to zero. "PSN" and "CSS" supernova names have been abbreviated for space reasons.

^a Galactic extinction taken from Schlafty & Finkbeiner (2011).

No magnitude is listed for those galaxies not detected in GALEX survey data. No magnitude is listed for those galaxies not detected in SDSS data or those located outside of the SDSS footprint. For those galaxies not detected in 2MASS data, we assume an upper limit of the faintest galaxy detected in each band from our sample. K_S -band magnitudes marked with a "*" indicate those estimated from the WISE W1-band data, as described in the text.