

LJMU Research Online

Özaydın, E, Fışkın, R, Uğurlu, Ö and Wang, J

A hybrid model for marine accident analysis based on Bayesian Network (BN) and Association Rule Mining (ARM)

http://researchonline.ljmu.ac.uk/id/eprint/17372/

Article

Citation (please note it is advisable to refer to the publisher's version if you intend to cite from this work)

Özaydın, E, Fışkın, R, Uğurlu, Ö and Wang, J (2022) A hybrid model for marine accident analysis based on Bayesian Network (BN) and Association Rule Mining (ARM). Ocean Engineering, 247. ISSN 0029-8018

LJMU has developed LJMU Research Online for users to access the research output of the University more effectively. Copyright © and Moral Rights for the papers on this site are retained by the individual authors and/or other copyright owners. Users may download and/or print one copy of any article(s) in LJMU Research Online to facilitate their private study or for non-commercial research. You may not engage in further distribution of the material or use it for any profit-making activities or any commercial gain.

The version presented here may differ from the published version or from the version of the record. Please see the repository URL above for details on accessing the published version and note that access may require a subscription.

For more information please contact researchonline@ljmu.ac.uk

http://researchonline.ljmu.ac.uk/

A Hybrid Model for Marine Accident Analysis based on Bayesian Network (BN) and Association Rule Mining (ARM)

Özkan Uğurlu^a (corresponding author), Remzi Fışkın^b, Emre Özaydın^c, Jin Wang^d

^a Faculty of Marine Sciences, Ordu University, Ordu, Turkey, ougurlu@odu.edu.tr, ozkanugurlu24@hotmail.com, 00905058179839, https://orcid.org/0000-0002-3788-1759

^b Faculty of Marine Sciences, Ordu University, Ordu, Turkey, https://orcid.org/0000-0002-5949-0193

^c Abdullah Kanca Vocational School, Karadeniz Technical University, Trabzon, Turkey

^d Liverpool Logistics, Offshore and Marine (LOOM) Research Institute, Liverpool John Moores University, Liverpool, United Kingdom, https://orcid.org/0000-0003-4646-9106

1. Introduction

Modern ships and advanced fishing equipment have transformed fishing into a more practical and faster field of activity (Marchal et al., 2007). Fishing is one of the occupational groups with high risk (Hasselback and Neutel, 1990, IMO, 2020, McGuinness et al., 2013a). It is estimated that over 24,000 fishermen die and approximately 24 million fishermen are injured each year (Fernando and Rubén, 2006). According to FAO (2001), the accident occurring rate in the fishing industry in Australia is 17.7 times higher than other industries. Roberts (2004) stated that the fatal incidents experienced in fishing activities in the UK are twice more than those on commercial vessels. Moreover, Lincoln and Lucas (2010) reported that the fatal occupational accident rate experienced in the fishing industry of the USA is 35 times higher than other occupational groups. The fact that occupational accidents frequently occur on fishing vessels, and with a high mortal accident rate compared to other industries, obliged the International Maritime Organization (IMO) to take strict safety measures on fishing vessels (Uğurlu et al., 2020a). Despite modern-advanced fishing equipment and rigid regulations taken to prevent accidents, accidents in fishing activities still continue.

Case studies investigating accidents occurring on fishing vessels in Poland and the UK have taken their place in the literature as the first scientific research on safety in the fishing industry (Bowdler, 1954, Burns, 1955, Ejsmont, 1958). Following these pioneering studies, the concept of safety in the fishing industry has become a multi-disciplinary field of research and has begun to be widely investigated. Many authors have prepared numerous papers in the last decades on this field. Roberts (2004) examined a total of 616 fatal accidents that occurred on fishing vessels in the UK between 1976 and 1995 and found that 73% (454 accidents) of the accidents occurred during fishing activities. Lucas and Lincoln (2007) concluded that 24% of occupational accidents on fishing vessels in Alaska occurred as a result of man overboard, and these accidents were primarily caused by slipping, losing balance, heavy weather conditions

and alcohol. Petursdottir et al. (2007) examined the fatal accidents that occurred on fishing vessels in Iceland between 1980 and 2005. They found that occupational accidents occurred on fishing vessels were mostly caused by the sinking, man overboard and being hit by an object. Frantzeskou et al. (2012) conducted surveys with 100 fishermen in Greece to determine the health and safety risk of fishing vessels. In this study, the accident exposure rate of the fishermen was found to be 28%; 14% of them stated that they had fallen into the sea at least once. McGuinness et al. (2013a) and McGuinness et al. (2013b) surveyed fatalities and injuries in the commercial fishing fleet of Norway. The results show that there is a considerable reduction in fatalities and injuries number in the fishing fleet of Norway thanks to preventative strategies. Moreover, Domeh et al. (2021) presented a Bayesian Network application for risk assessment of man overboard cases in fishing vessels. "Failed to use fall arrest system" was demonstrated as the main pre-existing condition to cause a man overboard accident. In the effects of accidents perspective, Kaustell et al. (2019) focused on occupational injuries and diseases of fishermen in Finland. Dislocation, sprain and strain were found the most prevalent injury types for Finn fishermen. Furthermore, Soykan et al. (2021) tried to point out the fatality rate of accidents in the fishing industry in Turkey. The fatal accident rate in the fishing industry was determined much higher than in many other industries such as mining, construction and transportation.

Inadequate procedures, work preparation, training and insufficient experience are referred to as potential causes for maritime accidents in the literature (Coraddu et al., 2020; Chang and Lin, 2006; Puisa et al., 2018; Graziano et al., 2016). These phenomena, all of which are human error-based, may also be key factors for fishing vessels. Obeng et al. (2022), for example, revealed that inadequate training and insufficient experience are the risk causal factors for fishing trawlers. Moreover, Lazakis et al. (2014) conducted a comprehensive review of the factors contributing to accidents and near-miss incidents occurring on fishing vessels in the UK. The study concluded that trawlers have more occupational accidents than other fishing vessel types and, the majority (89%) of these occupational accidents were based on human error. Thorvaldsen et al. (2020) focused on the occupational health, safety and work environment of Norwegian fishermen. They demonstrated that the work environment may affect the fishers' health condition with strain and acute injuries being the most common injuries due to a poor working environment.

Consequently, Table 1 summarizes aforementioned studies carried out within the scope of occupational accidents on fishing vessels.

Table 1. Current studies on the analysis of occupational accidents occurred on fishing vessels

Learning lessons from past accidents is critically important for reducing and preventing the occurrence of them (Uğurlu et al., 2015). However, the lack of reliable and valid accident data is a serious limitation to doing so (Pirdavani et al., 2010). Data on occupational accidents is still not reliably reported in most countries around the world (Jacinto and Aspinwall, 2004, Uğurlu et al., 2017). The commercial concern of the ship-owners is thought to be significant in failing to collect the occupational accident reports regularly and systematically (Jensen et al., 2014). The reporting rate of marine accidents is 59% in Norway, 44% in the UK and 90% in Canada (Hassel et al., 2011). According to the study by Thomas and Skjong (2009), only 30% of fire and explosion accidents in chemical tankers are reported. Wang et al. (2005) emphasized that the reporting rate is also limited in fishing vessels activities. Particularly, minor fisher injuries are not reported regularly and reliably (McGuinness et al., 2013b).

Unreported marine accidents are still an important issue for the maritime industry. Conducting studies based on unreported marine accident data enables researchers to reveal the causes of accidents that have not been brought to light, and to strengthen the shortcomings of accident investigations. In this perspective, many studies were conducted based on unreported accidents data (Uğurlu et al., 2017, Hassel et al., 2011, Frantzeskou et al., 2012). Unlike studies in the literature, in this study, unreported occupational accidents that occurred on Turkish fishing vessels were analysed. A two-stage approach combining the Bayesian Network (BN) and Association Rule Mining (ARM) methods, was utilized for the analysis of accidents. As a result of the study, not only the causes of the accidents and the environmental conditions affecting the occurrence of the accidents but also the relationship between them, were examined (via BN). In addition, in this study, the minimum requirements required for the occurrence of occupational accidents on fishing vessels were determined by taking the accident data into consideration (via ARM). This study provides a hybrid model for the analysis of occupational accidents on fishing vessels.

The remaining sections of the paper are structured as follows. Section 2 and Section 3 introduce the modelling theories to be utilized, followed by Section 4, which provides the proposed methodology and its explanation. Experimental results of the methods implemented and discussions with other studies are presented in Section 5. Finally, Section 6 concludes the study including the final evaluation of the results.

2. Bayesian Network

Bayesian Networks (BNs) are widely employed in quantitative risk assessments, especially in non-precision information estimates under uncertainty (Petra et al., 2016, Ni et al., 2016, Li et al., 2014). A BN is a graphical model that encodes probabilistic relationships among a group of variables (Martin et al., 2009, Jensen et al., 2009). In general, a BN consists of two main parts, the graphical part where the nodes and edges are shown, and the quantitative part where the variables are expressed by conditional probability tables (Wang et al., 2013; Cakir et al., 2021). There are 4 types of nodes in a BN: Root node, parent node, child node and result

node (Trucco et al., 2008, Loughney and Wang, 2018). The absence of an edge between two nodes in a network indicates that there is no possible relationship between these variables (Bhattacharya, 2012). There are no restrictions on the number of parent or child nodes that the network may have (Korb and Nicholson, 2004).

Conditional probability logic must be known in order to calculate the probability values of nodes in the BN. They can be expressed by statements such as "B occurs given that A has already occurred" and "given event A, the probability of event B is 'p'", which is denoted by P(A|B) = p. This especially means that if event A occurs and everything other than A is unrelated to event B, then the probability of B is 'p'. Conditional probabilities are part of the joint probability of the intersection of A and B, $P(A \cap B)$.

$$P(A \cap B) = P(B|A) \times P(B) = P(A|B) \times P(A)$$
(1)

Suppose $(B_i, i, \in n)$ is a countable collection of events. Let A be another event and suppose $P(B_i)$ and $P(A|B_i)$ for each $i \in n$ are known. Then the total probability formula is:

$$P(A) = \sum_{i=1}^{n} P(Bi)P(A|Bi)$$
⁽²⁾

There are n number of B events that intersect with the A event; the probability of event Bi given event A is known:

$$P(Bi|A) = \frac{P(A|Bi) \times P(Bi)}{P(A)} \qquad i = 1, 2, 3, \dots, n$$
(3)

3. Association Rule Mining (ARM)

Data mining, whose main purpose is to understand data, is defined as a process of producing knowledge from a large amount of data (Han et al., 2011). There are three main

components of data mining: Clustering, classification and prediction. Extracting knowledge from data is performed depending on these three basic components (Wu et al., 2008). One of the most important and frequently used functions of data mining is ARM. Compared with traditional parametric and non-parametric methods, ARM has a flexible structure. The most advantageous aspects is that it has a simple structure and does not need dependent variables (Győrödi et al., 2004). The disadvantage of the ARM method is that there are irrelevant or unnecessary rules created in high-dimensional data sets. Certain restrictions can be used to filter these rules. The purpose of this filter is to discover important association rules and speed up the search process. The fields where the method is most frequently employed are medicine and health (Nahar et al., 2013), transportation (Changhai and Shenping, 2019, Weng and Li, 2019), and finance (Ho et al., 2012).

The rule structure emerging in ARM can be exemplified as follows. Assuming that the consequent variable is a serious accident, the association rule structure can be formed as: "If $\{Strong_wind = Yes, Lookout_failure = Yes, Operation_error = Yes\} \rightarrow class$ "serious". 'Class' denotes a predetermined target or dependent variable. 'Serious' is the label of a class to which records can be assigned. This rule states that serious accidents may occur as a result of a combination of strong wind, lookout failure and operational errors (Weng and Li, 2019). The mathematical definition of ARM is as follows.

Suppose there are a set of attributes $I = \{a_1, a_2, ..., a_m\}$ and a set of transactions $D = \{t_1, t_2, ..., t_n\}$ called items and dataset, respectively. Each transaction has a unique feature and contains a subset of items $t_i \subset I$ called an itemset. The association rule is an extraction $X \to Y$, where Xand Y are two itemsets, and holds $X \cap Y = \emptyset$. X is called as the antecedent (Left Hand Side (LHS)) and Y is called as the consequent (Right Hand Side (RHS)) (Agrawal and Srikant, 1994). In ARM, there are two metrics that measure the importance and significance of the rules: "support" and "confidence". "Support" defines the number of database records within which the association can be observed (Sinthuja et al., 2017).

$$support (X \to Y) = \frac{XUY}{Total number of transactions in data base}$$
(4)

On the other hand, "confidence" refers to the ratio of all data containing $X \cup Y$ to all data containing X in the dataset, and is defined by Equation (5). "Support (X)" is the number of transactions that contain X. "Support ($X \cup Y$)" is the number of transactions involving X and Y together.

confidence
$$(X \to Y) = \frac{support(X \cup Y)}{support(X)}$$
 (5)

There are many proposed ARM algorithms in the literature. However, the most widely recognized and used ones are Apriori, Predictive Apriori and Tertius. These algorithms have been applied in many studies (Patil et al., 2011, Weng and Li, 2019). Therefore, in this study, the association rules were proposed using a Predictive Apriori algorithm, which is an extended form of the Apriori algorithm, to explore the unreported fishing vessel accidents' contributory factors. The ARM application was performed utilizing the Weka tool, version 3.8.3 (Frank et al., 2016).

The Predictive Apriori algorithm, proposed by Scheffer (2001), is an algorithm extended from the Apriori algorithm. The algorithm is based on the principle of providing the maximum accuracy by evaluating the support and confidence values of the association rules together. Unlike the Apriori algorithm, in the Predictive Apriori algorithm, in order to measure the importance and meaningfulness of association rules, the support and confidence parameters are gathered under a single criterion called predictive accuracy (Mutter et al., 2004). The Predictive Apriori algorithm takes the support value into account in addition to the confidence value in measuring the rules. It uses the Bayesian framework in implementing the algorithm procedure (Nahar et al., 2013). This procedure is described by Scheffer (2001) as follows: "Let D be a database whose individual records r are generated by a static process P, let $[x \rightarrow y]$ be an association rule. The predictive accuracy $c([x \rightarrow y]) = Pr[r \text{ satisfies } y/r \text{ satisfies } x]$ is the conditional probability of $y \subseteq r$ given that $x \subseteq r$ when the distribution of r is governed by P."

The mathematical definition of predictive accuracy is defined by Equation (6) (Scheffer, 2001):

$$E(c(r)|\hat{c}(r), s(X)) = \frac{\int cB[c, s(X)](\hat{c}(X \to Y))\pi(c)dc}{\int B[c, s(X)](\hat{c}(X \to Y))\pi(c)dc}$$
(6)

where $E(c(r)|\hat{c}(r), s(X))$ is the expected predictive accuracy of a rule $r(X \rightarrow Y)$, \hat{c} denotes the confidence, s(X) denotes the support of *X*, *B* refers the binomial distribution, and π defines the prior accuracy.

As a result, considering the above mathematical definition, the relationship between support s(X) and confidence $\hat{c}(X \to Y)$ to represent the predictive accuracy $c(X \to Y)$ of rule $(X \to Y)$ is represented with a three–dimensional diagram illustrated in Figure 1.

Figure 1. Contributions of support s(X) and confidence $\hat{c}(X \to Y)$ to predictive accuracy $c(X \to Y)$ of rule $(X \to Y)$ (Scheffer, 2001)

4. Method

In order to ensure maritime safety and sustainable maritime trade, it is very important for all stakeholders of the industry to carry out studies on unreported marine accidents. Therefore, this study is aimed to collect and analyse the data of unreported occupational accidents that occurred in commercial fishing activities. In this study, occupational accidents on fishing vessels with a full length of 12 meters and over between 2000 and 2018 are investigated. The fishing vessels are limited to trawlers and purse seiners operating in Turkey. It is the responsibility of Turkish Accident Investigation Board (KAIK) to prepare and store accident investigation reports for marine accidents on Turkish flagged vessels. However, the number of accident reports related to fishing vessels in the database is very low. In order to ensure maritime safety and sustainable maritime trade, it is very important for all stakeholders of the industry to carry out studies on unreported marine accidents. Therefore, this study is aimed to collect and analyse the data of unreported occupational accidents that occurred in commercial fishing activities. Accident data was collected through face-to-face interviews with fishermen at the ports where fishery cooperatives are located. As a result of the interviews, a total of 173 unreported occupational accidents are obtained. The accident data collected in this study is related to cases of injuries, disability or deaths. Cases such as ship loss, environmental pollution or ship structural damage are not included in the scope of this study.

This study revealed that Bayesian Network and ARM methods could be used in a hybrid way within the scope of accident analysis. An accident network structure that summarizes occupational accidents in fishing vessels with the Bayesian network approach has been revealed. This network structure allows users to predict the risk of occupational accidents on fishing vessels under variable conditions. With the Predictive Apriori algorithm, the minimum conditions required for occupational accidents to occur on fishing vessels can be determined. The study consists of the following 4 steps.

Step 1: In the first step of the study, a Microsoft Excel based database with data obtained from fishermen is created. In accident investigation studies, data pre-processing is applied to make the data for analysis available before starting the analysis. For this purpose, many researchers identify descriptive information as well as reasons that play a role in the occurrence of accidents. The database contains descriptive information such as operation status, ship type,

hull length, accident consequence, weather and sea condition, the hunting equipment causing the accident, the time of the accident (daylight or night) as well as the causes of the accident.

Step 2: In Reason's Swiss Cheese Model, the events leading to accidents are grouped under two main headings: Latent factors and active failures. Active failures are the visible side of accidents. According to this model, each accident contains active failures, and behind the active failures there are latent factors (Reason, 1990, Uğurlu et al., 2018). In the modified human factor classification system (HFACS-PV) proposed by Uğurlu et al., (2018) for the analysis of marine accidents, it has been observed that marine accidents do not occur only as a result of active failures and latent factors, but also every active failure requires appropriate operational conditions (environmental factors) to result in an accident. Operational conditions are not a pre-condition (latent factor) that leads to unsafe act, but a necessary complementary factor for unsafe act to result in an accident. Each marine accident needs at least one operational condition. Operational conditions include the internal-external operational environment in which the accident occurred, meteorological conditions and malfunctions that prevent ship movement. They proved the validation of this classification (latent factors, active failures, and operational conditions) with 4 studies (Uğurlu et al., 2018, Uğurlu et al., 2020a, Uğurlu et al., 2020b, Sarialioğlu et al., 2020). In this study, the causes of occupational accidents on fishing vessels are categorized by considering this hierarchical structure. At this step of the study, the data obtained in the previous step is thoroughly examined, and active failures, latent factors and environmental factors of accidents are identified. Based on such data, an accident network is created that summarizes the occurrence of occupational accidents on fishing vessels. The BN method is used for the establishment of the accident network. The fact that the BN model does not depend on a single variable and can be made inference for all variables in the network makes it an effective decision-making and analysis tool (Uğurlu et al., 2020b). The relationship between nodes, and conditional probability tables can be established using two main approaches. The first one is based on statistical data obtained from the database and the other one is based on expert opinions. In practice, if needed, these two approaches can be used in a combined way. For example, while numerical parameters can be obtained from a database, the network structure may be created taking the expert opinion into account (Cheng and Greiner, 2001, Pristrom et al., 2016; Uğurlu et al., 2020a, Uğurlu et al., 2020b). In this study, a combined approach is chosen for use. The network structure is established by taking expert opinions into consideration; conditional probability tables are created based on the data obtained from the database. The experts interviewed in this study are knowledgeable in the fields related to maritime, fishing and hunting operations. Explanatory information about the expert group is as follows:

Expert 1: Maritime expert on accident investigation with experience in marine accidents, occupational accidents and fishing vessel accidents - 1 person.

Expert 2: Marine engineer specialized in hunting technologies, design of fishing gear, underwater technologies, and management of fishing vessels - 2 persons.

Expert 3: Marine engineer specialized in fisheries management, fish farming, aquaculture marketing and fishing vessels - 2 persons.

Expert 4: Master mariner with 10 years of experience on fishing vessels - 2 persons

Step 3: In the third step of the study, a total of 3 axiom tests are applied to demonstrate the accuracy of the network (accident network). Axiom tests are used for validation in many BN studies (Pristrom et al., 2016). Sensitivity analysis is performed after proving the validity of the network, as well. With sensitivity analysis, the effect of nodes on accident occurrence can be observed (Uğurlu et al., 2020b). The BN created in this study summarizes the occurrence of occupational accidents on fishing vessels. With this network, accident investigators can predict the occurrence of occupational accidents under changeable conditions (operational conditions, active failures and latent factors). Furthermore, the effect of the measures taken to

prevent accidents on fishing vessels can be observed. In this study, all calculations and analyses are conducted using the software tool named Genie. Genie is selected for use due to its easy and understandable user interface (Fusion, 2017).

Step 4: Marine accidents occur as a result of chain errors. Identifying combinations of factors leading to accidents allows accident investigators to understand how accidents occur (Uğurlu et al., 2015). ARM is a useful method especially in extracting the implicit knowledge within databases and discovering the association rules among a set of variables (Nahar et al., 2013). In this study, the BN method explains the occupational accidents that occur on fishing vessels with the conditional probability approach. The ARM method, on the other hand, defines the minimum conditions required for the occurrence of an occupational accident. Similar to the BN, data pre-processing is also required in ARM. For this purpose, the antecedent and consequent variables to be used in the application should be determined (Agrawal and Srikant, 1994, Sinthuja et al., 2017). In this study, ARM variables are obtained from the accident database created in the first step of the study. The antecedent variables in the ARM method include the operational conditions under which the accident occurred, and the general characteristics of vessels and the demographic profile of seafarers. The consequents, which are called "class" variables, on the other hand, are accident type and accident consequence. These 9 variables used in the ARM application are:

- *I- Education level:* nominal 3 values: uneducated (having no diploma but can read and write), primary education (having primary education diploma), and at least high school education (having at least high school or higher education diploma).
- *II-* Vessel length: nominal 2 values: <24 (under 24 m), ≥24 (greater than or equal to 24 m). *III-* Vessel type: nominal 2 values: trawl, seine.
- *IV- Experience:* nominal -2 values: <10 (under 10 years), ≥ 10 (greater than or equal to 10 years).

- *V- Weather and sea condition:* nominal 2 values: good (4 Beafourt and below), bad (5 Beafourt and above).
- *VI- Day status (Time):* nominal 2 values: daylight (06:00/17:59), night (18:00/05:59).
- VII- Sleeplessness: nominal 2 values: no (at least 8 hours sleep over the last 24 hours), yes (less than 8 hours sleep over the last 24 hours); classified regarding the sleep time duration recommendation report prepared by Hirshkowitz et al. (2015) on behalf of Sleep Foundation of US.
- *VIII- Accident type (class variable):* nominal 3 values: man overboard, hit by an object, and jamming.
- IX- Accident consequence (class variable): nominal 3 values: injury, disabled, dead.

4.1. Occupational Accidents on Fishing Vessels

The most frequently observed occupational accidents on fishing vessels are man overboard (66 accidents), hit by an object (65 accidents) and jamming (42 accidents). 73% of fatal accidents, 83% of disability and 68% of injuries occurred in purse seine (Table 2). The most frequently observed accident category in purse seine vessels is hit by an object, whereas man overboard in trawl vessels. One of the interesting findings of the study is that occupational accidents are concentrated in fishermen with 10 years or more experience (49%). 67% of the accidents are associated with seafarers' lack of sleep which is the main cause of fatigue. 79% of accidents occurred on fishing vessels with a length of 24 meters and over.

Table 2. General distribution of occupational accidents on Turkish fishing vessels.

4.2. Bayesian Network Applications

The BN created in the study consists of 4 levels: Level 1 - latent factors, Level 2 - active failures, Level 3 - operational conditions (environmental factors), and Level 4 - accidents (Figure 2). Each node in the network represents a cause of the accident or an operational condition. The BN (accident network) is created considering the accident data (based on interviews), the way accidents occurred and expert opinions. Table 3 shows the nodes in the BN created in this study with their abbreviations, probability values, parents and child nodes.

Figure 2. Accident network (Bayesian network) structure used in this study

Table 3. Content of the Bayesian network

4.2.1. Factors that Play a Role in the Occurrence of Occupational Accidents on Fishing Vessels

4.2.1.1. Latent Factors

The latent factors are represented in green in the BN (Figure 2). Many researchers emphasize that latent factors in accidents are difficult to identify (Gordon, 1998, Uğurlu et al., 2018). In this study, latent factors are examined at two sub-levels: Pre-conditions for unsafe acts (dark green) and inconveniences (light green) leading to the formation of these preconditions. (Figure 2). Pre-conditions for unsafe acts are examined under 4 nodes as nonconformity in hunting gear, inappropriate personal protective equipment, lack of situational awareness and lack of communication.

Non-conformity in Hunting Equipment: Nowadays, fishing gears have been developed in parallel with technologies (Szczepanek et al., 2018, Uğurlu et al., 2020a). However, these technological developments, which provide great convenience to the employees, bring new risk factors (Kim et al., 2019, Sur and Kim, 2020). Non-conformities in fishing gears (such as

windlass, net, fish pumps, net reels, davit and mast equipment) are considered under this node. There are two parent nodes for this node: Malfunction in the fishing gears and hunting equipment experience (Figure 2).

Inappropriate Personal Protective Equipment: Protective equipment is personal protective safety equipment designed to prevent a hazard in working conditions or to protect the employee in case of danger. These include personal equipment such as hard hats, lifejackets, safety shoes, gloves and seat belts. When the accident is unavoidable (Hollnagel, 2016), protective equipment provides the last barrier, helping mitigate consequences. Parent nodes that play a role in the formation of inappropriate personal protective equipment are protective equipment ergonomics defect (uncomfortable equipment), insufficient training and lack of equipment.

Situational Awareness: Lack of situational awareness affects seafarers' perception of existing risks and may lead to an accident (Sanfilippo, 2017). This may occur as a result of fatigue, alcohol or busyness with another work (Hystad et al., 2017, Last et al., 2017). There are two factors that affect fatigue formation in the BN established in the study. These are excessive workload and sleeplessness.

Communication and Coordination: Lack of communication and coordination on fishing vessels is caused by bad team synergy, hearing barrier and vision barrier. Fishing is teamwork. Disagreements and personal conflicts among the fishermen can cause tensions within the team. This situation, which is called bad team synergy, weakens the communication and coordination among the fishermen. On fishing vessels, main engines, auxiliary engines and fishing gears are the main source of noise. Noise causes temporary hearing loss. This situation in the BN is called as hearing barrier. Obstacles on deck, poor lighting and strong sun rays weaken the vision. This situation in the BN is called as vision barrier.

4.2.1.2. Active Failures

In this study, the events causing the accident are named as active failures. Most accident reports contain detailed information about active failures. Focusing on active failures is the first step to understanding accident occurrences (Uğurlu et al., 2018). Therefore, active failures are the main focus of accident investigations (Li and Harris, 2006). Accident investigators can easily reveal possible latent factors by analysing the active failures in-depth. In this study, non-conformities causing active failures are addressed under the pre-conditions for unsafe acts.

4.2.1.3. Operational Conditions

Accident occurrences are inevitable when active failures are combined with inappropriate operational conditions (Uğurlu et al., 2018). Each accident event involves at least an active failure and an operational condition (Sarialioğlu et al., 2020, Uğurlu et al., 2020). The operational condition is divided into 2 sub-categories as internal and external environment (Uğurlu et al., 2020b). They are shown in blue in the BN. Internal environmental factors are conditions, which can be partially controlled by fishermen. In this study, it is named as an inappropriate operational environment. The preconditions that lead to an inappropriate operational environment are a messy working environment and slippery ground. The presence of fishing gears such as nets and ropes on fishing vessels causes a crowded and mixed working area (Fulmer and Buchholz, 2002). Failure to stack the nets properly after fishing activities and leaving the ropes scattered pose a risk to fishermen. These situations are shown as a messy working environment in the BN. Fishing activities are usually carried out on the deck which is the main location of occupational accidents occurrences onboard (McGuinness et al., 2013b). Seawater spillage, oil spillage and sea creatures create a dangerous working environment for fishermen while working on deck. They are called slippery ground in the BN. External environmental factors are conditions that occur outside the control of fishermen. Weather and sea conditions, and day status are considered as external environmental factors.

4.2.1.4. Result Nodes

The BN in this study has 3 result nodes: Man overboard, hit by an object, and jamming. They are represented by orange in the BN. Table 3 provides explanatory information about the result nodes. The most common causes of man overboard are slippery surface, loss of balance and entanglement in the fishing gear. Being stuck in a rolled rope and catching by a capstan are evaluated as jamming. Hit by an object, on the other hand, is associated with falling of any object, rope breaking and crashing lifting equipment.

4.2.2. Test Case for Bayesian Network

Child node "Fatigue" (Yes/No) is chosen for the calculation example. This node has two parent nodes, namely "Workload" (Excessive/Normal) and "Sleeplessness" (Yes/No) (Figure 3), which are root nodes.

Based on the accident data, the initial (marginal) probability values of these two root nodes are calculated as follows. The "Excessive Workload" is seen in 58 of 173 accidents. Therefore, the initial probability value for the "Excessive" state of the "Workload" node is calculated as 58/173 = 0.3352 (33.52%). The probability value for the "Normal" state is 1-0.3352 = 0.6648 (66.48%). The initial probability value for the "Yes" state of the "Sleeplessness" root node is 32.94% (57/173), and the initial probability value for the "No" state is 67.06% (1-0.3294) (Figure 2).

Figure 3. Bayes network structure for the "Fatigue" node

Table 4. Conditional probability tables for the "Fatigue" node

According to the BN created in the study, there are a total of 4 combinations in which "Fatigue" is "Yes" or "No". The conditional probability values for these 4 combinations are presented in Table 4. Based on these conditions, the posterior probability values for the "Yes"

and "No" states of the "Fatigue" node are calculated as 35% and 65%, respectively. The posterior probability value for the "Yes" state of "Fatigue" is obtained as follows:

$$\begin{split} P(\text{Fatigue}(\text{Yes})) &= [(P(\text{Fatigue}(\text{Yes})|\text{Workload}(\text{Excessive}), \text{Sleeplessness}(\text{Yes})) \times \\ P(\text{Workload}(\text{Excessive})) \times P(\text{Sleeplessness}(\text{Yes}))] + \\ [(P(\text{Fatigue}(\text{Yes})|\text{Workload}(\text{Excessive}), \text{Sleeplessness}(\text{No}))] \times \\ P(\text{Workload}(\text{Excessive}) \times P(\text{Sleeplessness}(\text{No}))] + \\ [(P(\text{Fatigue}(\text{Yes})|\text{Workload}(\text{Normal}), \text{Sleeplessness}(\text{Yes}))] \times \\ P(\text{Workload}(\text{Normal})) \times P(\text{Sleeplessness}(\text{Yes}))] + \\ [(P(\text{Fatigue}(\text{Yes})|\text{Workload}(\text{Normal}), \text{Sleeplessness}(\text{No}))] \times \\ P(\text{Workload}(\text{Normal})) \times P(\text{Sleeplessness}(\text{No}))] \\ &= (0.98 \times 0.34 \times 0.33) + (0.41 \times 0.34 \times 0.67) + (0.58 \times 0.66 \times 0.33) + \\ (0.05 \times 0.66 \times 0.67) \\ &= 0.35 (35\%) \end{split}$$

The posterior probability value for the "No" state of "Fatigue" is:

The nodes in the network and their posterior probability values are shown in Figure 4.

4.2.3. Validation

Axiom tests are conducted to prove the validity of the network established in the study and the conditional probability tables it contains. Axiom tests are widely used by many researchers in Bayesian studies (Uğurlu et al., 2020a, Uğurlu et al., 2020b, Salleh et al., 2017). This study includes 3 axiom tests: Axiom 1, Axiom 2 and Axiom 3 tests.

Figure 4. Nodes in the network and their posterior probabilities

Axiom 1: The increase or decrease in the probability values of each parent node should cause a relative increase or decrease in the child node (Uğurlu et al., 2020a). The "Man Overboard" child node is chosen for the example. The parental nodes of this node are "Operational Environment", "Weather and Sea Condition", "Unsafe Act", and "Day Status" (Figure 4). As a

result of the test, it is observed that the increase (100%) and decrease (100%) of the parental nodes caused an increase and decrease in the child node in the corresponding direction (Table 5). Axiom 1 tests are applied for all nodes and similar results are obtained.

 Table 5. Axiom 1 test results for the "Man Overboard" node.

Axiom 2: The impact of the gradual change in the probability values of each parent node (10%, 20%, 30%, ..., 100%) on the child node is expected to be consistent (Yang et al., 2008). The "Hit by an Object" node is chosen as an example to demonstrate the Axiom 2 test. The parent nodes of this node are "Weather and Sea Conditions", "Unsafe Acts" and "Day Status" (Figure 4). A gradual increase of each of these nodes causes a corresponding increase in the probability of the child node (Figure 5). Similar tests are made for the result nodes of "Man Overboard" and "Jamming" (Figure 6-7). The obtained results satisfy Axiom 2.

Figure 5. Probability changes of the "Hit by an Object" node

Figure 6. Probability changes of the "Man Overboard" node

Figure 7. Probability changes of the "Jamming" node

Axiom 3: The individual effects of parent nodes on child nodes are expected to be less than their combined effects (John et al., 2016). As an example, for Axiom 3, the "Unsafe Act" node is selected. The parent nodes of this node are "Non-conformity in Hunting Equipment", "Personal Protective Equipment", "Situational Awareness" and "Communication and Coordination". When the negative expressions of these parent nodes are made 100% individually, the probability values for the "Yes" state of the "Unsafe Act" node are 051%, 47%, 53% and 50%, respectively. When these four parent nodes' negative statements are made 100% together, it is found that the probability value for the "Yes" state of the "Unsafe

Act" node is 100%. Axiom 3 test is applied to all child and parent nodes. The obtained results are in line with Axiom 3.

4.2.4. Sensitivity Analysis

Sensitivity analysis can be used to identify the most critical nodes in the BN causing system failure. Sensitivity analysis allows researchers to observe the impact of each node on the result nodes (Dai et al., 2019, Wang et al., 2017). In this study, sensitivity analysis is applied for each level of the network. Thus, researchers can observe major vulnerabilities that play a role in the accident occurrence at each level with a view to recommending preventive solutions. In this study, there are 30 nodes in total, excluding the result nodes. The probability values of each node are set first 0 (0%) and then 1 (100%). Thus, the effect of each node on the result nodes is observed. The sensitivity analysis results are illustrated in Figures 8-11.

Figure 8. Sensitivity analysis results for a) "Man Overboard", b) "Hit by an Object", and c) "Jamming"

Figure 9. Sensitivity analysis results for "Pre-condition for Unsafe Acts"

Figure 10. Sensitivity analysis results for "Operational Conditions"

Figure 11. Sensitivity analysis results for "Unsafe Acts"

4.3. ARM Applications

4.3.1. Test Case for Association Rule Mining

In the ARM application, initially, itemsets consisting of one or more items are determined. Then, the frequency of occurrence of the determined itemsets in the dataset is calculated which is defined as the support count (α). The ratio of the support count (α) to the number of data (N) is determined as support (s). *N* denotes the total number of data sets, which refer to a total of 173 unreported occupational accidents, used in the study (*i.e.*, the total number

of rows within historical data). Confidence (c), on the other hand, is the ratio of the total number of $X \cup Y$ itemsets to the total number of data containing the set of X itemset where X is called as the antecedent and Y is called as the consequent. To show the calculation process, a test case is conducted with a sample dataset series from the dataset used in this study. In the test case, "education level, vessel type, weather and sea condition" (antecedent variables (X)) and "accident type" (consequent variable (Y)) are selected. The values of these variables are shown in detail in Step 4 in the method section of the study. The sample dataset for the test case is shown in Table 6.

Table 6. Sample dataset for test case of ARM

Considering Equations (4), (5) and (6), association rules extracted using the Predictive Apriori algorithm can be exemplified as follows:

$$\frac{\text{Sample rule 1:}}{\text{support}} = \frac{\alpha(\{\text{primary education, trawl, man overboard}\})}{(N)} = \frac{2}{7} = 0.28,$$
$$\text{confidence} = \frac{\alpha(\{\text{primary education, trawl, man overboard}\})}{\alpha(\{\text{primary education, trawl}\})} = \frac{2}{2} = 1$$

If {education_level = primary_education \cap vessel_type = trawl} => class man_overboard (support = 0.28, confidence = 1, predictive accuracy = 0.91 (Figure 1)).

Sample rule 2:

$$support = \frac{\alpha(\{good, jamming\})}{(N)} = \frac{2}{7} = 0.29,$$
$$confidence = \frac{\alpha(\{good, jamming\})}{\alpha(\{good\})} = \frac{2}{4} = 0.5$$

If { weather_and_sea_condition = good} => class jamming (support = 0.29, confidence = 0.50, predictive accuracy = 0.46 (Figure 1)).

4.3.2. Application of ARM on Fishing Vessel Accidents Dataset

In this study, two experiments are performed on the dataset set for ARM application. The first experiment revealed the rules considering man overboard, jamming and hit by an object. In the second experiment, the association rules for the accident consequence (injury, dead and disabled) together with the accident type are discovered. The Predictive Apriori algorithm is employed to extract the association rules regarding these consequent variables. Because of the unbalanced distribution of data, nine rules with the highest predictive accuracy level for each consequent variable are selected. The details of these two experiments are given below.

4.3.2.1. Association Rule Mining to Find Out Accident Type Conditions (The First Experiment)

In the first experiment, man overboard, jamming and hit by an object are determined as consequents. Six of the nine rules for the hit by an object class are attributed to the vessel length greater than or equal to 24 m and seine fishing vessels. The result indicates that accidents occurring on large seine type fishing vessels are likely to be due to hit by an object. On the other hand, the ARM results reveal weather and sea condition as a good indicator for accident type. More specifically, jamming and hit by an object are correlated with good weather and sea condition, while man overboard is attributed to bad weather and sea condition All rules based on the accident type created by the Predictive Apriori algorithm are shown in Table 7 in detail.

Table 7. Rule extraction for accident type using the Predictive Apriori algorithm

4.3.2.2. Association Rule Mining to Find Out Accident Consequence Conditions (The Second Experiment)

In the second experiment, injury, dead and disabled are determined as consequents. Predictive Apriori discovered the results for injury, dead and disabled especially for education level. It is revealed that accident risk increases as the education level decreases. Fishermen with at least high school education, for example, are less likely to experience an occupational accident due to man overboard and hit by an object accidents. On the other hand, according to the rules produced by Predictive Apriori, it should be noted that accidents experienced by fishermen with 10 years or more experience are likely to result in fatal accidents due to hit by an object. All rules based on the result created by the Predictive Apriori algorithm are shown in Table 8.

Table 8. Rule extraction for accident consequence using the Predictive Apriori algorithm

5. Result and Discussion

Determining which combinations of factors cause an accident event is a complex problem, especially when it comes to human factors (Coraddu et. al., 2020). Innovative approaches or hybrid models for determining the human factors that contribute to maritime accidents are frequently used within the scope of accident analysis recently. These approaches help us understand the accident occurrences in detail and determine preventive measures to prevent the recurrence of these accidents (Babaleye et al.2020, Navas de Maya et al., 2020, Navas de Maya et al., 2021). Within the scope of maritime accident analysis, many analysis models such as Human Factors Analysis and Classification System (HFACS), BN, Fault Tree Analysis (FTA), Event Tree Analysis (ETA), Cognitive Reliability and Error Analysis Method (CREAM), Hazard & Operability Analysis (HAZOP) have been used in a hybrid way to make in-depth analysis in the literature. Unlike the studies in the literature, BN and ARM methods were used in a way demonstrated in this study. The Bayesian network presented in this study enables both qualitative and quantitative analysis of the factors that lead to the occurrence of occupational accidents on fishing vessels. The Predictive Apriori algorithm, on the other hand, determines the minimum conditions required for the occurrence of occupational accidents on fishing vessels. This study revealed that BN and ARM methods can be used within the scope of accident analysis. The important results of the study are given below.

The data used in this study shows that 71% of occupational accidents occurred on seine vessels and 29% on trawlers, which is not fairly supported by the literature. McGuinness et al. (2013b) and Lazakis et al. (2014) identified the trawler fleet has the highest occupational accidents rates of injury occurrence. The most common occupational accident category on Turkish fishing vessels is man overboard (Table 2). Domeh et al. (2021) also highlighted that man overboard is a major accident scenario for fishing vessels. Furthermore, Abraham (2001) stated that the rate of man overboard in all accidents has 27% in the USA, 27% in Norway, 30% in Denmark and 33% in Iceland. In the report published by MAIB (2008), it was reported that 33% of the fishing vessel accidents that occurred in the UK were man overboard. The rate of man overboard for Turkey in this study was calculated as 38% (Table 2). 32% of the man overboard accidents observed in Turkish fishing vessels resulted in deaths, 65% in injuries, and 3% in being permanently disabled. When the BN sensitivity analysis results were analysed, the factors that play a role in man overboard were found as inappropriate operational environment, bad weather and sea conditions, unsafe acts and day state (night). These results show that operational conditions are a dominant factor in man overboard (Figure 8). Fishing gears, setting and hauling which is the most risky work conducted onboard in fishing vessels (McGuinness et al., 2013b), and the space they occupy on decks, lead to a tight working area (Fulmer and Buchholz, 2002). Failure to stack nets properly in this congested working area, leaving the ropes scattered, and slippery ground cause an inappropriate working area on fishing vessels. The BN and sensitivity analysis results established in the study support this argument (Figure 4 and Figure 10). It was revealed that the most important factor that plays a role in the formation of an inappropriate working area is slippery ground. Fishing activities are usually carried out from the deck. Seawater, oil and sea creatures create a dangerous environment for fishermen working on the deck (ILO, 2014). Especially, wet nets and uncleaned sea creatures caught in the net's eyes pose a great risk in terms of falling into the sea. According to a study by Jensen et al. (2014) in the USA, 30% of the occupational accident that occurred on the fishing vessels resulted in man overboard and the reason for 33% of them is slippery surface. Wang et al. (2005) stated that 2.7% of fishing vessel accidents in the UK were caused by slippery surface. This rate is 12.14% in occupational accidents that occur in Turkish fishing vessels (slippery ground). Preventing accidents caused by slippery surface is possible with the installation of non-slippery deck surfaces and the use of protective equipment. The use of protective equipment can prevent the occurrence of occupational accidents on fishing vessel. It was stated as a common problem during the interviews with fishermen that the structure of the protective equipment is not designed for fishing activities. Many fishermen said that they are not able to perform fishing activities with protective equipment. Protective equipment designed for merchant ships is used on fishing vessels. In the report published by MAIB (2008), it was seen that in only one of the 65 man overboard accidents, the fisherman was wearing a lifejacket. In the study by Lang (2000), many fishermen emphasized that they are reluctant to wear the lifejacket due to impracticality and difficulty in working. Although much protective equipment has proven itself, a study conducted in Sweden notes that the personal protective equipment is not used in the 73% of occupational accidents on fishing vessels (Törner et al., 1995). Similar to the studies in the literature, the results of this study reveal that the protective equipment used on fishing vessels should be designed considering the nature and working environment of the fishing activities. Thus, the risk of accident or the impact of its consequences can be minimized.

The data used in this study also shows that 38% of occupational accidents occurred as a result of hit by an object, 38% man overboard and 24% by jamming. Considering all occupational accident categories, the death rate in the accidents is 27% and the rate of permanently disability is 9%. These results of the study again reveal that the fishing activities are a dangerous occupation, as stated by the studies in the literature (Fulmer and Buchholz, 2002, Håvold, 2010). According to the results of the BN sensitivity analysis, the factors that play a role in the accident formation for hit by an object and jamming were found to be unsafe act, heavy weather and sea conditions and night. Although unsafe act is in three accident categories, it is more significant in hit by an object and jamming accidents (Figure 8). Preconditions playing a role in the occurrence of unsafe act are insufficient situational awareness, non-conformity in hunting equipment, non-ergonomics of personal protective equipment and lack of communication and coordination. (Figure 9). The most important reason for insufficient situational awareness was found as fatigue (Figure 11). Fatigue is one of the accident factors that cause human errors resulting from excessive workload and insomnia (Kurt et al., 2016, Navas de Maya et. al., 2018). In many recent studies, it has been revealed that there is a relationship between maritime accidents and fatigue (De Maya and Kurt, 2020, Fan et al. 2021). Along with the increasing operational demands on ships, the decrease in the number of crew triggers fatigue. Fatigue prevents a job from being carried out safely (Uğurlu et. al., 2021). Many fishing vessel crews have to carry out intense work throughout the season in order to generate income. This intense work tempo causes excessive workload and fatigue. Accidents are inevitable with the effect of fatigue caused by excessive workload and sleeplessness. This issue can be addressed by a quota application to all fishing vessels. A quota application can reduce competition in fishermen, as a result the excessive workload and fatigue caused by sleeplessness will be prevented. Other non-conformities that play a role in the formation of the unsafe act are presented in Figure 11.

BN sensitivity analysis results show that heavy weather and sea conditions are significant in man overboard (38%) and jamming (26%) accidents. Lucas and Lincoln (2007) found that 47% of man overboard accidents that occurred on fishing vessels in Alaska occurred in heavy weather and sea conditions. Fishermen can get information about weather and sea conditions in advance, with today's technology. Nowadays, heavy weather and sea conditions are no longer a fate for seafarers. However, ship owners may prefer to hunt by taking the risk of accident in fishing in such dangerous weather conditions. In the study by Woodley (2000), it is emphasized that the weaknesses in the rules and applications related to fisheries management cause this.

In this study, an ARM method (Predictive Apriori algorithm), which predicts accident type and accident consequences, was employed in order to better understand the cause-effect relationship between antecedent and dependent variables. The ARM application is based on the accident data created in the first step of this study. This database includes antecedent variables such as day status, weather and sea condition and experience (Tables 7 and 8). In this study, the Predictive Apriori algorithm determined the minimum conditions (rules) required for the occurrence of each occupational accident (Table 7). In addition, the Predictive Apriori algorithm created rules by considering results of the accidents as well as the accident category (Table 8). The first 2 rules with the highest accuracy revealed by the Predictive Apriori algorithm for fatal man overboard, hit by an object and jamming (occupational accident types) that occurred on fishing vessels are listed below (Other rules created by the algorithm are presented in Tables 7 and 8 in detail):

Fatal man overboard accident:

Rule 1: If {education level = primary education \cap vessel type = seine \cap weather and sea conditions = bad} => class man overboard (fatal) (98.18%).

Rule 2: If {education level = primary education \cap vessel length = $\geq 24 \cap$ weather and sea conditions = bad \cap day status = night \cap sleeplessness = no} => class man overboard (fatal) (96.47%).

Fatal hit by an object accident:

Rule 1: If {vessel type = seine \cap experience = $\geq 10 \cap$ weather and sea conditions = good \cap day status = daylight \cap sleeplessness = yes} => class hit by an object (fatal) (90.59%).

Rule 2: If {education level = primary education \cap vessel type = seine \cap experience = $\geq 10 \cap$ weather and sea conditions = bad \cap day status = night} => class hit by an object (fatal) (68.92%).

Fatal jamming accident:

Rule 1: *If* {*education level* = *uneducated* \cap *vessel type* = *trawl* \cap *experience* = 10>} => *class jamming (fatal) (93.73%).*

Rule 2: *If* {*education level* = *uneducated* \cap *vessel type* = *trawl* \cap *sleeplessness* = *yes*} => *class jamming (fatal) (93.73%).*

In many accident analyses studies on grounding and sinking of merchant ships, it is emphasized that the lack of education and bad weather conditions are the factors that cause accidents (Uğurlu et al., 2020b). The rules produced by ARM in this study show that there is a similar situation for fatal man overboard accidents on fishing vessels (Rule 1-2). Laasjord (2006) and Laursen et al. (2008) stated that hit by an object is one of the most important causes of deaths in fishing vessels and these accidents mostly occur in trawl vessels. However, in this study, it was revealed that hit by an object is the second most fatal accident type after man overboard accidents, and the accidents of this type were concentrated in seine vessels. In this study, as in studies by Törner et al. (1995), Antoa et al. (2008) and Kaustell et al. (2016), the ARM results determined that jamming accidents are one of the most common accident causes in trawl vessels.

6. Conclusion

Fishing, which is carried out in an environment away from health and rescue services, is inherently difficult and dangerous. Even simple movements in rough seas are difficult and tiring. Fishermen are working between complicated fishing gears in a narrow and moving area in all weather conditions regardless of day and night. This causes the fishing activities to be considered a very dangerous occupation in many countries.

In this study, a hybrid model that can be used in the analysis of occupational accidents on fishing vessels is suggested. A network structure that enables the qualitative and quantitative analysis of occupational accidents on fishing vessels with the Bayesian network method has been put forward and, with the ARM method, on the other hand, the minimum conditions required for the occurrence of these accidents are determined. The BN presented in this study summarizes the occurrence of occupational accidents on fishing vessels. With the conditional probability approach used in the BN, it becomes possible to analyse active failures, latent factors and operational conditions that cause occupational accidents and to observe how these factors affect the occurrence of accidents. In addition, this network allows predicting the occurrence of an accident under changeable conditions. In other words, the network structure allows modelling and evaluation of fishing vessel accident scenarios. For example, changes in situational awareness can be observed in the event of fatigue (yes = 100%) and alcohol use (yes = 100%) for a fisherman. Thus, the impact of situational awareness on the occurrence of an accident genesitient the sea situation, day condition and working area.

In this study, ARM was also applied using the Predictive Apriori algorithm to analyse occupational accidents resulting in deaths, injuries and disability on fishing vessels. The application is based on the descriptive variables of the study (education level, vessel length, *etc.*). Many studies within the scope of accident analysis are conducted by considering the

causes of accidents. In this study, in addition to BN modelling, an analysis of occupational accidents in fishing vessels was carried out with ARM based on descriptive variables of the dataset. The algorithm creates accident occurrence rules by considering the influencing factors affecting accidents. These rules allow for understanding how occupational accidents occur on fishing vessels. Thus, necessary measures can be determined to prevent the occurrence of occupational accidents.

REFERENCES

- Abraham, P. 2001. International comparison of occupational injuries among commercial fishers of selected northern countries and regions. *Barents Newsletter on Occupational Health and Safety*, 4, 24-28.
- Agrawal, R. & Srikant, R. Fast algorithms for mining association rules. Proc. 20th int. conf. very large data bases, VLDB, 1994. 487-499.
- Babaleye, A. O., Kurt, R. E., & Khan, F. 2019. Hierarchical Bayesian model for failure analysis of offshore wells during decommissioning and abandonment processes. *Process Safety and Environmental Protection*, 131, 307-319.
- Bhattacharya, S. 2012. The effectiveness of the ISM Code: A qualitative enquiry. *Marine Policy*, 36, 528-535.
- Bowdler, A. 1954. Medicine in the Fishery Protection Service. *Journal of the Royal Naval Medical Service*, 40, 184-186.
- Burns, J. 1955. Deep Sea Trawling and some of its Medical Problems. *Transactions of the* Association of Industrial Medical Officers, 5, 55-60.
- Cakir, E., Sevgili, C., & Fiskin, R. (2021). An analysis of severity of oil spill caused by vessel accidents. Transportation Research Part D: Transport and Environment, 90, 102662.
- Chang, J.I., Lin, C.-C., 2006. A study of storage tank accidents. J. Loss Prev. Process Ind. 19, 51–59.
- Changhai, H. & Shenping, H. 2019. Factors correlation mining on maritime accidents database using association rule learning algorithm. *Cluster Computing*, 22, 4551-4559.
- Cheng, J. & Greiner, R. Learning bayesian belief network classifiers: Algorithms and system. Conference of the Canadian Society for Computational Studies of Intelligence, 2001. Springer, 141-151.
- Coraddu, A., Oneto, L., de Maya, B. N., & Kurt, R. (2020). Determining the most influential human factors in maritime accidents: A data-driven approach. Ocean Engineering, 211, 107588.
- de Maya, B. N., & Kurt, R. E. 2020. Marine Accident Learning with Fuzzy Cognitive Maps (MALFCMs): A case study on bulk carrier's accident contributors. *Ocean Engineering*, 208, 107197.
- Dai, H., Chen, X., Ye, M., Song, X., Hammond, G., Hu, B. & Zachara, J. M. 2019. Using Bayesian networks for sensitivity analysis of complex biogeochemical models. *Water Resources Research*, 55, 3541-3555.
- Domeh, V., Obeng, F., Khan, F., Bose, N., & Sanli, E. (2021). Risk analysis of man overboard scenario in a small fishing vessel. Ocean Engineering, 229, 108979.

- Ejsmont, W. 1958. The Cases of Illnesses of Deepsea Fishermen on Fishing Waters in 1955. Bulletin of the Institute of Marine and Tropical Medicine, Medical Academy, Gdansk, 9, 181-9.
- Fan S, Zhang J, Blanco-Davis E, Yang Z, Wang J, Yan X. 2018. Effects of seafarers' emotion on human performance using bridge simulation. *Ocean Eng.*, 170:111–119.
- FAO 2001. The State of Food Insecurity in the World. Rome.
- Fernando, P. & Rubén, L. 2006. IMO And The Safety Of Fishing Vessels: Past. Present And Future, 1s.
- Frank, E., Hall, M. A. & Witten, I. H. 2016. The WEKA workbench, Morgan Kaufmann.
- Frantzeskou, E., Kastania, A. N., Riza, E., Jensen, O. C. & Linos, A. 2012. Risk factors for fishermen's health and safety in Greece. *International maritime health*, 63, 155-161.
- Fulmer, S. & Buchholz, B. 2002. Ergonomic exposure case studies in Massachusetts fishing vessels. *American journal of industrial medicine*, 42, 10-18.
- Fusion, B. 2017. GeNIe Modeler user manual Version 2.2.1. Pittsburgh.
- Graziano, A., Teixeira, A.P., Guedes Soares, C., 2016. Classification of human errors in grounding and collision accidents using the TRACEr taxonomy. Saf. Sci. 86, 245–257.
- Gordon, R. P. 1998. The contribution of human factors to accidents in the offshore oil industry. *Reliability Engineering & System Safety*, 61, 95-108.
- Győrödi, C., Győrödi, R. & Holban, S. A comparative study of association rules mining algorithms. SACI 2004, 1st Romanian-Hungarian Joint Symposium on Applied Computational Intelligence, 2004. 213-222.
- Han, J., Pei, J. & Kamber, M. 2011. Data mining: concepts and techniques, Elsevier.
- Hassel, M., Asbjørnslett, B. E. & Hole, L. P. 2011. Underreporting of maritime accidents to vessel accident databases. *Accident Analysis & Prevention*, 43, 2053-2063.
- Hasselback, P. & Neutel, C. I. 1990. Risk for commercial fishing deaths in Canadian Atlantic provinces. *Occupational and Environmental Medicine*, 47, 498-501.
- Håvold, J. I. 2010. Safety culture aboard fishing vessels. Safety science, 48, 1054-1061.
- Hirshkowitz, M., Whiton, K., Albert, S. M., Alessi, C., Bruni, O., Doncarlos, L., Hazen, N., Herman, J., Katz, E. S. & Kheirandish-Gozal, L. 2015. National Sleep Foundation's sleep time duration recommendations: methodology and results summary. *Sleep health*, 1, 40-43.
- Ho, G. T., Ip, W., Wu, C.-H. & Tse, Y. K. 2012. Using a fuzzy association rule mining approach to identify the financial data association. *Expert Systems with Applications*, 39, 9054-9063.
- Hollnagel, E. 2016. Barriers and accident prevention, Routledge.
- Hystad, S., Nielsen, M. & Eid, J. 2017. The impact of sleep quality, fatigue and safety climate on the perceptions of accident risk among seafarers. *European review of applied psychology*, 67, 259-267.
- ILO 2014. Regional Office for Asia and Pasific, Safety and Health, Training Manual for the Commercial Fishing Industry in Thailand. Thailand.
- IMO. 2020. Enhancing fishing vessel safety to save lives [Online]. International Maritime Organisation. Available: http://www.imo.org/en/MediaCentre/HotTopics/Pages/Fishing.aspx [Accessed 10.02.2020].
- Jacinto, C. & Aspinwall, E. 2004. A survey on occupational accidents' reporting and registration systems in the European Union. *Safety Science*, 42, 933-960.
- Jensen, K. L., Toftum, J. & Friis-Hansen, P. 2009. A Bayesian Network approach to the evaluation of building design and its consequences for employee performance and operational costs. *Building and Environment*, 44, 456-462.

- Jensen, O. C., Petursdottir, G., Holmen, I. M., Abrahamsen, A. & Lincoln, J. 2014. A review of fatal accident incidence rate trends in fishing. *International maritime health*, 65, 47-52.
- John, A., Yang, Z., Riahi, R. & Wang, J. 2016. A risk assessment approach to improve the resilience of a seaport system using Bayesian networks. *Ocean Engineering*, 111, 136-147.
- Kaustell, K. O., Mattila, T. E. & Rautiainen, R. H. 2016. Occupational injuries and diseases among commercial fishers in Finland 1996–2015. *International maritime health*, 67, 163-170.
- Kaustell, K. O., Mattila, T. E. & Ahvonen, A. & Rautiainen, R. H. 2016. Occupational injuries and diseases in fish farming in Finland 1996–2015. International maritime health, 70, 47-54.
- Kim, M.-S., Hwang, B.-K. & Chang, H.-Y. 2019. Analysis of the working characteristics of the skipper and risk factors of marine accident in Korea coastal composite fishing vessels. *Journal of the Korean Society of Fisheries and Ocean Technology*, 55, 152-161.
- Korb, K. & Nicholson, A. 2004. Bayesian artificial intelligence. London: Chapman &. HallCRC Press UK.
- Kurt, R. E., Khalid, H., Turan, O., Houben, M., Bos, J., & Helvacioglu, I. H. 2016. Towards human-oriented norms: Considering the effects of noise exposure on board ships. *Ocean Engineering*, 120, 101-107.
- Lang, R. A. J. 2000. Fishing Vessel Safety A Marine Accident Investigator's Perspective. *Proceedings of the International Fishing Industry Safety and Health Conference*. Massachusetts, USA.
- Last, P., Kroker, M. & Linsen, L. 2017. Generating real-time objects for a bridge ship-handling simulator based on automatic identification system data. *Simulation Modelling Practice* and Theory, 72, 69-87.
- Laursen, L. H., Hansen, H. L. & Jensen, O. C. 2008. Fatal occupational accidents in Danish fishing vessels 1989–2005. *International journal of injury control and safety promotion*, 15, 109-117.
- Lazakis, I., Kurt, R. E. & Turan, O. 2014. Contribution of human factors to fishing vessel accidents and near misses in the UK. *Journal of Shipping and Ocean Engineering*, 4, 245-261.
- Li, K. X., Yin, J., Bang, H. S., Yang, Z. & Wang, J. 2014. Bayesian network with quantitative input for maritime risk analysis. *Transportmetrica A: Transport Science*, 10, 89-118.
- Li, W.-C. & Harris, D. 2006. Pilot error and its relationship with higher organizational levels: HFACS analysis of 523 accidents. *Aviation, Space, and Environmental Medicine,* 77, 1056-1061.
- Lincoln, J. M. & Lucas, D. L. 2010. Occupational fatalities in the United States commercial fishing industry, 2000–2009. *Journal of agromedicine*, 15, 343-350.
- Loughney, S. & Wang, J. 2018. Bayesian network modelling of an offshore electrical generation system for applications within an asset integrity case for normally unattended offshore installations. *Proceedings of the Institution of Mechanical Engineers, Part M: Journal of Engineering for the Maritime Environment,* 232, 402-420.
- Lucas, D. L. & Lincoln, J. M. 2007. Fatal falls overboard on commercial fishing vessels in Alaska. *American journal of industrial medicine*, 50, 962-968.
- MAIB. Marine Accident Investigation Branch: Analysis of UK Fishing Vessel Safety 1992-2006. 2008. www.maib.gov.uk/ /publications/safety_studies/fishing_vessel_safety_study.cfm (accessed August, 17, 2011)

- Marchal, P., Andersen, B., Caillart, B., Eigaard, O., Guyader, O., Hovgaard, H., Iriondo, A., Le Fur, F., Sacchi, J. & Santurtún, M. 2007. Impact of technological creep on fishing effort and fishing mortality, for a selection of European fleets. *ICES Journal of Marine Science*, 64, 192-209.
- Martin, J. E., Rivas, T., Matías, J., Taboada, J. & Argüelles, A. 2009. A Bayesian network analysis of workplace accidents caused by falls from a height. *Safety Science*, 47, 206-214.
- McGuinness, E., Aasjord, H. L., Utne, I. B. & Holmen, I. M. 2013a. Fatalities in the Norwegian fishing fleet 1990–2011. *Safety science*, 57, 335-351.
- McGuinness, E., Aasjord, H. L., Utne, I. B., & Holmen, I. M. (2013b). Injuries in the commercial fishing fleet of Norway 2000–2011. Safety Science, 57, 82-99.
- Mutter, S., Hall, M. & Frank, E. Using classification to evaluate the output of confidence-based association rule mining. Australasian Joint Conference on Artificial Intelligence, 2004. Springer, 538-549.
- Nahar, J., Imam, T., Tickle, K. S. & Chen, Y.-P. P. 2013. Association rule mining to detect factors which contribute to heart disease in males and females. *Expert Systems with Applications*, 40, 1086-1093.
- Navas de Maya, B., Kurt, R. E., & Turan, O. 2018. Application of fuzzy cognitive maps to investigate the contributors of maritime collision accidents. Transport Research Arena (TRA) 2018.
- Navas de Maya, B., Arslan, O., Akyuz, E., Kurt, R. E., & Turan, O. 2020. Application of datamining techniques to predict and rank maritime non-conformities in tanker shipping companies using accident inspection reports. *Ships and Offshore Structures*, 1-8.
- Navas de Maya, B., Khalid, H., & Kurt, R. E. 2021. Application of card-sorting approach to classify human factors of past maritime accidents. *Maritime Policy & Management*, 48(1), 75-90.
- Ni, Y.-C., Zhang, F.-L., Lam, H.-F. & Au, S.-K. 2016. Fast Bayesian approach for modal identification using free vibration data, Part II—Posterior uncertainty and application. *Mechanical Systems and Signal Processing*, 70, 221-244.
- Obeng, F., Domeh, V., Khan, F., Bose, N., & Sanli, E. (2022). Capsizing accident scenario model for small fishing trawler. Safety science, 145, 105500.
- Patil, B. M., Joshi, R. C. & Toshniwal, D. 2011. Classification of type-2 diabetic patients by using Apriori and predictive Apriori. *International Journal of Computational Vision* and Robotics, 2, 254-265.
- Petra, N., Petra, C. G., Zhang, Z., Constantinescu, E. M. & Anitescu, M. 2016. A Bayesian approach for parameter estimation with uncertainty for dynamic power systems. *IEEE Transactions on Power Systems*, 32, 2735-2743.
- Petursdottir, G., Hjoervar, T. & Snorrason, H. 2007. Fatal accidents in the Islandic fishing fleet 1980-2005. *International maritime health*, 58, 47-58.
- Pirdavani, A., Brijs, T. & Wets, G. 2010. A multiple criteria decision-making approach for prioritizing accident hotspots in the absence of crash data. *Transport reviews*, 30, 97-113.
- Pristrom, S., Yang, Z., Wang, J. & Yan, X. 2016. A novel flexible model for piracy and robbery assessment of merchant ship operations. *Reliability Engineering & System Safety*, 155, 196-211.
- Puisa, R., Lin, L., Bolbot, V., Vassalos, D., 2018. Unravelling causal factors of maritime incidents and accidents. Saf. Sci. 110, 124–141.
- Roberts, S. E. 2004. Occupational mortality in British commercial fishing, 1976–95. Occupational and environmental medicine, 61, 16-23.

- Salleh, N. H. M., Riahi, R., Yang, Z. & Wang, J. 2017. Predicting a Containership's Arrival Punctuality in Liner Operations by Using a Fuzzy Rule-Based Bayesian Network (FRBBN). *The Asian Journal of Shipping and Logistics*, 33, 95-104.
- Sanfilippo, F. 2017. A multi-sensor fusion framework for improving situational awareness in demanding maritime training. *Reliability Engineering & System Safety*, 161, 12-24.
- Sarialioğlu, S., Uğurlu, Ö., Aydin, M., Vardar, B. & Wang, J. 2020. A hybrid model for human factor analysis on ship's engine room fires: HFACS-FFTA. *Ocean Engineering*, 217.
- Scheffer, T. Finding association rules that trade support optimally against confidence. European conference on principles of data mining and knowledge discovery, 2001. Springer, 424-435.
- Sinthuja, M., Puviarasan, N., & Aruna, P. (2017). Comparative analysis of association rule mining algorithms in mining frequent patterns. *International Journal of Advanced Research in Computer Science*, 8(5), 1839-1846.
- Soykan, O. (2021). An analysis on the statistics of occupational accidents in Turkish fisheries and aquaculture sector; 2013-2019 period. Journal of fisheries and aquatic sciences, 38(4), 533-544.
- Sur, J. M. & Kim, D. J. 2020. Comprehensive risk estimation of maritime accident using fuzzy evaluation method–Focusing on fishing vessel accident in Korean waters. *The Asian Journal of Shipping and Logistics*.
- Szczepanek, M., Rajewski, P. & Barta, D. 2018. Application the Results of Energy Efficiency Audit Planning and Implementation of Fishing Vessels Modernisation. *New Trends in Production Engineering*, 1, 567-572.
- Thomas, M. & Skjong, R. Cost benefit analysis of inert gas systems for chemical and product tankers. International Conference on Offshore Mechanics and Arctic Engineering, 2009. 651-660.
- Thorvaldsen, T., Kongsvik, T., Holmen, I. M., Størkersen, K., Salomonsen, C., Sandsund, M., & Bjelland, H. V. (2020). Occupational health, safety and work environments in Norwegian fish farming-employee perspective. Aquaculture, 524, 735238.
- Törner, M., Karlsson, R., Sæthre, H. & Kadefors, R. 1995. Analysis of serious occupational accidents in Swedish fishery. *Safety Science*, 21, 93-111.
- Trucco, P., Cagno, E., Ruggeri, F. & Grande, O. 2008. A Bayesian Belief Network modelling of organisational factors in risk analysis: A case study in maritime transportation. *Reliability Engineering & System Safety*, 93, 845-856.
- Uğurlu, F., Yildiz, S., Boran, M., Uğurlu, Ö. & Wang, J. 2020a. Analysis of fishing vessel accidents with Bayesian network and Chi-square methods. *Ocean Engineering*, 198, 106956.
- Uğurlu, Ö., Köse, E., Yıldırım, U. & Yüksekyıldız, E. 2015. Marine accident analysis for collision and grounding in oil tanker using FTA method. *Maritime Policy & Management*, 42, 163-185.
- Uğurlu, Ö., Kum, S. & Aydoğdu, Y. V. 2017. Analysis of occupational accidents encountered by deck cadets in maritime transportation. *Maritime Policy & Management*, 44, 304-322.
- Uğurlu, Ö., Yildiz, S., Loughney, S. & Wang, J. 2018. Modified human factor analysis and classification system for passenger vessel accidents (HFACS-PV). *Ocean Engineering*, 161, 47-61.
- Uğurlu, Ö., Yildiz, S., Loughney, S., Wang, J., Kuntchulia, S. & Sharabidze, I. 2020b. Analysing of Collision, Grounding and Sinking Accident Occurring in the Black Sea Utilizing HFACS and Bayesian Networks *Risk Analysis: An International Journal*.
- Uğurlu, Ö., Köse, E., Başar, E., Özkök, M., & Wang, J. (2021). Simulation modelling of chief officers' working hours on short sea shipping. *Ships and Offshore Structures*, 1-9.

- Wang, J., Pillay, A., Kwon, Y., Wall, A. & Loughran, C. 2005. An analysis of fishing vessel accidents. *Accident Analysis & Prevention*, 37, 1019-1024.
- Wang, W., Shen, K., Wang, B., Dong, C., Khan, F. & Wang, Q. 2017. Failure probability analysis of the urban buried gas pipelines using Bayesian networks. *Process Safety and Environmental Protection*, 111, 678-686.
- Wang, Y. F., Xie, M., Chin, K.-S. & Fu, X. J. 2013. Accident analysis model based on Bayesian Network and Evidential Reasoning approach. *Journal of Loss Prevention in the Process Industries*, 26, 10-21.
- Weng, J. & Li, G. 2019. Exploring shipping accident contributory factors using association rules. *Journal of Transportation Safety & Security*, 11, 36-57.
- Wu, X., Kumar, V., Quinlan, J. R., Ghosh, J., Yang, Q., Motoda, H., Mclachlan, G. J., Ng, A., Liu, B. & Philip, S. Y. 2008. Top 10 algorithms in data mining. *Knowledge and information systems*, 14, 1-37.
- Yang, Z., Bonsall, S. & Wang, J. 2008. Fuzzy rule-based Bayesian reasoning approach for prioritization of failures in FMEA. *IEEE Transactions on Reliability*, 57, 517-528.

References	Journal name	Methodology	Investigation area	Time-period	Data source	Data size
Roberts (2004)	Occupational and Environmental Medicine	Descriptive / Explanatory	UK	1976-1995	Registrar General for Shipping and Seamen, MAIB	616
Wang et al. (2005)	Accident Analysis and Prevention	Descriptive / Explanatory	UK	1994-1999	MAIB	370
Lucas and Lincoln (2007)	American Journal of Industrial Medicine	Descriptive / Explanatory	Alaska	1990-2005	Alaska Occupational Injury Surveillance System	71
Petursdottir et al. (2007)	International Maritime Health	Descriptive / Explanatory	Iceland	1980-2005	Statistics Iceland	168
Laursen et al. (2008)	International Journal of Injury Control and Safety Promotion	Linear regression	Denmark	1989-2005	Danish Maritime Authority	114
Allen et al. (2010)	International Maritime Health	Descriptive / Explanatory	UK	-	Questionnaire	81
Roberts et al. (2010)	International Maritime Health	Linear Regression and Spearman's Rank Correlation	UK	1948-2008	MAIB	1039
Frantzeskou et al. (2012)	International Maritime Health	Chi-squared	Greece	-	Questionnaire	100
McGuinness et al. (2013a)	Safety Science	Descriptive / Explanatory	Norway	2000-2011	Norwegian Maritime Authority	2359
McGuinness et al. (2013b)	Safety Science	Descriptive / Explanatory	Norway	1990-2011	Norwegian Maritime Authority	281
Lazakis et al. (2014)	Journal of Shipping and Ocean Engineering	Descriptive / Explanatory	UK	1991-2009	MAIB	2688
Antao et al. (2016)	Safety Science	Descriptive / Explanatory	Portugal	2002-2003	Mutua dos Pescadores	73
Kaustell et al. (2016)	International Maritime Health	Descriptive / Explanatory	Finland	1996-2015	The Farmers' Social Insurance Institution	1954
Kaustell et al. (2019)	International Maritime Health	Descriptive / Explanatory	Finland	1996-2015	Finnish Workers' Compensation Centre	392
Thorvaldsen et al. (2020)	Aquaculture	Frequency Analysis	Norway	-	Questionnaire	447
Soykan et al. (2021)	Journal of Fisheries and Aquatic Sciences	Mann Whitney-U Test	Turkey	2013-2019	Turkish Social Security Institution	2188

Table 1. Current studies on the analysis of occupational accidents on fishing vessels

		Man overboard	Hit by an object	Jamming	Grand total
	Fatal	6	2	5	13
Trawler	Disabled	-	-	3	3
	Injury	17	9	9	35
	Fatal	15	16	2	33
Purse seine	Disabled	2	-	11	13
	Injury	26	38	12	76
Vaccal langth	<24	18	6	12	36
Vessel length	≥24	48	59	30	137
Saa stata	Bad	36	25	12	73
Sea state	Good	30	40	30	100
Day status	Night	52	48	29	129
Day status	Daylight	14	17	13	44
<u>Cleanlagenage</u>	No	29	20	12	61
Sleeplessness	Yes	37	45	30	112
	1-5	20	10	5	35
Experience	6-10	19	23	11	53
-	>10	27	32	26	85

Table 2. General distribution of occupational accidents on Turkish fishing vessels

N	ode category	Name of the node	Abbreviation	Negative expression	Probability (%)	Parent Nodes
		Error in equipment selection	EES	Yes	4	- (Root node)
		Planned maintenance	PM	Postponed	23	- (Root node)
		Overfishing	OF	Yes	13	- (Root node)
		Familiarization	FAM	Insufficient	47	- (Root node)
		Training	Т	Insufficient	47	- (Root node)
		Sleeplessness	S	Yes	33	- (Root node)
		Workload	W	Excessive	34	- (Root node)
	Inconveniences (light	Malfunction in fishing gears	MFE	Yes	15	EES, PM, OF
	green) caused the	Hunting equipment experience	HEE	Bad	49	F, T
	formation of pre-	The number of personal protective equipment	NPPE	Lack	70	- (Root node)
Latent	conditions	The ergonomics of personal protective equipment	EPPE	Bad	80	- (Root node)
failures		Fatigue	FAT	Yes	35	S, W
		Alcohol	ALC	Yes	3	- (Root node)
		Busyness with another work	BAW	Yes	8	- (Root node)
		Team synergy	TS	Bad	1	- (Root node)
		Hearing barrier	HB	Available	7	- (Root node)
		Vision barrier	VB	Available	12	- (Root node)
		Non-conformity in hunting equipment	NCHE	Yes	31	MFE, HEE
	Pre-conditions for	Personal protective equipment	PPE	Inappropriate	82	NPPE, EPPE, T
	unsafe acts	Situational awareness	SA	Insufficient	23	FAT, ALC, BAW
	undure uets	Communication and coordination	CC	Inadequate	13	TS, HB, VB
Active failures	3	Unsafe act	UA	Yes	40	CC, SA, PPE, NCH
	·	Sea water	SW	Available	6	- (Root node)
		Oil	OIL	Available	2	- (Root node)
		Sea creatures	SC	Available	4	- (Root node)
		Slippery ground	SG	Yes	12	SW, OIL, SC
Operational co	onditions	Messy working environment	MWE	Yes	3	- (Root node)
		Operational environment	OE	Inappropriate	13	SG, MWE
		Weather and sea conditions	WSC	Bad	42	- (Root node)
		Day status	DS	Night	75	- (Root node)
		Man overboard	MOB	Yes	46	OE, WSC, UA, DS
Accident type		Hit by an object	HBO	Yes	26	WSC, UA, DS
51		Jamming	J	Yes	30	WSC, UA, DS

Table 3. Content of the Bayesian network

H	Fatigue	Workload	Sleeplessness
Yes	No	w of kload	Sleeplessness
0.98	0.02	Excessive	Yes
0.41	0.59	Excessive	No
0.58	0.42	Normal	Yes
0.05	0.95	Normal	No

Table 4. Conditional probability tables for the "Fatigue" node

Table 5. Axiom 1 test results for the "Man Overboard" node

	Operational environment	Man overboard				
Condition	(inappropriate)	(yes)				
	%	%				
Normal	13	46				
Worst	100	84				
Best	0	40				
	Unsafe act	Man overboard				
Condition	(yes)	(yes)				
	%	%				
Normal	40	46				
Worst	100	62				
Best	0	35				
	Waather and say conditions (had)	Man overboard				
Condition	Weather and sea conditions (bad)	(yes)				
	%	%				
Normal	42	46				
Worst	100	68				
Best	0	30				
	Day status	Man overboard				
Condition	(night)	(yes)				
	%	%				
Normal	75	46				
Worst	100	52				
Best	0	29				

Table 6. Sample datasets for the test case of ARM

Itemset no	Itemset
1	Primary education, trawl, bad, man overboard
2	Uneducated, trawl, good, jamming
3	At least high school, seine, good, jamming
4	Uneducated, trawl, good, hit by an object
5	Primary education, seine, bad, hit by an object
6	Uneducated, trawl, bad, jamming
7	Primary education, trawl, good, man overboard

		Man	over	rboar	rd rul	es (M	1R), J	'amm	ing r	ules ((JR),	Hit b	y an	objec	ct rul	les (O	PR)											
		<i>If</i> {	}	=>c	lass n	ıan o	verb	oard																				
					lass je																							
		<i>If</i> {	}	$\Rightarrow c$	lass h	it by	obje	ct																				
Antecedent variables		MR	JR	OR	MR	JR	OR	MR	JR	OR	MR	JR	OR	MR	JR	OR	MR	JR	OR	MR	JR	OR	MR	JR	OR	MR	JR	OR
	Uneducated		+			+			+			+						+						+			+	
Education level	Primary education	+		+			+				+								+		+	+	+		+			+
	At least high school				+			+		+							+									+		
Vascal langth	(<24)	+	+			+			+					+	+			+						+		+		
Vessel length	(≥24)			+						+			+				+					+			+			
Vessel type Seine Trawl	Seine			+			+				+		+		+	+			+		+							+
	Trawl		+		+			+				+		+						+							+	
Europianaa	(<10)			+		+	+				+	+				+	+		+			+			+	+		+
Experience	(≥10)												+		+					+	+							
Weather and sea	Good		+	+		+	+		+	+								+	+		+	+			+			
conditions	Bad	+											+	+	+								+					
Dara status	Daylight									+						+							+					
Day status	Night				+				+					+	+		+			+	+	+						
<u>Classilassa</u>	Yes						+	+				+	+							+	+			+		+	+	+
Sleeplessness	No										+												+					
	Predictive Accuracy	9.9763	0.9085	0.6084	0.9647	0.9085	0.6084	0.9646	0.9085	0.5993	0.9646	0.9085	0.5836	0.9646	0.8466	0.5719	0.9443	0.6473	0.5719	0.9443	0.5639	0.5719	0.9085	0.5525	0.5639	0.9085	0.5525	0.5629

 Table 7. Rule extraction for accident type using the Predictive Apriori algorithm

		Injur	y rul	es (IR), De	ad ru	les (L	DR), 1	Disab	led ru	les (A	AR)																
		<i>If</i> {	∩	man	overi	board	l or ja	mmir	ig or	hit by	, an o	bject	l => c	lass	injury	,												
		<i>If</i> {	∩	man d	overb	oard	or jai	nmin	g or l	it by	an ol	bject}	=>cl	lass a	lead													
		<i>If</i> {	∩	man e	overb	oard	or jai	nmin	g or l	iit by	an ol	bject}	=> ci	lass a	lisabl	ed												
Antecedent varia	ıbles		Man erbod			'it by a objec		Ja	ummii	ıg	ov	Man erboa			it by d object		Ja	ımmir	ıg	ov	Man verboo			lit by objec		Ja	ammi	ng
		IR	DR	AR	IR	DR	AR	IR	DR	AR	IR	DR	AR	IR	DR	AR	IR	DR	AR	IR	DR	AR	IR	DR	AR	IR	DR	AR
	Uneducated				+				+					+				+									+	
Education level	Primary education	+	+					+			+	+			+				+	+	+		+	+		+		
	At least high school																											
Vessel length	<mark>(<24)</mark> (≥24)				+							+							+		+							+
Vessel type	<mark>Seine</mark> Trawl		+		+	+			+	+	+			+	+			+	+	+						+		+
Experience	(< <mark>10)</mark> (≥10)					+		+	+						+						+		+	+			+	+
Weather and sea					+	+								+					+							+		+
conditions	Bad		+					+		+	+	+			+		+						+	+				
Day status	Daylight Night	+				+				+		+		+	+		+		+					+		+	+	+
Sleeplessness	Yes No		+			+						+					+	+		+	+			+				
	Predictive Accuracy	0.9878	0.9818	ı	0.9854	0.9059	ı	0.9565	0.9373	0.9059	0.9818	0.9766	ı	0.9854	0.6892	I	0.9565	0.9373	0.9059	0.9766	0.9565	I	0.9766	0.6892	I	0.9565	0.9059	0.9059

	C '1 /	• /1	1	• • • • • • •
Table 8. Rule extraction	for accident consec	mence using the	predictive A	nriori algorithm
I doit of itule childenoil	for accracin consec	uchee using the	productive	priori urgoriumi

The algorithm did not generate rules for *disabled* class variable considering hit by an object and man overboard.

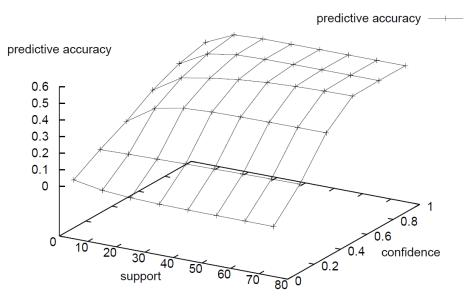


Figure 1. Contributions of support s(X) and confidence $\hat{c}(X \to Y)$ to predictive accuracy $c(X \to Y)$ of rule $(X \to Y)$ (Scheffer, 2001)

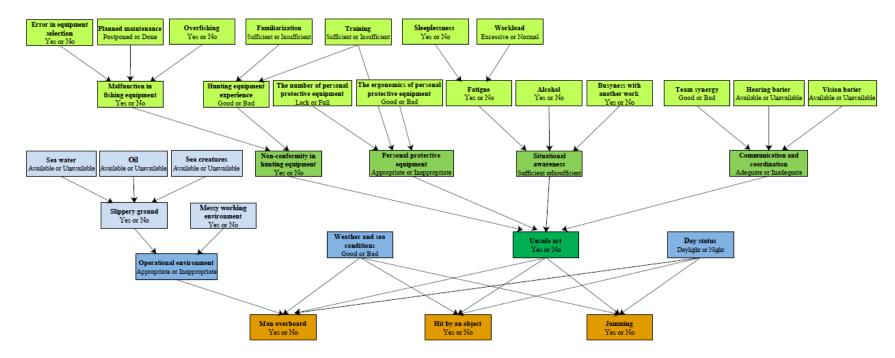


Figure 2. Accident network (Bayesian network) structure used in this study



Figure 3. Bayesian network structure for the "Fatigue" node

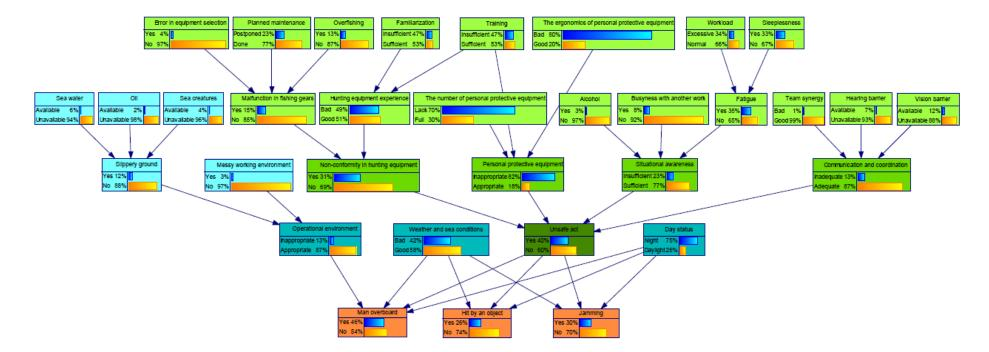


Figure 4. Nodes in the network set up in the study and their posterior probabilities

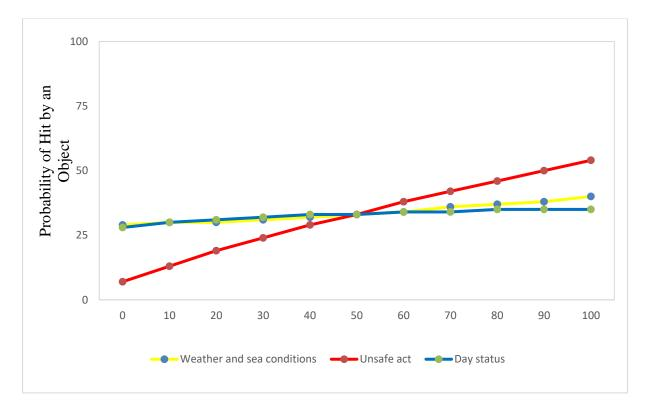


Figure 5. Probability changes of the "Hit by an Object" node

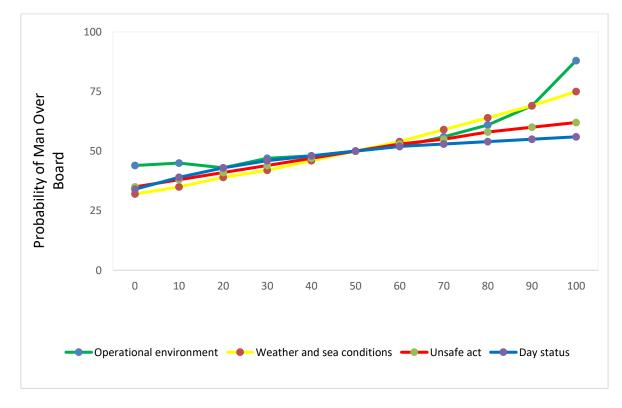


Figure 6. Probability changes of the "Man Overboard" node

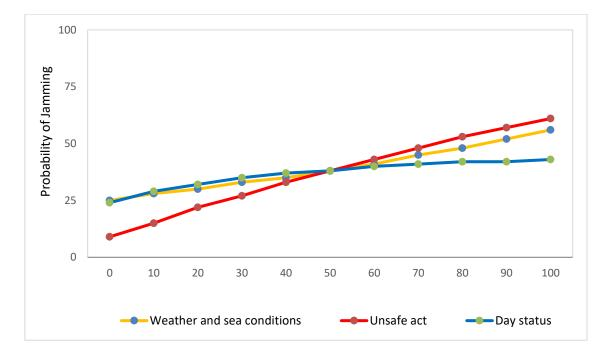


Figure 7. Probability changes of the "Jamming" node

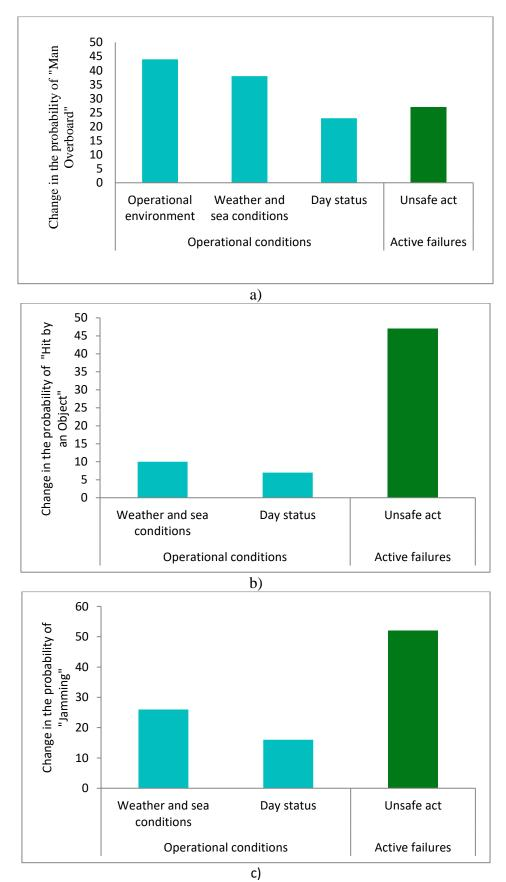


Figure 8. Sensitivity analysis results for a) "Man Overboard", b) "Hit by an Object, and c) "Jamming"

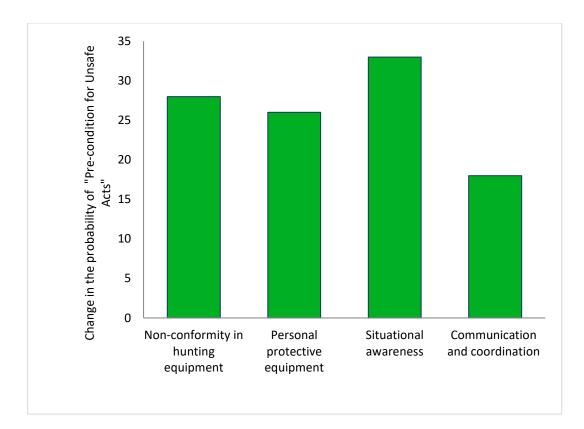


Figure 9. Sensitivity analysis results for "Pre-condition for Unsafe Acts"

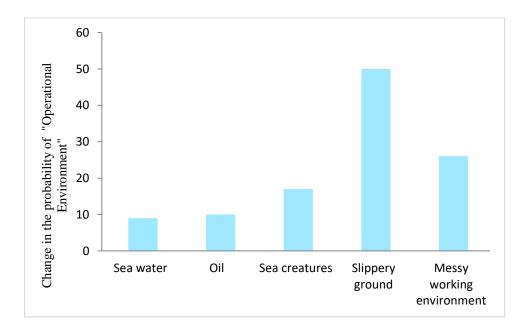


Figure 10. Sensitivity analysis results for "Operational Environment"

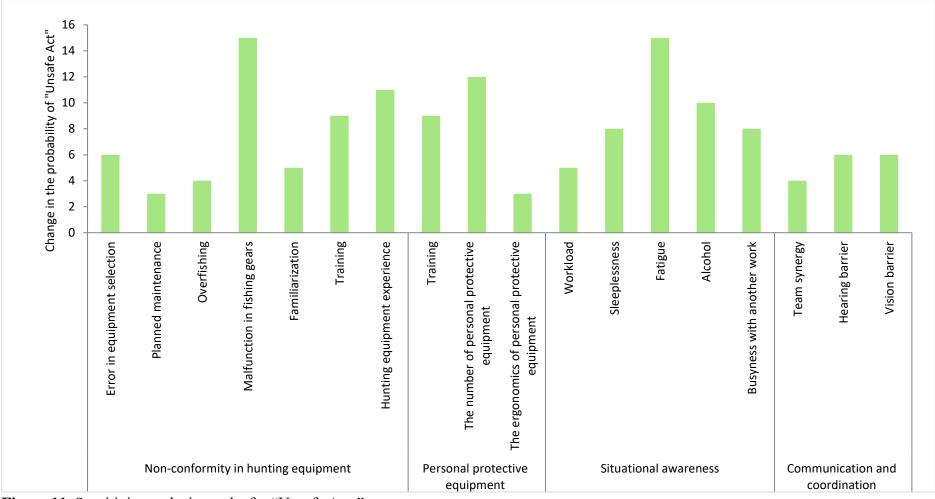


Figure 11. Sensitivity analysis results for "Unsafe Acts"