#### **PAPER • OPEN ACCESS**

# Prediction and Forecasting of Maximum Weather Temperature Using a Linear Autoregressive Model

To cite this article: Salah L. Zubaidi et al 2021 IOP Conf. Ser.: Earth Environ. Sci. 877 012031

View the article online for updates and enhancements.

### You may also like

 A state-informed stimulation approach with real-time estimation of the instantaneous phase of neural oscillations by a Kalman filter

Takayuki Onojima and Keiichi Kitajo

 Increase in random component of heart rate variability coinciding with developmental and degenerative stages of life.

Junichiro Hayano, Kei Ohashi, Yutaka Yoshida et al.

 State of Charge Estimation of Battery Based on a New Equivalent Model Fang Liu, Zhou Li, Wei-xing Su et al.



doi:10.1088/1755-1315/877/1/012031

# Prediction and Forecasting of Maximum Weather Temperature Using a Linear Autoregressive Model

Salah L. Zubaidi<sup>1\*</sup>, Hussein Al-Bugharbee<sup>2</sup>, Khalid Hashim <sup>3,4</sup>, Nabeel Saleem Saad Al-Bdairi <sup>1</sup>, Sabeeh L. Farhan <sup>5,6</sup>, Asad Al Defae<sup>1</sup>, Mohammed J. Jameel<sup>7</sup>

**Abstract.** This paper investigates the autoregressive (AR) model performance in prediction and forecasting the monthly maximum temperature. The temperature recordings are collected over 12 years (i.e., 144 monthly readings). All the data are stationaries, which is converted to be stationary, via obtaining the normal logarithm values. The recordings are then divided into 70% training and 30% testing sample. The training sample is used for determining the structure of the AR model while the testing sample is used for validating the obtained model in forecasting performance. A wide range of model order is selected and the most suitable order is selected in terms of the highest modelling accuracy. The study shows that the monthly maximum temperature can accurately be predicted and forecasted using the AR model.

**Keywords:** Autoregressive Model; Baghdad City; prediction model; temperature.

#### 1. Introduction

Climate change and climate variability are anticipated to cause significant issues for the ecosystem (i.e., increase the temperature in future) [1, 2]. Industrialisation and the massive use of fossil fuels caused an increase the greenhouse gases that led to an increase in the impact of climate change [3, 4]. It has located a substantial impact on the environment of residential area in various places of the world [5-7]. These influences differ concerning the region, the type, and the importance.

The climatic factors have impacted, directly and indirectly, both individuals and their residential environment along different periods [8]. Temperature is considered the most vital climatic factor, which impacts the growth, development and yield of crops [9]. Additionally, the system of dwellings is developed in response to climatic factors [10, 11].

Different regions face a harmful influence of climate change that led to decreasing the quantity [12-16] and quality [17-22] of freshwater resources. High temperatures (i.e., dry day) lead to increase urban water consumption [23]. Additionally, various studies showed that urban water consumption was driven by maximum temperature [24-28].

<sup>&</sup>lt;sup>1</sup> Department of Civil Engineering, College of Engineering, Wasit University, Iraq

<sup>&</sup>lt;sup>2</sup> Department of Mechanical Engineering, College of Engineering, Wasit University, Iraq

<sup>&</sup>lt;sup>3</sup>Department of Civil Engineering, Liverpool John Moores University, UK

<sup>&</sup>lt;sup>4</sup>Department of Environmental Engineering/ University of Babylon, Iraq

<sup>&</sup>lt;sup>5</sup>Department of Architecture, Engineering, College of Engineering, Wasit University, Iraq

<sup>&</sup>lt;sup>6</sup>Architecture, Design and the Built Environment, Nottingham Trent University, UK

<sup>&</sup>lt;sup>7</sup> Center of Computer, University of Anbar, Iraq

<sup>\*</sup> Corresponding author: salahlafta@uowasit.edu.iq

Content from this work may be used under the terms of the Creative Commons Attribution 3.0 licence. Any further distribution of this work must maintain attribution to the author(s) and the title of the work, journal citation and DOI.

doi:10.1088/1755-1315/877/1/012031

In the last few years, precise forecast of temperature is a problem which has attracted the researchers' attention, since it has several various applications in the field such as industry, agriculture or energy. Recently, different models are used in different areas [29-33], and studies forecast the maximum temperature by various techniques [34-36]. The AR model used successfully in different applications [37-39]. In this research, Auto-regressive (AR) model will employ to predict the monthly temperature.

#### 2. Area of study and data set

Iraq is one of the Arab countries that lies in arid to the semi-arid area, and Baghdad is the capital of Iraq and locates in the centre of the country[40]. The weather is wet and cold in winter and dry and hot in summer (i.e., the temperature reaches 45 °C). Iraq faced an acute climate change cased adversely impact the people, residential area, and freshwater sources[41-43]. The historical monthly data if maximum temperature along twelve years (2003-3014) used to build and assess the model.

#### 3. Methodology

The procedure of this research divides into, data pre-processing, and auto-regressive model.

#### 3.1. Data Pre-processing

It has a considerable influence on the accuracy of the forecast techniques. It can be separated here into two phases: normalisation and cleaning. Normalisation time series assistances to decrease the impact of outliers and makes the data to be normal or near-normal distribution [44, 45]. In this research, a natural logarithm is used for normalising the data due to its ability to decrease the influence of multicollinearity among predictor factors[28, 46].

#### 3.2. Auto-Regressive Model (AR)

In autoregressive (AR) model, the output pertaining to a particular variable can be predicted from the past observations of that variable[47]. This model has a linear form. As such, the simplicity of this model coupled with its powerful prediction increases the popularity of this model in different disciplines in which time series data need to be analysed. In water demand forecasting, city engineers and water authorities are working collectively to maintain the balance between the demand and supply of drinking water to residents in their city. Hence, to achieve this goal, a sound statistical method should be used. Accordingly, there is a growing interest in applying autoregressive model in water demand forecasting. The outputs in this model are merely dependent on the previous observations of the same variable [37, 38].

To mathematically formulate autoregressive models, Eq. (1) is used to relate the current observation with the past ones in a linear relationship as illustrated:

$$X_{t} = \theta_{0} + \sum_{i=1}^{p} k_{i} X_{t-1} + \varepsilon_{t}$$

$$\tag{1}$$

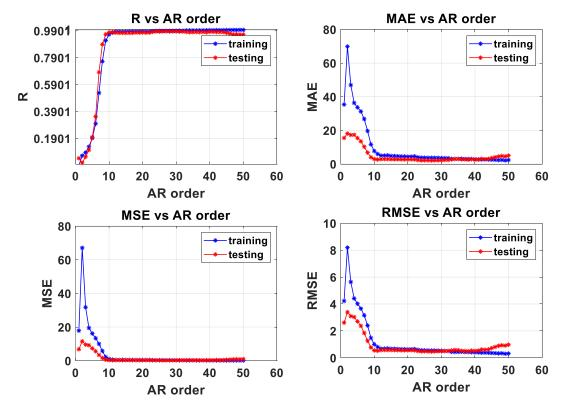
Where;  $X_t$  and  $X_{t-1}$  are the observations in periods t and t-1, p is the order of the AR model considered,  $k_i$  is the autoregressive parameters,  $\theta_0$  is the constant term, and  $\varepsilon_t$  is the disturbance term for period t. A least-square algorithm using MATLAB is utilized to accurately predict the unknown coefficients in the AR model.

#### 4. Results and discussion

Data were normalised, cleaned and divided into two sets training (70%) and testing (30%). Figure 1 shows various model goodness of fit for both training and testing sample. These models of fitness are

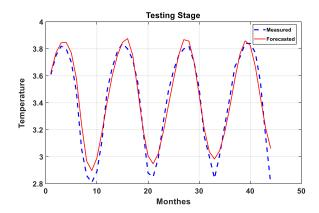
doi:10.1088/1755-1315/877/1/012031

obtained in different model order. As it was mentioned earlier that the training sample was used for obtaining the AR model coefficients while the testing sample is used for evaluating the forecasting capability of the model. The model goodness of fit contains coefficients of regression(R), mean absolute error (MAE), mean square error (MSE), and root mean square error (RMSE). From all the curves of the model goodness of fit, it is clear that the best model order is 10.



**Figure 1.** Assess the performance of the AR model by four goodness of fit.

Additionally, the graphical test is used to examine the performance of AR model. Figure 2 visualises the model forecasting performance. It shows the real measure temperature as well as the forecasted ones in the testing stage.



doi:10.1088/1755-1315/877/1/012031

Figure 2. Measured and forecasted temperature.

Moreover, coefficient of determination is employed to assess the performance of AR model to forecast the monthly temperature. Figure 3 shows that the value of  $R^2$  is 0.96, which means that the performance of AR model is good according to the Dawson et al., [48].

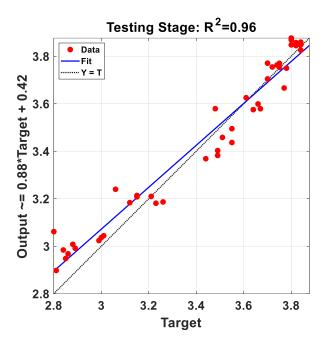


Figure 3. AR model performance.

Based on the above statistical tests, it reveals that this methodology is able to forecast the maximum temperature.

#### 5. Conclusion

This research examines the performance of a method to predict and simulate the monthly maximum temperature. Monthly time series of historical maximum temperature for Baghdad City along twelve years (2003-2014) were used for building and assessing the suggested practice. The method contains data pre-processing and AR model. Data were divided into training (70%) and testing (30%). Different statistical tests were used to examine the methodology. The results show that the methodology forecast the data with good accuracy in the testing stage with R<sup>2</sup> equal to 0.96. Extra research should be conducted concerning forecast maximum temperature for the rest cities in Iraq.

### References

- [1] Zubaidi S L, Hashim K, Ethaib S, Al-Bdairi N S S, Al-Bugharbee H and Gharghan S K 2020 A novel methodology to predict monthly municipal water demand based on weather variables scenario *Journal of King Saud University Engineering Sciences* 1-7
- [2] Mohammed R and Scholz M 2019 Climate variability impact on the spatiotemporal characteristics of drought and Aridityin arid and semi-arid regions *Water Resources Management* **33** 5015-33

doi:10.1088/1755-1315/877/1/012031

- [3] Salman S A, Shahid S, Ismail T, Ahmed K and Wang X-J 2018 Selection of climate models for projection of spatiotemporal changes in temperature of Iraq with uncertainties *Atmospheric Research* **213** 509-22
- [4] Zubaidi S L, Abdulkareem I H, Hashim K, Al-Bugharbee H, Ridha H M, Gharghan S K, Al-Qaim F F, Muradov M, Kot P and Al-Khaddar R 2020 Hybridised Artificial Neural Network Model with Slime Mould Algorithm: A Novel Methodology for Prediction of Urban Stochastic Water Demand *Water* 12 1-18
- [5] Jasim I A, Farhan S L, Al-Maliki L A and AL-Mamoori S K 2021 Climatic Treatments for Housing in the Traditional Holy Cities: A Comparison between Najaf and Yazd Cities. In: *IOP Conference Series: Earth and Environmental Science*: IOP Publishing) pp 1-10
- [6] Farhan S L and Nasar Z A 2020 Urban identity in the holy cities of Iraq: Analysis of architectural design trends in the city of Karbala *Journal of Urban Regeneration and Renewal* 14 210-22
- [7] Farhan S, Akef V, Antón D, Hashim K and Zubaidi S 2021 Factors influencing the transformation of Iraqi holy cities: the case of Al-Najaf *Przegląd Naukowy Inżynieria i Kształtowanie Środowiska* **30** 365-75
- [8] Zubaidi S L, Kot P, Hashim K, Alkhaddar R, Abdellatif M and Muhsin Y R 2019 Using LARS –WG model for prediction of temperature in Columbia City, USA. In: *IOP Conference Series: Materials Science and Engineering,* (Najaf, Iraq: Materials Science and Engineering. IOP) pp 1-9
- [9] Kadiyala M D, Nedumaran S, Singh P, S C, Irshad M A and Bantilan M C 2015 An integrated crop model and GIS decision support system for assisting agronomic decision making under climate change *Science of the Total Environment* **521-522** 123-34
- [10] Farhan S L, Jasim I A and Al-Mamoori S K 2019 The Transformation of The City of Najaf, Iraq: Analysis, Reality and Future Prospects *Journal of Urban Regeneration and Renewal* 13 1-12
- [11] Farhan S, Akef V and Nasar Z 2020 The transformation of the inherited historical urban and architectural characteristics of Al-Najaf's Old City and possible preservation insights *Frontiers* of Architectural Research 1-17
- [12] Mohammed R, Scholz M, Nanekely M, Mokhtari Y and assessment r 2018 Assessment of models predicting anthropogenic interventions and climate variability on surface runoff of the Lower Zab River Stochastic Environmental Research and Risk Assessment 32 223-40
- [13] Mohammed R and Scholz M 2018 Flow–duration curve integration into digital filtering algorithms for simulating climate variability based on river baseflow *Hydrological Sciences Journal* **63** 1558-73
- [14] Hashim K S, Kot P, Zubaidi S L, Alwash R, Al Khaddar R, Shaw A, Al-Jumeily D and Aljefery M H 2020 Energy Efficient Electrocoagulation Using Baffle-Plates Electrodes for Efficient Escherichia Coli Removal from Wastewater *Journal of Water Process Engineering* 33 1-7
- [15] Hashim K S, Hussein A H, Zubaidi S L, Kot P, Kraidi L, Alkhaddar R, Shaw A and Alwash R 2019 Effect of Initial Ph Value on The Removal of Reactive Black Dye from Water by Electrocoagulation (EC) Method *Journal of Physics: Conference Series* 1294 1-6
- [16] Ethaib S and Zubaidi S L 2020 Removal of Methylene Blue Dye from Aqueous Solution Using Kaolin. In: *IOP Conference Series: Materials Science and Engineering*, (Nasiriyah, Iraq: IOP) pp 1-7
- [17] Al-Marri S, AlQuzweeni S S, Hashim K S, AlKhaddar R, Kot P, AlKizwini R S, Zubaidi S L and Al-Khafaji Z S 2020 Ultrasonic-Electrocoagulation method for nitrate removal from water. In: *IOP Conference Series: Materials Science and Engineering*, (Najaf, Iraq: IOP) pp 1-9

doi:10.1088/1755-1315/877/1/012031

- [18] Alnaimi H, Idan I J, Al-Janabi A, Hashim K S, Gkantou M, Zubaidi S L, Kot P and Muradov M 2020 Ultrasonic-electrochemical treatment for effluents of concrete plants. In: *IOP Conference Series: Materials Science and Engineering*, (Najaf, Iraq: IOP) pp 1-10
- [19] Alyafei A, AlKizwini R S, Hashim K S, Yeboah D, Gkantou M, Al Khaddar R, Al-Faluji D and Zubaidi S L 2020 Treatment of effluents of construction industry using a combined filtration-electrocoagulation method. In: *IOP Conference Series: Materials Science and Engineering*, (Najaf, Iraq: IOP) pp 1-8
- [20] Ethaib S, Omar R, Kamal S M M, Awang Biak D R and Zubaidi S L 2020 Microwave-Assisted Pyrolysis of Biomass Waste: A Mini Review *Processes* 8
- [21] Ethaib S, Omar R, Kamal S M M, Awang Biak D R and Zubaidi S L 2020 Toward Sustainable Processes of Pretreatment Technologies of Lignocellulosic Biomass for Enzymatic Production of Biofuels and Chemicals: A Review *BioResources* **15** 10063-88
- [22] Hashim K S, Ewadh H M, Muhsin A A, Zubaidi S L, Kot P, Muradov M, Aljefery M and Al-Khaddar R 2020 Phosphate removal from water using bottom ash: Adsorption performance, coexisting anions and modelling studies *Water Science and Technology* **3** 1-17
- [23] Zubaidi S L, Ortega-Martorell S, Kot P, Alkhaddar R M, Abdellatif M, Gharghan S K, Ahmed M S and Hashim K 2020 A Method for Predicting Long-Term Municipal Water Demands Under Climate Change *Water Resources Management* **34** 1265-79
- [24] Adamowski J, Fung Chan H, Prasher S O, Ozga-Zielinski B and Sliusarieva A 2012 Comparison of multiple linear and nonlinear regression, autoregressive integrated moving average, artificial neural network, and wavelet artificial neural network methods for urban water demand forecasting in Montreal, Canada *Water Resources Research* 48 1-14
- [25] Zubaidi S L, Dooley J, Alkhaddar R M, Abdellatif M, Al-Bugharbee H and Ortega-Martorell S 2018 A Novel approach for predicting monthly water demand by combining singular spectrum analysis with neural networks *Journal of Hydrology* **561** 136-45
- [26] Zubaidi S L, Gharghan S K, Dooley J, Alkhaddar R M and Abdellatif M 2018 Short-Term Urban Water Demand Prediction Considering Weather Factors *Water Resources Management* 32 4527-42
- [27] Rasifaghihi N, Li S S and Haghighat F 2020 Forecast of urban water consumption under the impact of climate change *Sustainable Cities and Society* **52**
- [28] Zubaidi S L, Ortega-Martorell S, Al-Bugharbee H, Olier I, Hashim K S, Gharghan S K, Kot P and Alkhaddar R M 2020 Urban Water Demand Prediction for a City That Suffers from Climate Change and Population Growth: Gauteng Province Case Study *Water* 12 1-17
- [29] Aljaaf A J, Van Tonder L, Mallucci C, Al-Jumeily D, Hussain A and Alloghani M 2019 Patients Attitude to Technology *Journal of medical systems* **43** 1-7
- [30] Aljaaf A J, Mohsin T M, Al-Jumeily D and Alloghani M 2021 A fusion of data science and feed-forward neural network-based modelling of COVID-19 outbreak forecasting in IRAQ *Journal of Biomedical Informatics* 118 1-8
- [31] Al-Bugharbee H, Abolfathi A and Trendafilova I 2018 Vibration-Based Damage Detection of Structural Joints in Presence of Uncertainty *MATEC Web of Conferences* **148** 1-6
- [32] Bugharbee H A and Trendafilova I 2018 A New Methodology for Fault Detection in Rolling Element Bearings Using Singular Spectrum Analysis *MATEC Web of Conferences* **148** 1-5
- [33] Garcia D, Trendafilova I and Al-Bugharbee H 2014 Vibration-based health monitoring approach for composite structures using multivariate statistical analysis. In: *EWSHM-7th European workshop on structural health monitoring,* (France, Nantes: hal-01022019) pp 1743-50
- [34] Cobaner M, Citakoglu H, Kisi O and Haktanir T 2014 Estimation of mean monthly air temperatures in Turkey *Computers and Electronics in Agriculture* **109** 71-9
- [35] Appelhans T, Mwangomo E, Hardy D R, Hemp A and Nauss T 2015 Evaluating machine learning approaches for the interpolation of monthly air temperature at Mt. Kilimanjaro, Tanzania *Spatial Statistics* **14** 91-113

doi:10.1088/1755-1315/877/1/012031

- [36] Salcedo-Sanz S, Deo R C, Carro-Calvo L and Saavedra-Moreno B 2015 Monthly prediction of air temperature in Australia and New Zealand with machine learning algorithms Theoretical and Applied Climatology 125 13-25
- [37] Al-Bugharbee H and Trendafilova I 2015 Autoregressive Modelling for Rolling Element Bearing Fault Diagnosis *Journal of Physics: Conference Series* **628** 1-8
- [38] Al-Bugharbee H and Trendafilova I 2016 A Fault Diagnosis Methodology for Rolling Element Bearings Based on Advanced Signal Pretreatment And Autoregressive Modelling *Journal of Sound and Vibration* **369** 246-65
- [39] Zubaidi S L, Kot P, Alkhaddar R M, Abdellatif M and Al-Bugharbee H 2018 Short-Term Water Demand Prediction in Residential Complexes: Case Study in Columbia City, USA. In: 11th International Conference on Developments in eSystems Engineering (DeSE), (Cambridge, United Kingdom: 11th International Conference on Developments in eSystems Engineering (DeSE). IEEE) pp 31-5
- [40] Zubaidi S L, Al-Bugharbee H, Muhsen Y R, Hashim K, Alkhaddar R M and Hmeesh W H 2019 The Prediction of Municipal Water Demand in Iraq: A Case Study of Baghdad Governorate. In: *12th International Conference on Developments in eSystems Engineering (DeSE)*, (Kazan, Russia: 12th International Conference on Developments in eSystems Engineering (DeSE). IEEE) pp 274-7
- [41] Farhan S L, Hashim I A J and Naji A A 2019 The Sustainable House: Comparative Analysis of Houses in Al Kut Neighborhoods-Iraq. In: 2019 12th International Conference on Developments in eSystems Engineering (DeSE), (Kazan, Russia: IEEE) pp 1031-6
- [42] Al-Maliki L A, Farhan S L, Jasim I A, Al-Mamoori S K and Al-Ansari N 2021 Perceptions about water pollution among university students: A case study from Iraq *Cogent Engineering* 8 1895473
- [43] Zubaidi S L, Al-Bugharbee H, Muhsin Y R, Hashim K and Alkhaddar R 2020 Forecasting of monthly stochastic signal of urban water demand: Baghdad as a case study. In: *IOP Conference Series: Materials Science and Engineering*, (Najaf, Iraq: IOP) pp 1-7
- [44] Tabachnick B G and Fidell L S 2013 *Using Multivariate Statistics* vol sixth ed (United States of America: Pearson Education, Inc)
- [45] Pallant J 2016 SPSS Survival Manual: A step by step guide to data analysis using IBM SPSS: Open University Press/McGraw-Hill)
- [46] Zubaidi S L, Al-Bugharbee H, Ortega-Martorell S, Gharghan S K, Olier I, Hashim K S, Al-Bdairi N S S and Kot P 2020 A Novel Methodology for Prediction Urban Water Demand by Wavelet Denoising and Adaptive Neuro-Fuzzy Inference System Approach *Water* 12 1-17
- [47] Al-Bugharbee H and Trendafilova I 2014 Fault diagnosis in roller element bearings by using a linear autoregressive model. In: *the 26th International Conference on Noise and Vibration Engineering*, (Belgium, Leuven: Katholieke Universiteit Leuven) pp 2765-76
- [48] Dawson C W, Abrahart R J and See L M 2007 HydroTest: A web-based toolbox of evaluation metrics for the standardised assessment of hydrological forecasts *Environmental Modelling & Software* 22 1034-52