

LJMU Research Online

Copperwheat, CM, Cropper, M, Soria, R and Wu, KW

Optical and infrared signatures of ultra-luminous X-ray sources

http://researchonline.ljmu.ac.uk/id/eprint/11035/

Article

Citation (please note it is advisable to refer to the publisher's version if you intend to cite from this work)

Copperwheat, CM, Cropper, M, Soria, R and Wu, KW (2005) Optical and infrared signatures of ultra-luminous X-ray sources. Monthly Notices of the Royal Astronomical Society, 362 (1). pp. 79-88. ISSN 0035-8711

LJMU has developed LJMU Research Online for users to access the research output of the University more effectively. Copyright © and Moral Rights for the papers on this site are retained by the individual authors and/or other copyright owners. Users may download and/or print one copy of any article(s) in LJMU Research Online to facilitate their private study or for non-commercial research. You may not engage in further distribution of the material or use it for any profit-making activities or any commercial gain.

The version presented here may differ from the published version or from the version of the record. Please see the repository URL above for details on accessing the published version and note that access may require a subscription.

For more information please contact researchonline@limu.ac.uk

Optical and infrared signatures of ultra-luminous X-ray sources

Christopher Copperwheat,^{1★} Mark Cropper,¹ Roberto Soria^{1,2} and Kinwah Wu¹

¹Mullard Space Science Laboratory, University College London, Holmbury St Mary, Dorking, Surrey RH5 6NT

Accepted 2005 May 10. Received 2005 April 22; in original form 2004 December 17

ABSTRACT

We have constructed a model to describe the optical emission from ultra-luminous X-ray sources (ULXs). We assume a binary model with a black hole accreting matter from a Roche lobe filling companion star. We consider the effects of radiative transport and radiative equilibrium in the irradiated surfaces of both the star and a thin accretion disc. We have developed this model as a tool with which to positively identify the optical counterparts of ULXs, and subsequently derive parameters such as the black hole mass and the luminosity class and spectral type of the counterpart. We examine the dependence of the optical emission on these and other variables. We extend our model to examine the magnitude variation at infrared wavelengths, and we find that observations at these wavelengths may have more diagnostic power than in the optical. We apply our model to existing *HST* observations of the candidates for the optical counterpart of ULX X-7 in NGC 4559. All candidates could be consistent with an irradiated star alone, but we find that a number of them are too faint to fit with an irradiated star and disc together. Were one of these the optical counterpart to X-7, it would display a significant temporal variation.

Key words: accretion, accretion discs – black hole physics – X-rays: galaxies – X-rays: stars.

1 INTRODUCTION

The presence of point-like, non-nuclear and extremely luminous X-ray sources in local galaxies has been recognized for some time (Fabbiano & White 2003; Swartz et al. 2004). These ultra-luminous X-ray sources (ULXs) can have luminosities of $\sim 10^{40}$ erg s⁻¹, and their true nature is yet to be understood. This luminosity greatly exceeds the Eddington luminosity $L_{\rm Edd}$ of a 10 M $_{\odot}$ black hole (BH) if the emission is isotropic. This has led to the suggestion that the accreting object could be an intermediate mass black hole (IMBH) with mass 50–1000 M_☉ (Colbert & Mushotzky 1999; Makishima et al. 2000). If so, these objects are a link between the established population of stellar mass BHs, and the supermassive BHs in active galactic nuclei. The presence of cool X-ray spectral components and the time-scales of rapid variability in some systems (e.g. NGC 4559 X-7, Cropper et al. 2004) are consistent with the IMBH scenario. However, the existence of IMBHs is still under debate, as some observations appear contradictory. For example, some systems require high accretion disc temperature in model fits to the X-ray data (Ebisawa et al. 2003). It has also been noted that the emission is not likely to be isotropic, but collimated after to a greater or lesser extent (King et al. 2001; Körding, Falcke & Markoff 2002; Fabrika 2004). Alternatively, it has also been argued by Begelman (2002) that an accretion disc dominated by radiation pressure would exhibit strong density inhomogeneities on scales much smaller than the disc

It seems increasingly likely that the ULX population is heterogeneous, with evidence to support beaming with stellar mass BHs in some cases and IMBHs in others (Fabbiano 2004). The quasiperiodic oscillation (QPO) reported by Strohmayer & Mushotzky (2003) is incompatible with the beaming hypothesis, for example, as is the association of some ULXs with diffuse $H\alpha$ nebulae, suggesting isotropic illumination of the interstellar medium by the ULX (Pakull & Mirioni 2002; Miller et al. 2003). In this paper, we assume an IMBH interpretation for ULXs. Furthermore, we seek to describe the very brightest objects in the ULX population - specifically those that have luminosities of 10^{40} erg s $^{-1}$ or greater (e.g. in M82, Kaaret et al. 2001; Matsumoto et al. 2001). We find that wind accretion from a companion star is insufficient to supply the accretion rate required for this luminosity. We therefore assume the BH accretes via Roche lobe overflow from a necessarily massive or giant companion.

The IMBH interpretation depends on the X-ray emission from the disc in the immediate environment of the ULX, which is model dependent. Moreover, the physics at these high accretion rates near the event horizon is far from understood. We therefore seek an alternative channel to X-rays by which the nature of the ULX can be explored, using optical/infrared (optical/IR) properties. We argue that these properties will be strongly influenced by the proximity of such an intense X-ray radiation field, and this can be used as a diagnostic tool. If the ULX is in a binary system, the X-ray emission will modify the optical/IR characteristics of the companion star and

²Harvard–Smithsonian Center for Astrophysics, 60 Garden Street, Cambridge, MA 02138, USA

scale height, so that an inhomogeneous accretion disc could permit escaping flux to exceed $L_{\rm Edd}$ by a factor of up to \sim 10–100.

^{*}E-mail: cmc@mssl.ucl.ac.uk

accretion disc. In particular, this will induce intensity and colour shifts compared to normal stars, and these will vary at orbital periods. These both identify the true optical counterpart and also provide relatively direct indications of the masses of the components.

X-ray irradiation can drive evolution in X-ray binaries (XRBs) (Podsiadlowski 1991; Ruderman, Shamam & Tavani 1989), and cause significant colour and magnitude changes of the optical counterpart. This has been observed in the sub-Eddington regime. One example is the Her X-1 system, an X-ray binary consisting of a neutron star accreting matter from a non-degenerate stellar companion. The X-ray luminosity is a third of the Eddington luminosity (Howarth & Wilson 1983), and the binary period is 1.7 d. The neutron star accretes matter via Roche lobe overflow through an accretion disc (Vrtilek et al. 2001), and so is a good analogy to the ULX systems described in this paper. The star has been observed to change spectral type from A to B over the binary period. Bahcall & Bahcall (1972) observed a B-band magnitude amplitude of 1.5 mag and interpreted this variation as a result of X-ray heating of a late A-type star. Other authors interpret the variation in terms of heating of the star and a tilted, precessing accretion disc (Gerend & Boynton 1976; Howarth & Wilson 1983).

We consider a binary model for ULXs to investigate the radiation effects. We calculate the optical/IR observables from the companion star and accretion disc and discuss the implications of the results. We apply the results to the NGC 4559 candidates to either eliminate them as possibilities or constrain the parameters of any binary system of which they may be a part. We also predict the IR properties for future observations.

We describe our model in Section 2, and examine the results of this model in Section 3. In Section 4, we compare the model to the observations of ULX X-7 in NGC 4559.

2 MODEL

The accretion rate required by the brightest ULXs exceeds that which could be supplied by a stellar wind. We therefore assume the matter is transferred on to the compact object through Roche lobe overflow. We will use this assumption to constrain the geometry of the system. We assume that the system is in a quasi-steady state, and the irradiated surfaces are in thermal, radiative and hydrostatic equilibrium. This requires that the irradiated layers necessarily re-emit all of the radiation falling on them.

2.1 The radiative transfer formulation

We consider the effects of radiative transport and radiative equilibrium in the irradiated surface under X-ray illumination. We consider a plane-parallel model and adopt the radiative transport formulation of Milne (1926) and Wu et al. (2001) to describe the heated stellar surface and accretion disc. We detail this formulation in Appendix A.

2.1.1 The heated stellar surface

The heating of any point on the stellar surface is described by the equations in Appendix A. We calculated the total heating by dividing the surface of the star into discrete cells and calculating the magnitude of the effect for each cell. The Roche surface for a given mass ratio was calculated over a grid of cells. Each cell has a flat surface, the size of which is dependent on the distance to neighbouring points. The angles α and θ (required components of the heating equations) can be calculated through appeal to the angle between the

normal vector to the surface at the point in question, and the vector incident on the point originating at the BH (α) or the observer (θ) . The irradiation temperature is calculated at this point, and taken to be the temperature over the entire surface of the cell.

The shape of the Roche lobe is determined solely by the mass ratio q, so the angles and relative positions of the points are independent of the scale of the system. The system can therefore be easily scaled appropriately to calculate the heating, according to the binary separation a. This in turn is directly inferred from the binary period when the mass ratio is known. If the system is semi detached, then the size of the star itself is also determined by the scale of the system.

We calculate the luminosity of the star by summing the emergent radiation in the direction of the observer for each cell. This includes a component as a result of irradiation, as well as the original stellar luminosity, which includes both limb- and gravity-darkening (Von Zeipel 1924) effects.

2.1.2 The heated accretion disc - Dubus et al. prescription

We also include the emission from an irradiated accretion disc as an additional optical source. We have considered two models. The first follows Dubus et al. (1999) to describe this disc. There, the irradiation temperature, $T_{\rm irr}$, varies as

$$T_{\rm irr}^4 = C \frac{\dot{M}c^2}{4\pi\sigma R^2},\tag{1}$$

where \dot{M} is the accretion rate and R is the distance from the accreting source.

For accreting BHs,

$$L_x = \eta \dot{M}c^2,\tag{2}$$

where the efficiency parameter $\eta \sim 0.1$. If we take an X-ray albedo of 0.9 and assume that $\eta = 0.1$, then the value of C in equation (1) would be $\approx 2.57 \times 10^{-3}$, with the geometry of a thin disc (de Jong, van Paradijs & Augusteijn 1996; Dubus et al. 1999). Here and hereafter, we use equation (2) with $\eta = 0.1$ to determine the value of \dot{M} from L_x .

Using the fact that the radiation transfer equations are linear, we can use the principle of superposition to calculate the disc temperature from the combination of the irradiative heating and the viscous heating in the disc in the absence of X-ray irradiation. We calculate the temperature as a function of disc radius, and then sum the flux from a series of blackbody annuli to describe the overall disc flux. We take the inner disc radius to be the last stable circular orbit around the BH we are describing. We take the outer disc radius to be the 'tidal truncation radius', beyond which Keplerian orbits intersect. This is weakly dependent on the mass ratio (Paczyński 1977) but is generally taken to be between 0.6 and 0.7 of the Roche lobe radius. We consider it sufficient in our model to fix the outer disc radius to be 0.6 of the Roche lobe radius.

2.1.3 The heated accretion disc - radiative transfer formulation

The alternative description of the accretion disc directly applies the radiative transfer formulation of Wu et al. (2001) that we have modified for the star (see Appendix A). We consider a thin disc and determine a radial temperature profile in the absence of irradiation using the Shakura & Sunyaev (1973) prescription. We assume the local flare angle is given by $h(r) \propto r^{9/7}$ (Dubus et al. 1999), where h is the disc scale height.

We calculate the luminosity of the disc in a manner identical to that of the star. We divide the disc surface into cells and calculate

Table 1. The set of parameters used in Sections 3 and 4 to describe stars of different spectral type and luminosity class. Values are taken from Allen (1973).

Class	$\log{(M/{ m M}_{\odot})}$	$\log (R/R_{\odot})$	$\log{(L/L_{\odot})}$
O5 V	1.6	1.25	5.7
B0 V	1.25	0.87	4.3
B5 V	0.81	0.58	2.9
F0 I	1.1	1.8	3.9
G0 I	1.0	2.0	3.8
K0 I	1.1	2.3	3.9
M0 I	1.2	2.7	4.5

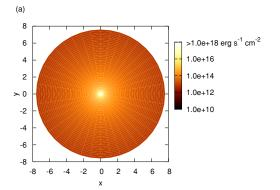
the heating effect on each as determined by the incident flux and the angle of incidence α . We sum the emergent radiation from each cell in the direction of the observer in order to calculate the disc luminosity.

We will refer to both disc models throughout this paper. The prescription of Dubus et al. (1999) will be referred to as the first model, and the radiative transfer formulation will be referred to as the second.

3 MODEL RESULTS

In this section, we examine the dependence of our model on various parameters. Table 1 contains masses, radii and luminosities for some early-type main sequence (MS) stars and some supergiants. We use these stellar parameters in our model. We keep the primary (BH) mass as an input parameter, and we constrain the scale of the Roche lobes by setting the volume radius of the secondary lobe equal to the radius of the star in Table 1, hence fulfilling the condition for Roche lobe overflow.

We take the X-ray luminosity of the BH to be a constant $10^{40}\,\mathrm{erg}\,\mathrm{s}^{-1}$ emitted isotropically. The soft X-rays are easily absorbed at the disc surface, whereas the hard X-rays are less easily absorbed but are scattered. They penetrate the star to greater optical depths until the photons are down-scattered to lower energies. In our model, we parametrize the absorption coefficients for the hard and soft X-rays by means of two parameters $k_{\rm s}$ and $k_{\rm h}$ and denote the hard and soft components of the X-ray flux as $S_{\rm h}$ and $S_{\rm s}$ respectively. We also define a hardness-ratio parameter $\xi = S_{\rm h}/S_{\rm s}$. We choose values of 2.5 and 0.01 for the two parameters $k_{\rm s}$ and $k_{\rm h}$ respectively throughout and allow the band boundary of the hard and soft X-ray bands as parameters to be determined. For an input spectrum consisting of a blackbody and a power-law component,



we find the boundary of the soft and hard band to be 1.5 keV. We set the gravity-darkening parameter β to be 0.25, representing a star with a purely radiative outer envelope.

In Fig. 1, we show the intensity variation over the surface of an O5V star and disc when we take the BH mass to be $10\,\mathrm{M}_\odot$. In Fig. 2 we use the same BH mass with a G0I star. We use the quantity $B(\tau)$ as a measure of intensity (equation A9), setting τ to 2/3, and we show projections of the star and disc in the orbital plane. The stellar maps show both the irradiative and the darkening effects. We use the Dubus et al. prescription of Section 2.1.2 to describe the disc.

We see that the combined surface intensity is significantly higher than would be expected for an unirradiated star. However, there is a noticeable difference between the two figures. The stellar intensity of the G0I star increases in the direction of the L1 point, reaching a peak there. On the other hand, in the O5V figure the darkening effects dominate at the L1 point, so that the intensity at that point is less than the surrounding surface. Here we are using a low hardness ratio of $\xi=0.01$, and so little flux penetrates to an optical depth of $\tau=2/3$. We find that if we increase the hardness ratio, the intensity distribution becomes similar to that of the G0I star. As the BH mass increases, the separation increases, the irradiating flux decreases and the intensity distribution over the surface of both stars tends towards that shown in Fig. 1(b). Note that we have not included here any shadowing of the accretion disc on the stellar surface, which should magnify any darkening at the L1 point.

In Fig. 3(a), we illustrate the change in effective luminosity of an O5V star. We show the V-band absolute magnitude against the BH mass for an unirradiated star and three different sets of irradiated star calculations. As well as our model described above, we show the results from an extension to our model where we have included the effect of a disc which is completely opaque to the radiation incident on it and is hence shadowed on the stellar surface. We also show the effects of in addition taking into account the irradiation pressure on the star – we will discuss this in Section 3.1. The disc height at the outer disc radius $R_{\rm out}$ is taken to be $0.2R_{\rm out}$ (de Jong et al. 1996). This shielding effect results in a reduced stellar magnitude. In this figure, we have set the phase angle to be zero (so the star is in superior conjunction) and set the inclination of the system such that $\cos i = 0.5$.

Fig. 3(a) shows that the heating effect on the star decreases with increasing BH mass, which may be counterintuitive. This relationship is a consequence of constraining the volume radius of the secondary Roche lobe to the radius of the undistorted star. As the mass ratio decreases, the Roche lobe geometry requires the binary separation \boldsymbol{a} to increase. The result is a decrease in the amount of flux incident on the stellar surface.

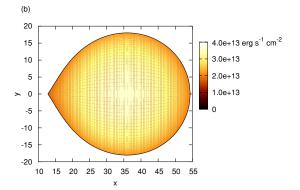


Figure 1. The variation in intensity $B(\tau)$ with $\tau = 2/3$ for (b) an irradiated O5V star and (a) a disc using the Dubus et al. (1999) prescription with $\xi = 0.01$ and a BH mass of 10 M_{\odot} . We plot projections in the orbital plane with the labelled distances in units of R_{\odot} .

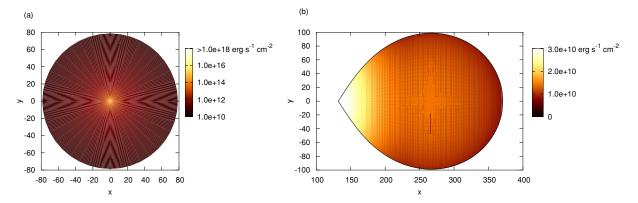


Figure 2. The variation in intensity $B(\tau)$ with $\tau = 2/3$ for (b) an irradiated G0I star and (a) a disc using the Dubus et al. (1999) prescription with $\xi = 0.01$ and a BH mass of 10 M_{\odot} . We plot projections in the orbital plane with the labelled distances in units of R_{\odot} .

Fig. 3(b) is a sample light curve for the O5V star. Here we use a BH mass of $100\,\mathrm{M}_\odot$ and an inclination such that $\cos i = 0.5$. This figure shows both the ellipsoidal variation of an unirradiated star, as well as the combination of both ellipsoidal and irradiative effects. We include a third line showing the magnitude when the irradiated accretion disc is included. We will discuss the effect of the disc on the light curve in Section 3.2.

3.1 Irradiation pressure effects

We now consider the effect of the X-ray irradiation on the geometrical shape of the secondary. We apply the prescription of Phillips & Podsiadlowski (2002), which involves a modification of the Roche potential in which the radiation pressure force is parametrized using the ratio of the radiation to the gravitational force. Equation (6) of Phillips & Podsiadlowski (2002) shows how we can combine the gravitational and radiation pressure forces from the BH as a 'reduced' gravitational force equal to $(1-\delta)F_{\rm grav}$, where $F_{\rm grav}$ is the gravitational force. δ is the product of a parameter dependent on the X-ray luminosity and binary mass ratio (calculated using equation 25 of Phillips & Podsiadlowski 2002) and the cosine of the angle between the surface normal and the direction of the flux vector.

After calculating the position of each cell on the Roche surface in our usual way, we calculate a δ value for each cell, replace the gravitational force in the Roche potential with the reduced gravitational force and recalculate the position of each cell. This needs to be repeated for a number of iterations in order to find the solution since the surface normal for each cell changes for each calculation. When the surface has been determined, we calculate the heating at each point in our normal way. We take the accretion disc to be opaque to the radiation, so the inner Lagrangian point is shadowed and therefore the radiation pressure will not cause the star to become detached from this point.

The greater the flux incident on the stellar surface, the greater the pressure effect. We therefore see the most significant distortion when the binary separation is at its lowest, which occurs when we use an MS star and a low BH mass. We illustrate this effect in Fig. 4, in which we use a $150\,\mathrm{M}_{\odot}$ BH and an O5V star. We show the V magnitude dependence on increasing BH mass in Fig. 3(a).

Note that we plot values only for BH masses of $100-1000\,\mathrm{M}_\odot$. This is because we observe that for a BH mass of less than $100\,\mathrm{M}_\odot$ the flux incident on the surface is extremely high, and the Phillips & Podsiadlowski (2002) formulation becomes inappropriate to describe the stellar shape, since the formulation does not allow for any surface motion. In reality, the external irradiation will drive

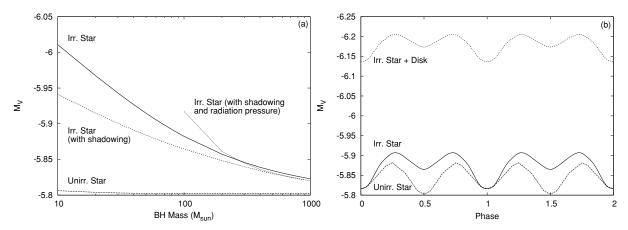


Figure 3. (a) The effect of irradiation on an O5V star as a function of BH mass. We take $\cos i = 0.5$, the X-ray luminosity to be 10^{40} erg s⁻¹ emitted isotropically and the star to be at superior conjunction. The hardness ratio ξ is set to 0.01. We plot lines for an unirradiated star, an irradiated star using our model and an irradiated star when we consider the accretion disc to be shadowed on the stellar surface. We also plot a line for $100 \, \mathrm{M}_{\odot} \leqslant \mathrm{BH} \, \mathrm{mass} \leqslant 1000 \, \mathrm{M}_{\odot}$, in which we include the effect of radiation pressure (Section 3.1). (b) The *V*-band absolute magnitude of the O5V star with binary orbital phase. We set the BH mass to $100 \, \mathrm{M}_{\odot}$, ξ to 0.01 and $\cos i = 0.5$. We show the magnitude variation for both an unirradiated star and a star irradiated by a source of $L_x = 10^{40} \, \mathrm{erg} \, \mathrm{s}^{-1}$ emitted isotropically. We also show the variation when an irradiated accretion disc is included.

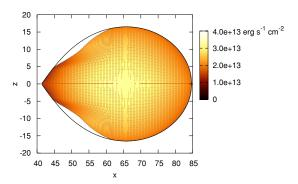


Figure 4. The variation in intensity $B(\tau)$ with $\tau=2/3$ for an irradiated O5V star with a BH mass of 150 ${\rm M}_{\odot}$ and with disc shadowing. We include the formulation of Phillips & Podsiadlowski (2002) in order to show the effect of irradiation pressure on the star. The solid outline shows the stellar shape when we neglect this effect. We plot a projection perpendicular to the orbital plane with the labelled distances in units of ${\rm R}_{\odot}$.

circulatory currents in the stellar surface. A full treatment will require hydrodynamical motions to be considered.

3.2 Inclusion of the accretion disc

We now investigate further the additional flux from the accretion disc. An increased BH mass leads to a larger binary separation and thus to a corresponding increase in the size of the accretion disc, since the outer disc radius is constrained by the Roche lobe size through tidal effects. The net result is that the disc total luminosity increases with BH mass, and hence compensates for the decreasing stellar total luminosity.

We find that the luminosity class of the irradiated star is the most important factor in determining which component dominates. To illustrate this, we show in Fig. 5 the absolute magnitude dependence on BH mass for an O5V and a G0I star, along with the corresponding disc magnitudes. We use the Dubus et al. (1999) disc prescription for Figs 5(a) and (b), and the Wu et al. (2001) disc model for Figs 5(c) and (d). We find the magnitude of this second disc model is strongly dependent on the hardness parameter ξ . A low value of $\xi = 0.01$ produces a disc almost identical to the Dubus et al. disc in terms of magnitude and colour. We use a value of $\xi = 0.1$ in (c) and (d) to illustrate the effect of a harder X-ray spectrum. In Fig. 6, we further illustrate the effect of varying disc hardness on the disc magnitude for different combinations of star and BH.

If we examine the stellar luminosity change as a function of BH mass in Fig. 5 first, we note that while the BH + MS star changes by a few tenths of a magnitude over the BH mass range, the BH + supergiant decreases by two magnitudes over that same range. The supergiant has a much larger radius, and so for a low binary separation the flux incident on the stellar surface will be high. However, when the mass ratio is decreased, this larger radius leads to a correspondingly larger binary separation than we see in the MS systems.

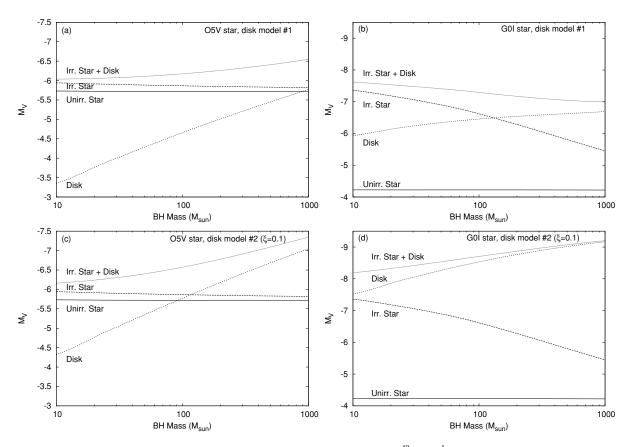


Figure 5. V-band absolute magnitudes for irradiated stars and accretion discs. We set $L_x = 10^{40}$ erg s $^{-1}$, $\cos i = 0.5$ and take the star to be at superior conjunction. We use two different stars in our model – an O5-type MS star (a, c) and a G0-type supergiant (b, d). We plot the visual magnitude of the star and disc against BH mass using the Dubus et al. (1999) disc formulation of Section 2.1.2 (a,b) and the Wu et al. (2001) disc formulation of Section 2.1.3 (c,d). The disc magnitude in this second formulation is dependent on the hardness ratio ξ of the X-ray illuminating flux (see Appendix A). We use $\xi = 0.1$, at which the disc magnitude is greater than for the first prescription.

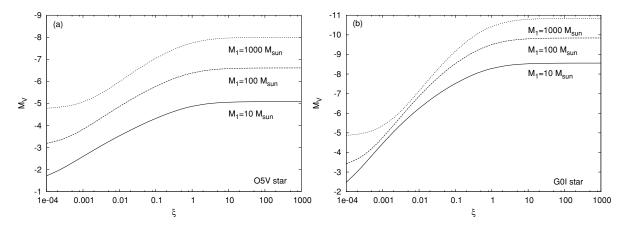


Figure 6. The V-band absolute magnitude of an irradiated accretion disc using the Wu et al. (2001) disc formulation for different values of the hardness ratio ξ . We plot values for BH masses of 10, 100 and 1000 M $_{\odot}$ with an O5-type MS star (a) and a G0-type supergiant (b). We set $L_x = 10^{40}$ erg s $^{-1}$ and $\cos i = 0.5$.

If we now examine the disc intensity dependence on BH mass, we find the reverse is true. If the donor is an MS star, the Dubus et al. disc (a) increases in V magnitude by more than 2.5 mag over the mass range. When we use harder X-ray radiation (c) the result is a more luminous disc, with approximately the same increase in magnitude over the mass range. In contrast, the Dubus et al. disc accompanying the supergiant (b) increases in V magnitude by less than a magnitude over the mass range (the exact increase depends on the method we use to determine R_{out}). The disc irradiated by the harder X-rays (d) increases by about 1.5 mag. These can be explained by the fact that the large supergiant leads to a large Roche lobe for all BH masses. Hence even a low BH mass results in a very bright disc, and since the temperature of the disc decreases with increasing disc radius, the effect of making a large disc larger still has a smaller effect in terms of total disc luminosity. In contrast, when the companion star is on the MS, the smaller size of the system at low BH masses results in a small and faint disc. When the BH mass is increased and the disc grows, the effect on its magnitude is much more significant.

We also show on Fig. 5 the V magnitude dependence on BH mass of the disc and star combined. It is interesting to note that were we actually observing an O5V system, it would be much easier to constrain the BH mass with the disc component included. The same cannot be said for the system with the G0 supergiant. The gradient of the luminosity change with increasing BH mass is still dictated by the decreasing stellar luminosity, but the curve is rendered shallower by the disc component.

We now investigate the effect of the accretion disc on the amplitude of the light curve. We include a line in Fig. 3(b) showing the magnitude when the irradiated accretion disc is included. In our thin-disc approximation, the contribution of the disc will be constant for any phase, so the shape of the light curve will not be affected. The exception to this will be when the inclination is such that the disc is partially or fully eclipsed by the star. The relative amplitude of the light curve will be affected, depending on the luminosity of the disc. In Fig. 3(b), for example, the amplitude decreases from $\sim 0.1 V$ magnitudes to ~ 0.07 . For any given star, the magnitude of the disc will increase with BH mass, and so the light curve relative amplitude will decrease. The light curve of the star alone will decrease in amplitude with increasing BH mass due to the decrease in X-ray flux incident on the star - the addition of the disc will reinforce this. We found that the amplitude of the light curve for a G0I star with $L_x = 10^{40}$ erg s⁻¹, $\cos i = 0.5$ and $\xi = 0.01$ drops from ≈ 1.5 to 0.2 mag as we increase the BH mass from 10 to $1000 \,\mathrm{M}_{\odot}$. An

O5V star under the same set of conditions produces a light curve with an amplitude of ${\simeq}0.17$ mag for a BH mass of $10\,M_{\odot}$. This drops below 0.1 mag as the mass is increased to $100\,M_{\odot}$ as shown in Fig. 3(b), and at a mass of $1000\,M_{\odot}$ the light curve is dominated by the ellipsoidal variation and has an amplitude of ${\simeq}0.05$ mag.

Fig. 6 shows the disc magnitude for a hardness ratio over the range of $\xi=10^{-4}$ to 10^4 using the Wu et al. (2001) formulation. We show the magnitude for a combination of a 10, 100 and $1000\,\mathrm{M}_\odot$ BH with an O5V (a) and a G0I (b) star. The change in disc luminosity over this hardness range is large, demonstrating the importance of this factor.

To summarize this section, we find that the stellar luminosity component is at its greatest for low BH masses and the disc component is at its greatest for high BH masses. If we consider separately an MS star, a supergiant star, a disc in a BH/MS system and a disc in a BH/supergiant system, we find the biggest changes in magnitude over the BH mass range occur for a supergiant star or a BH/MS disc. In general then, while the emission will always consist of a disc and a star component, the stellar component will dominate for an MS star/low mass BH combination, and the disc component will dominate in the case of a supergiant/high mass BH. This assumes the X-ray radiation is soft – when the hardness of the X-rays is increased, the contribution of the disc component will increase for all BH masses, and in the supergiant systems in particular we begin to see domination by the disc component over the entire mass range.

3.3 Irradiation effects at infrared wavelengths

We now use our model to examine the change in the parameters of a ULX system by making predictions at other wavelengths, extending into the infrared.

We have examined the magnitude change for a star and disc for a wavelength of 0.5–4.0 μ m, encompassing the V, R, I, J, H, K and L wavebands. We use the Johnson filter convention, with the Kron/Cousins convention for the R and I bands. We show plots in Fig. 7 for the stars in Table 1, using three different BH masses and the Wu et al. (2001) disc model with $\xi = 0.01$. As noted before, this is essentially interchangeable with the Dubus et al. disc. We use a $10\,\mathrm{M}_{\odot}$ BH in Fig. 7(a), a $100\,\mathrm{M}_{\odot}$ BH in Fig. 7(b) and a $1000\,\mathrm{M}_{\odot}$ BH in Fig. 7(c). We incorporate shadowing of the star by the disc into our stellar irradiation model.

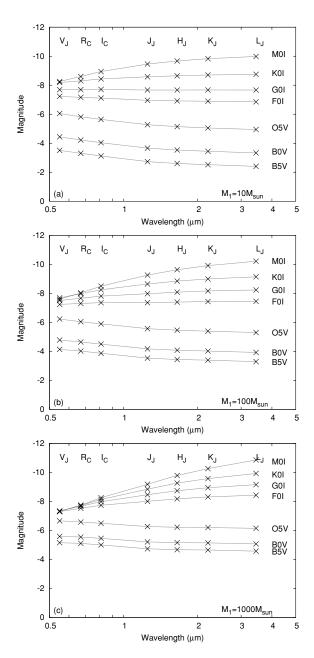


Figure 7. The absolute magnitude of various irradiated stars and discs at wavelengths of 0.5–4.0 μ m. We take $\cos i=0.5$, the X-ray luminosity to be 10^{40} erg s $^{-1}$ and the star to be at superior conjunction. We show the magnitudes (from top to bottom) for BH masses of 10, 100 and $1000\,\mathrm{M}_{\odot}$. We use the Wu et al. (2001) disc prescription with $\xi=0.01$.

First, we see that there is a very large range in magnitude between these different systems. Secondly, we notice that as the mass of the BH increases, it becomes progressively harder to distinguish between different star/disc combinations with a V-band observation alone. Thirdly, we see that there is a much more clear distinction when we extend observations to longer wavelengths. Note that there is a clear separation between the MS stars and the supergiants, which becomes more apparent as BH mass is increased. This suggests that infrared observations will have more diagnostic power in determining the characteristics of the ULX than observations at optical wavelengths.

4 APPLICATION TO ULX X-7 IN NGC 4559

Soria et al. (2005) used HST data to study the optical environment of ULX X-7 in NGC 4559. They found eight possible candidates for the ULX optical counterpart, listing the B, V and I_C standard magnitudes for each in table 2 of that paper. In this section, we apply our model to this system with the aim of further constraining the candidate population.

We use colour–magnitude diagrams to compare our model predictions with the observations of Soria et al. (2005). We again use the parameters of Table 1. This set is sufficient for us to make generalizations about the spectral type and luminosity class of the donor star. We also add to this set the parameters inferred in Soria et al. (2005) for 'Star no.1'; the most likely candidate for the optical counterpart. These are determined from the evolutionary tracks of Lejeune & Schaerer (2001) for a non-irradiated, isolated star with the observed B, V and I colours. The mass is found to be $15-30\,\mathrm{M}_\odot$ (we take the mass to be in the middle of this range), the bolometric luminosity is $\approx 1.4 \pm 0.2 \times 10^5\,\mathrm{L}_\odot$ and the effective temperature is $T_\mathrm{eff} = 16\,000 \pm 5000\,\mathrm{K}$. By additionally using these parameters, we can make predictions for a slightly evolved star, based on a current evolutionary model.

In each colour–magnitude diagram, we plot the colours and magnitudes of seven of the eight candidate stars. No data are available for star No. 7, which fell on a hot *HST/WFPC2* pixel. The error on the colour measurement is taken from the errors on the individual magnitude measurements, with the assumption that these errors are not correlated between bands. We then plot a line for each set of stellar parameters, which we used in our model. The line shows the effect of varying the BH mass. The mass is varied from 10 to $1000 \ M_{\odot}$, and we indicate on each line where the mass is equal to $10, 100 \ \text{and} \ 1000 \ M_{\odot}$.

Fig. 8 compares the stars of Table 1 with the observations for systems for different inclinations, since we have no knowledge of the orientation of the system. We take the inclination to be $\cos i = 0.0$ in Fig. 8(a) and $\cos i = 0.5$ in Fig. 8(b,c). As before we use two disc models – the first of which describes both the prescription of Section 2.1.2 and the model of Section 2.1.3 when $\xi = 0.01$. The second disc model uses the formulation of Section 2.1.3 but with $\xi = 0.1$, giving a brighter disc. We have again taken the phase angle of the binary to be such that the star is at superior conjunction. We have examined other phase angles, but we find that this does not affect the general results described in this section. We also find that the effect of including radiation pressure for BH masses of $100-1000\,\mathrm{M}_{\odot}$ is small. We incorporate shadowing of the star by the disc into our stellar irradiation model.

We first examine Fig. 8(a). This describes the case where $\cos i = 0.0$, so we see no accretion disc component. Examining the lines for the Table 1 stars, we see a clear distinction between the supergiants and the MS stars. The MS stars occupy the left-hand side of the plot only, and show much less change in colour and magnitude over the BH mass range. If we now look at the observed stars, we can see most of the candidate stars seem to fit into one of the two regimes. It is possible that either star 5 or 8 could be an irradiated MS star. Stars 2, 3 and 4 could all be irradiated supergiants (albeit for a very large BH mass). Star 1 could be an irradiated supergiant, or an irradiated, evolved MS star (track 1).

The picture changes significantly when we consider the case where $\cos i = 0.5$. As well as the irradiated star, there is a disc component present. We look first at the fainter disc as described in Fig. 8(b). As in Fig. 5, we see that the inclusion of the disc results in an increase in V magnitude with increasing BH mass. Stars 1, 5 and

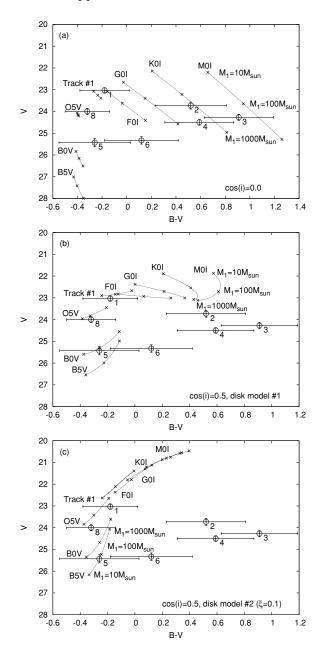


Figure 8. Colour–magnitude diagram comparing observations of candidates for the counterpart of X-7 in NGC 4559, with model predictions for a range of different stars. We use the stars of Table 1, along with a star with parameters derived by applying the evolutionary model of Lejeune & Schaerer (2001) to the observation of star no. 1 (Soria et al. 2005). This has been labelled 'Track #1'. For each star, we plot a line showing the model result for a BH mass of $10-1000\,\mathrm{M}_\odot$. We set the X-ray luminosity to be $10^{40}\,\mathrm{erg}\,\mathrm{s}^{-1}$ and take the star to be at superior conjunction. Figure (a) corresponds to an inclination of $\cos i = 0.0$, so there is no disc component present in the emission. In (b) and (c), we set $\cos i = 0.5$, using the Dubus et al. (1999) disc formulation in the former and the Wu et al. (2001) formulation with $\xi = 0.1$ in the latter.

8 can still be described by our models. However, the addition of the disc flux has a large effect on the magnitude of the supergiant and high mass BH systems. The large luminosity decrease with increasing BH mass is curtailed, and the observations of stars 2, 3 and 4 are too faint for supergiants to be candidates. We additionally examined the case where $\cos i = 1.0$, and found the difference between this

and the $\cos i = 0.5$ case to be minor. Again, stars 1, 5 and 8 fit with predictions of a star and disc. Stars 2, 3 and 4 are too faint to fit with the predictions of the model.

We now consider the brighter disc caused by increasing ξ by an order of magnitude, as described in Fig. 8(c). This disc completely dominates the optical emission – the only role the star plays is to constrain the disc brightness by determining the Roche lobe geometry. We draw the same conclusions from these plots as we did from Fig. 8(b) – Stars 1, 5 and 8 fit within the predictions of these star and disc combinations. Stars 2, 3 and 4 do not.

We find therefore that the observed colours of stars 2, 3 and 4 are marginally consistent with irradiated red supergiants when we assume a large BH mass and set $\cos i = 0.0$. In this case there will be temporal variations that will act as the candidate signature. When we move to lower inclinations, the increased flux from the accretion disc in our models indicates that the optical counterpart cannot be a red star (redder than $B - V \sim 0.6$), and so we suggest that star 1, 5 or 8 is more likely to be the counterpart. In this case, the optical observations are unable to discriminate between different BH masses. We note that Soria et al. (2005) suggested without taking the effects of a disc or irradiated companion into account that star 1 is the most likely candidate for the optical counterpart of X-7 in NGC 4559. In addition, taking the results of Section 3.3 into account, we note that the irradiated system could be very bright in the IR. Observations at these wavelengths could be useful in determining the counterpart.

5 CONCLUSIONS

We have constructed a model describing the heating effect of a ULX on a Roche lobe filling companion star. We plan to apply this model to the problem of positively identifying ULX optical counterparts, and then use observations of that counterpart to constrain the BH mass and the nature of the companion.

Our model uses a radiative transfer formulation to account for the X-ray nature of the incident radiation and the distribution of the reradiated emission. We incorporate the distorted Roche lobe filling geometry of the star and account for the limb- and gravity-darkening effects. We also include the additional luminosity from an irradiated accretion disc for two different disc models.

We have illustrated how our model can be applied in a number of different ways. First, we assume that the donor star is filling its Roche lobe, as suggested by the high X-ray luminosity. We have then shown that for a given spectral type, the effects of irradiation decrease as the mass of the BH in the system (and hence binary separation) is increased. Measurement of the amplitude and period of the light curve of a counterpart will allow us to determine many of the free parameters of the system – we have shown how our model incorporates both the ellipsoidal and the irradiative effects and that we can separate out these components. We have discussed how the accretion disc can be the dominant component in some systems and have shown that measurement of the periodicity of the binary can distinguish between these regimes. We have shown how the importance of the disc is linked with the luminosity class of the companion star, and predict that observations at infrared wavelengths make it easier to distinguish between different systems without the need for temporal observations.

Finally, we have applied our model to a set of observations of potential candidates for the counterpart of ULX X-7 in NGC 4559. While the available data are not sufficient to draw any firm conclusions, we see that if the observations contain any appreciable accretion disc component then only three of the possible candidates

fit our model. These candidates imply the donor star is an early-type MS star. Supergiant companions are only possible for a high inclination and a BH mass of $\sim 1000\, M_{\odot}$.

ACKNOWLEDGMENTS

We would like to thank the referee (G. Dubus) for his comments, which led to a number of important improvements to this paper. We would also like to thank Richard Mushotzky for interesting discussions.

REFERENCES

Allen C. W., 1973, Astrophysical Quantities. Athlone Press, London

Bahcall J. N., Bahcall N. A., 1972, ApJ, 178, L1

Begelman M. C., 2002, ApJ, 568, L97

Colbert E. J. M., Mushotzky R. F., 1999, ApJ, 519, 89

Cropper M., Soria R., Mushotzky R. F., Wu K., Markwardt C. B., Pakull M., 2004, MNRAS, 349, 39

de Jong J. A., van Paradijs J., Augusteijn T., 1996, A&A, 314, 484

Dubus G., Lasota J.-P., Hameury J.-M., Charles P., 1999, MNRAS, 303, 139

Ebisawa K., Życki P., Kubota A., Mizuno T., Watari K., 2003, ApJ, 597, 780

Fabbiano G., 2004, Rev. Mex. Astron. Astrofis. Ser. Conf., 20, 46

Fabbiano G., White N. E., 2003, in Lewin W., van der Klis M., eds, Compact Stellar X-ray Sources. Cambridge Univ. Press, Cambridge (astro-ph/0307077)

Fabrika S. N., 2004, Astrophys. Space Phys. Rev., 12, 1

Gerend D., Boynton P. E., 1976, ApJ, 209, 562

Howarth I. D., Wilson B., 1983, MNRAS, 202, 347

Kaaret P., Prestwich A. H., Zezas A., Murray S. S., Kim D.-W., Kilgard R. E., Schlegel E. M., Ward M. J., 2001, MNRAS, 321, L29

King A. R., Davies M. B., Ward M. J., Fabbiano G., Elvis M., 2001, ApJ, 552. L109

Körding E., Falcke H., Markoff S., 2002, A&A, 382, L13

Lejeune T., Schaerer D., 2001, A&A, 366, 538

Makishima K. et al., 2000, ApJ, 535, 632

Matsumoto H., Tsuru T. G., Koyama K., Awaki H., Canizares C. R., Kawai N., Matsushita S., Kawabe R., 2001, ApJ, 547, L25

Miller J. M., Fabbiano G., Miller M. C., Fabian A. C., 2003, ApJ, 585, L37 Milne E. A., 1926, MNRAS, 87, 43

Paczyński B., 1977, ApJ, 216, 826

Pakull M. W., Mirioni L., 2002, in Jansen F. et al., eds, ESA SP-488, Proc. ESA Symp., New Visions of the X-ray Universe in the XMM–Newton and Chandra Era, astro-ph/0202488

Phillips S. N., Podsiadlowski P., 2002, MNRAS, 337, 431

Podsiadlowski P., 1991, Nat, 350, 136

Ruderman M., Shamam J., Tavani M., 1989, ApJ, 336, 507

Shakura N. I., Sunyaev R. A., 1973, A&A, 24, 337

Soria R., Cropper M., Pakull M., Mushotzky R., Wu K., 2005, MNRAS, 356, 12

Strohmayer T. E., Mushotzky R. F., 2003, ApJ, 586, L61

Swartz D. A., Ghosh K. K., Tennant A. F., Wu K., 2004, ApJS, 154, 519 von Zeipel H., 1924, MNRAS, 84, 702

Vrtilek S. D., Quantrell H., Boroson B., Still M., Fiedler H., O'Brien K., McCray R., 2001, ApJ, 549, 522

Wu K., Soria R., Hunstead R. W., Johnston H. M., 2001, MNRAS, 320, 177

APPENDIX A: THE RADIATIVE TRANSFER FORMULATION

We consider the effects of radiative transport in the irradiated surface under X-ray illumination. We consider a plane-parallel model and adopt the radiative transport formulation of Milne (1926) and Wu et al. (2001). Milne's original formulation was for incident radiation at optical wavelengths and cooling via emission of optical

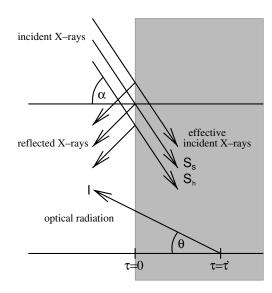


Figure A1. The geometry of the plane-parallel model (Wu et al. 2001).

radiation. This was modified by Wu et al. (2001) to account for incident radiation at X-ray wavelengths. The modification is important because soft X-rays will be absorbed close to the surface of the star by neutral and weakly ionized matter via bound–free transitions. Hard X-rays will only be attenuated at great depths when the matter density is significantly higher. The soft and hard X-ray components will subsequently have higher or larger opacities than for the optical radiation. The formulation is linear and therefore the principle of superposition is applicable. This allows us to derive the total emission using the irradiated and non-irradiated components.

We take the incident radiation to be parallel beams of soft and hard X-rays, with effective fluxes πS_s and πS_h per unit area normal to the beams, and making an angle α with the normal to the stellar surface. The absorption coefficients of the soft and hard X-rays are $k_s \kappa$ and $k_h \kappa$, respectively, where κ is the absorption coefficient of the optical radiation ($k_s > 1$ and $k_h < 1$ defines our soft/hard X-ray convention in this study, following Wu et al. 2001).

The total blackbody radiation flux is a combination of a component $B_x(\tau)$ as a result of irradiative heating by the incident X-rays and the component of the radiation from the star in the absence of irradiative heating $B_s(\tau)$, where τ is the optical depth. The irradiative heating component $B_x(\tau)$ was solved in the limit of a semi-infinite plane by the method of successive approximations and was found to be

$$B_{x}(\tau) = a - b_{s} \exp(-k_{s}\tau \sec \alpha) - b_{h} \exp(-k_{h}\tau \sec \alpha)$$
 (A1)

in the second approximation (Wu et al. 2001), where a, b_s and b_h are constants to be determined by the boundary conditions. For a semi-infinite slab opaque at optical wavelengths, the emergent optical/IR

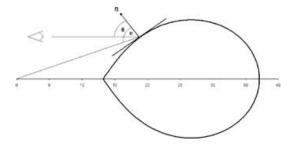


Figure A2. The geometry of the binary system.

radiation in the direction θ is the Laplace transform of $B_x(\tau)$

$$I(0, \mu) = \lim_{\tau_{\text{tot}} \to \infty} \left[\int_0^{\tau_{\text{tot}}} d\tau B_{\mathbf{x}}(\tau) \exp(-\tau/\cos\theta) \right]$$

$$= a - b_{\mathbf{s}} \mathcal{A}_{\mathbf{s}} [\mathcal{A}_{\mathbf{s}} + \mu]^{-1} - b_{\mathbf{h}} \mathcal{A}_{\mathbf{h}} [\mathcal{A}_{\mathbf{h}} + \mu]^{-1},$$
(A2)

where A_s and A_h are $\cos \alpha/k_s$ and $\cos \alpha/k_h$, respectively, and $\mu = \cos \theta$.

Here a, b_s and b_h are obtained by solving the radiative equilibrium and radiative transfer equations for the conditions $b_s \to 0$ when $S_s \to 0$ and $b_h \to 0$ when $S_h \to 0$:

$$a = \frac{1}{2} [k_s S_s \mathcal{A}_s f_s(\alpha) + k_h S_h \mathcal{A}_h f_h(\alpha)]$$
(A3)

$$b_{\rm s} = \frac{1}{2}k_{\rm s}S_{\rm s} \left[A_{\rm s} - \frac{1}{2} \right] f_{\rm s}(\alpha) \tag{A4}$$

$$b_{\rm h} = \frac{1}{2} k_{\rm h} S_{\rm h} \left[\mathcal{A}_{\rm h} - \frac{1}{2} \right] f_{\rm h}(\alpha), \tag{A5}$$

where the functions $f_{\rm s}\left(\alpha\right)$ and $f_{\rm h}(\alpha)$ are given by

$$f_{s}(\alpha) = \left[1 - \mathcal{A}_{s} + \mathcal{A}_{s}\left(\mathcal{A}_{s} - \frac{1}{2}\right)\ln(1 + k_{s}\sec\alpha)\right]^{-1} \tag{A6}$$

$$f_{\rm h}(\alpha) = \left[1 - \mathcal{A}_{\rm h} + \mathcal{A}_{\rm h} \left(\mathcal{A}_{\rm h} - \frac{1}{2}\right) \ln(1 + k_{\rm h} \sec \alpha)\right]^{-1}.\tag{A7}$$

The hardness of the X-ray source is defined in terms of a hardness parameter $\xi = S_h/S_s$, with the total X-ray flux $S_x = S_s + S_h$. By expressing $B_x(\tau)$ in terms of this parameter we obtain

$$B_{x}(\tau) = \frac{1}{2} S_{x} \left\{ k_{s} f_{s}(\alpha) \left(\frac{\xi}{1+\xi} \right) \left[\mathcal{A}_{s} - \left(\mathcal{A}_{s} - \frac{1}{2} \right) e^{\tau/\mathcal{A}_{s}} \right] + k_{h} f_{h}(\alpha) \left(\frac{1}{1+\xi} \right) \left[\mathcal{A}_{h} - \left(\mathcal{A}_{h} - \frac{1}{2} \right) e^{\tau/\mathcal{A}_{h}} \right] \right\}.$$
 (A8)

As the radiative transfer equations are linear, the local temperature stratification is given by

$$T(\tau) = \left\{ \frac{\pi}{\sigma} [B_{\rm x}(\tau) + B_{\rm s}(\tau)] \right\}^{1/4} \equiv \left(\frac{\pi}{\sigma} B(\tau) \right)^{1/4}. \tag{A9}$$

The surface temperature of a star is effectively the temperature at an optical depth of $\tau = 2/3$. Hence, we find when it is viewed at a given inclination angle α , the effective temperature of the surface under irradiation is

$$T_{\rm eff} = \left\{ \frac{\pi}{\sigma} B_{\rm x}(2/3) + T_{\rm unirr}^4 \right\}^{1/4},$$
 (A10)

where T_{unirr} is the effective temperature in the absence of any irradiation.

This paper has been typeset from a TEX/LATEX file prepared by the author.